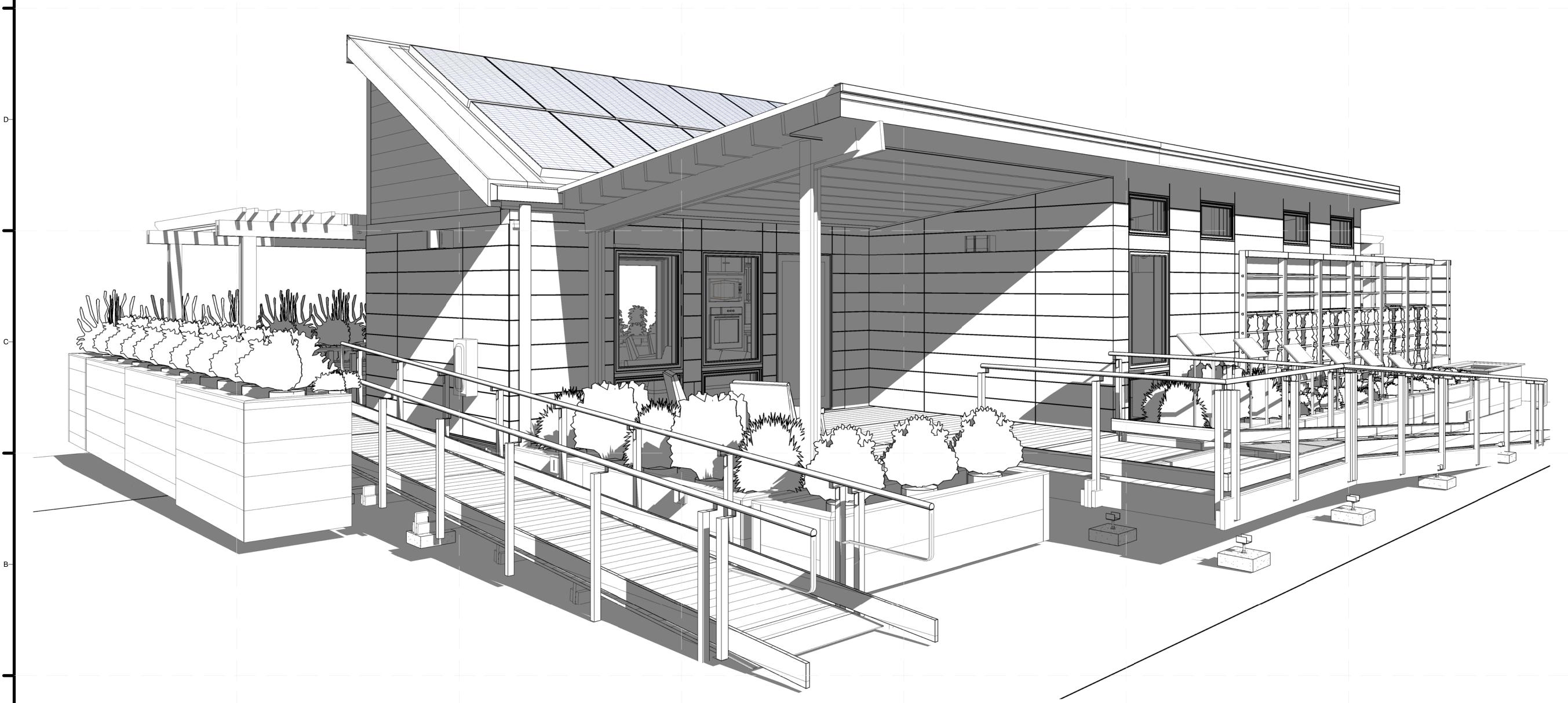
# THE PHOENIX HOUSE

# TEAM KENTUCKIANA

AS-BUILT DOCUMENTS | AUGUST 22,2013



















TEAM NAME:	TEAM KENTUCKIANA
ADDRESS:	UNIVERSITY OF LOUISVILLE 2301 SOUTH 3RD STREET LOUISVILLE, KY 40292
CONTACT:	SD2013@TEAMKENTUCKIANA.ORG SD2013.TEAMKENTUCKIANA.ORG



02	11/20/2012	DD RESUBMISSION		
03	02/14/2013	CONSTRUCTION DOCUMENT		
04	04/05/2013	CD RESUBMISSION		
05	08/22/2013	AS-BUILT DRAWINGS		
MARK	DATE	DESCRIPTION		
LOT NUM	BER:	113		
DRAWN E	BY:	JAMIE OWENS		
CHECKE	D BY:	JAMIE OWENS		
COPYRIGHT: NONE: PROJECT IS PUBLIC DOMAIN				
SHEET TI	TLE			
	CC	)VER		
		VVEK		

1	2	3	4	5	6 7	
				SHEET LIST SHT	SHEET LIST SHT	$M_{\Lambda}$
				NO SHEET NAME	NO SHEET NAME	
				G-000 COVER G-001 TABLE OF CONTENTS G-002 GENERAL SYMBOLS AND NOTES	A-561 ROOF DETAILS A-601 SCHEDULES	
				G-002 GENERAL SYMBOLS AND NOTES  G-011 DESIGN INTENT AND TARGET MARKET DESCRIPTION  G-101 FINISHED SQUARE FOOTAGE COMPLIANCE PLAN	F-102 FIRE SUPPRESSION F-501 FIRE SUPPRESSION DETAILS	
				G-102 EGRESS PLAN G-103 ADA TOUR ROUTE COMPLIANCE PLAN	F-601 FIRE PROTECTION ISOMETRIC F-602 PIPING ISOMETRIC	
				G-201 SOLAR ENVELOPE COMPLIANCE ELEVATIONS G-202 SOLAR ENVELOPE COMPLIANCE ELEVATIONS	P-101 PLUMBING SITE PLAN	
				G-601 SHADING DIAGRAMS G-901 GENERAL PROJECT RENDERINGS	P-102 DOMESTIC SUPPLY P-103 WASTE REMOVAL, GREY WATER, & VENTING	
				G-902 GENERAL PROJECT RENDERINGS	P-601 SCHEDULES P-901 COMPLETE PLUMBING ISOMETRIC	THE PHOENIX HOUSE
				L-101 LANDSCAPE PLANTING PLAN L-103 SITE LIGHTING PLAN	P-902 SUPPLY ISOMETRIC P-903 WASTE , GREY WATER, & VENTING ISOMETRIC	
				L-104 PLANTER BOX PLAN L-105 DECK PLAN	M-101 HVAC EQUIPMENT AND DISTRIBUTION PLAN	
				L-301 SITE SECTIONS L-501 SITE DETAILS	M-102 HVAC EQUIPMENT AND DISTRIBUTION PLAN M-401 MECHANICAL ROOM HVAC PLAN AND ELEVATIONS	
				L-502 RAMP DETAILS L-503 RAMP DETAILS	M-402 HVAC DUCT ROUTING M-601 HVAC SCHEDULES	TEAM NAME: TEAM KENTUCKIA
				L-504 RAMP DETAILS L-505 TRELLIS L-506 TRELLIS	M-901 COMPLETE HVAC ISOMETRIC	ADDRESS: UNIVERSITY OF LOUISVIL 2301 SOUTH 3RD STRE
				L-507 GREEN WALL	E-001 ELECTRICAL SYMBOLS AND NOTES E-002 MAIN FEEDER AND PV SYSTEMS CALCULATIONS	LOUISVILLE, KY 402 CONTACT: SD2013@TEAMKENTUCKIANA.OF
				L-509 RAMP DETAILS	E-101 ELECTRICAL RECEPTACLE PLAN - INTERIOR  E-102 ELECTRICAL RECEPTACLE PLAN - EXTERIOR  E-103 LIGHTING BLAN INTERIOR	SD2013.TEAMKENTUCKIANA.OF
				S-001 STRUCTURAL NOTES AND SYMBOLS S-101 FOUNDATION PLAN S-102 FIRST FLOOR FRAMING PLAN	E-103 LIGHTING PLAN - INTERIOR E-104 LIGHTING PLAN - EXTERIOR E-105 HARDWIRED EQUIPMENT PLAN	
				S-102 FIRST FLOOR FRAMING PLAN S-103 ROOF FRAMING PLAN S-104 DECK FRAMING PLAN	E-105 HARDWIRED EQUIPMENT PLAN  E-106 SOLAR ARRAY PLAN  E-201 SOLAR PANEL EQUIPMENT ELEVATION	CONSULTANTS
				S-104 DECK FRAMING PLAN S-105 LOFT FRAMING S-201 FRAMING ELEVATIONS	E-201 SOLAR PANEL EQUIPMENT ELEVATION  E-601-1 SINGLE-LINE DIAGRAM - ELECTRICAL DISTRIBUTION  E-601-2 SINGLE-LINE DIAGRAM - ORGANIZER INTERFACE	
				S-201 FRAMING ELEVATIONS S-301 FRAMING SECTIONS S-501 PLAN DETAILS	E-601-2 SINGLE-LINE DIAGRAM - ORGANIZER INTERFACE  E-602-1 SINGLE - LINE DIAGRAM - PV ARRAY  E-602-2 SINGLE-LINE DIAGRAM - PV EQUIPMENT	
				S-602 COLUMNN AND BEAM SCHEDULES	E-602-2 SINGLE-LINE DIAGRAM - FV EQUIPMENT  E-607 MAIN PANEL CIRCUIT BREAKER SCHEDULE  E-608 LIGHTING SCHEDULE	
				A-001 ARCHITECTURAL SYMBOLS AND NOTES A-101 SITE PLAN	E-609 NETWORK EQUIPMENT AND APPLIANCE SCHEDULES E-610 SOLAR POWER EQUIPMENTN SCHEDULE	
				A-102 FIRST FLOOR PLAN A-103 LOFT PLAN	T-101 TELECOMMUNICATION PLAN	
				A-104 ROOF PLAN A-111 FIRST FLOOR REFLECTED CEILING PLANS	Z-100 CEMENT BOARD PANEL LAYOUT	
				A-121 FURNITURE PLAN A-201 SITE ELEVATIONS	Z-101 CEMENT BOARD PANEL LAYOUT Z-201 PLANTER BOX SHOP PLAN	
				A-202 SITE ELEVATIONS A-211 EXTERIOR BUILDING ELEVATIONS	Z-202 TYPICAL CORNER ASSEMBLY FRAMING Z-211 "A" PLANTERS FRAMING SHOPS I	
				A-212 EXTERIOR BUILDING ELEVATIONS  A-214 MODULE 1 INTERIOR ELEVATIONS	Z-212 "A" PLANTERS FRAMING SHOPS II Z-213 "A" PLANTERS FRAMING SHOPS III	
				A-215 MODULE 2 INTERIOR ELEVATIONS A-311 BUILDING SECTIONS A-321 WALL SECTIONS	Z-214 "B" PLANTER BOX FRAMING SHOPS  Z-215 "B" PLANTERS FRAMING SHOPS II  Z-240 "C" PLANTER BOX FRAMING SHOPS I	
				A-321 WALL SECTIONS  A-322 WALL SECTIONS  A-401 ENLARGED KITCHEN PLAN	Z-218 "C" PLANTER BOX FRAMING SHOPS I Z-219 "C" PLANTER BOX FRAMING SHOPS II Z-221 PLANTER BOX ELEVATIONS I	U.S. DEPARTMENT OF ENERGY
				A-401 ENLARGED KITCHEN FLAN  A-402 ENLARGED BATHROOM PLAN  A-403 KITCHEN DETAILS	Z-221 PLANTER BOX ELEVATIONS I  Z-222 PLANTER BOX ELEVATIONS II  Z-401 DECKING SHOP DRAWINGS	SOLAR DECATHLON 2013
				A-404 KITCHEN DETAILS  A-501 PLAN DETAILS	Z-402 DECKING SHOP DRAWINGS Z-403 DECKING SHOP DRAWINGS	WWW.SOLARDECATHLON.GOV
				A-511 SECTION DETAILS  A-522 ELEVATION DETAILS	Z-501 BENCH SHOP DRAWINGS  Z-601 NORTH TRELLIS SHOP DRAWINGS	U.S. DEPARTMENT OF ENERGY
				A-531 WINDOW DETAILS A-532 WINDOW DETAILS A-541 DOOR DETAILS	Z-701 SOUTH TRELLIS SHOP DRAWINGS	SOLAR DECATHLON
				A-541 DOOR DETAILS	O-101 ARRIVAL SEQUENCE PLANS	01 10/11/2012 DESIGN DEVELOPMENT
						02         11/20/2012         DD RESUBMISSION           03         02/14/2013         CONSTRUCTION DOCUME           04         04/05/2013         CD RESUBMISSION
						04         04/05/2013         CD RESUBMISSION           05         08/22/2013         AS-BUILT DRAWINGS
						-в
						MARK DATE DESCRIPTION
						LOT NUMBER: 113
						DRAWN BY: JAMIE OWENS
						CHECKED BY: JAMIE OWENS  COPYRIGHT: NONE: PROJECT IS
						PUBLIC DOMAIN
						SHEET TITLE
						TABLE OF CONTENTS
						-A
						G-001
						11 1711



#### HOUSE DESCRIPTION

THE PHOENIX HOUSE IS A PERMANENT HOUSING SOLUTION PROTOTYPE FOR DISASTER RELIEF THAT INSPIRES A CONSCIOUS LIFESTYLE TO SAVE ENERGY AND MONEY. IT FUNCTIONS AS A SELF-SUSTAINING HOUSE: CAPABLE OF PRODUCING ALL OF ITS ENERGY FROM PHOTOVOLTAIC PANELS, AND RECYCLING MUCH OF ITS OWN WATER. IT CAN BE ASSEMBLED RAPIDLY USING TWO PREFABRICATED MODULES: ONE MAIN LIVING CORE, AND A SECONDARY BEDROOM MODULE. IT IS CONSTRUCTED USING DURABLE, LOW-MAINTENANCE, AND RECLAIMED MATERIALS. THE OPEN FLOOR PLAN AND VAULTED CEILING VISUALLY MAXIMIZE SPACE. THE PHOENIX HOUSE SUPPORTS GREEN LIVING BY REBUILDING MORE EFFICIENTLY AND BECOMING LESS RELIANT ON NON-RENEWABLE ENERGY SOURCES.

#### DESIGN PHILOSOPHY + HOUSE DESIGN

THE PHOENIX HOUSE IS AN EXPLORATION OF PROTOTYPING AS WE SEARCH FOR A PERMANENT SOLUTION FOR DISASTER RELIEF HOUSING. IT IS DESIGNED TO BE DEPLOYED AND RAPIDLY ASSEMBLED TO HELP RECONSTRUCTION AFTER A NATURAL DISASTER. THE PHOENIX HOUSE EXEMPLIFIES DURABILITY AND EFFICIENCY, WHILE COMBINING TRADITIONAL AND CONTEMPORARY AESTHETICS BOTH ON THE EXTERIOR AND INTERIOR. THE HOUSE IS SUPPORTED ON A STEEL CHASSIS. WITH STRUCTURAL INSULATED PANELS (SIPS) AS THE WALLS AND ROOF SYSTEMS. THESE SYSTEMS WERE IMPLEMENTED FOR INCREASED EFFICIENCY, EASE OF CONSTRUCTION, AND IMPROVED RESISTANCE CAPABILITIES. MATERIALS WERE CHOSEN MAINLY FOR THEIR DURABILITY, BECAUSE THEY ARE RECLAIMED, OR HAVE RECYCLED CONTENT. EXTERIOR CLADDING CONSISTS OF A FIBER CEMENT PANEL RAINSCREEN AND A RECLAIMED WOOD LAP SIDING. DURABILITY IS ALSO FOUND ON THE INTERIOR, SPECIFICALLY IN THE BATHROOM; THE SAFEST ROOM IN THE HOUSE. A STEEL DOOR, SMALL LAMINATED GLASS WINDOW, AND DURABLE MATERIALS ASSIST ITS RIGIDITY. THIS SPEAKS TO THE DISASTER RELIEF CLIENT BY NOT ONLY PROVIDING MORE DURABILITY, BUT ALSO COMFORT FOR RESIDENTS AFFECTED BY THE DISASTER. IN TERMS OF AESTHETICS, CONTEMPORARY, SIMPLE LINES ARE INCORPORATED THROUGHOUT THE DESIGN. ON THE INTERIOR, THESE SIMPLE LINES ARE EMPHASIZED WITH THE WOOD TRUSSES, FURNITURE, AND LIGHT FIXTURES THAT WERE SELECTED. THE WOOD FLOORING, COUNTERTOPS, AND EXTERIOR PANELING ARE ALL RECLAIMED PRODUCTS THAT COINCIDE WITH THE TEAM'S EFFORTS TO DESIGN A HOME THAT ENCOURAGES AN ENVIRONMENTALLY CONSCIOUS LIFESTYLE. THE HOUSE IS SELF-SUSTAINING WITH 34 SOLAR PANELS THAT POWER THE WHOLE HOUSE, A GREYWATER TREATMENT SYSTEM, AND A KITCHEN GARDEN. BECAUSE THE HOUSE IS SELF-SUSTAINING, IT REQUIRES THE HOMEOWNERS TO BE CONSCIOUS OF THEIR ENERGY AND WATER USAGE. THE PHOENIX HOUSE ALSO INSPIRES A MORE HEALTHY LIVING ENVIRONMENT. AN ERV (ENERGY RECOVERY VENTILATOR) THAT CONSTANTLY EXCHANGES AIR, AND MATERIALS WITH LITTLE TO NO POLLUTANTS IMPROVE INDOOR AIR QUALITY. OPERABLE WINDOWS ALLOW CROSS VENTILATION AND SYNTHESIZE THE CONNECTION TO NATURE FROM THE INTERIOR. MANY DECISIONS PLAYED INTO THIS GOAL OF CREATING A HOME THAT IS NOT ONLY ENVIRONMENTALLY FRIENDLY, BUT PROMOTES GREEN LIVING AND OPPORTUNITIES FOR A SAFER AND HEALTHIER LIFESTYLE.

#### **UNIQUE HOUSE FEATURES**

DISASTER RELIEF IS THE PRIMARY DRIVE BEHIND THE DESIGN OF THE PHOENIX HOUSE. THIS CREATED THE OPPORTUNITY FOR DISTINCTIVE ELEMENTS AND MANY UNIQUE FEATURES THAT ENHANCE THIS MOTIF AND MAKE THE HOUSE STAND APART FROM ALL THE OTHERS. THE BATHROOM IS THE SAFEST ROOM IN THE HOUSE, WITH A STEEL DOOR, SMALL LAMINATED GLASS WINDOW, AND DURABLE MATERIALS. THE HOUSE IS SUPPORTED ON A STEEL CHASSIS, A MORE DURABLE STRUCTURAL METHOD THAN THE TYPICAL HOME. GRAPE VINE SCREENS ON THE EXTERIOR PROVIDE THE FIRST LINE OF DEFENSE AGAINST FLYING DEBRIS, AS WELL AS PROVIDE SHADE AND PRIVACY FOR THE MASTER BEDROOM PORCH, AS WELL AS FRUIT FOR THE FAMILY. ONE DESIGN DECISION MADE SPECIFICALLY WITH THE HOMEOWNERS IN MIND, WAS TO USE RECLAIMED MATERIALS THROUGHOUT THE HOUSE. THIS ALLOWS THE HOMEOWNERS TO TAKE PARTS OF THEIR OLD HOUSE AND IMPLEMENT THEM INTO THEIR NEW ONE. AESTHETICALLY, THE PROMINENT WOOD TRUSSES ON THE INTERIOR SUPPORT THE ROOF OF THE MAIN LIVING CORE MODULE AND ALLOW FOR NORTH CLERESTORY WINDOWS TO DIFFUSE SOFT, NORTHERN LIGHT. THESE TRUSSES ARE DESIGNED TO BE COLLAPSIBLE DURING TRANSPORTATION, ALLOWING THE ROOF TO FOLD DOWN AND THE HOUSE TO BE EASILY TRANSPORTED ALONG THE INTERSTATE. ALONG THE EXTERIOR, THE HOME IS CLAD WITH A FIBROUS CEMENT BOARD PANEL RAINSCREEN. THIS SYSTEM IS TYPICALLY FOUND ON COMMERCIAL BUILDINGS, HOWEVER IT ALLOWS FOR A MORE DURABLE APPLICATION ON A RESIDENCE THAT CAN AGE NICELY OVER TIME. INTEGRATED INTO FOUR OF THE PLANTER BOXES IS A WATER TREATMENT SYSTEM THAT CATERS SPECIFICALLY TO THE PHOENIX HOUSE. WASTEWATER FROM THE HOUSE IS FED INTO THIS FILTRATION SYSTEM. THE WATER IS PUMPED INTO THE BOTTOM OF THE FIRST PLANTER, AND PASSES THROUGH LAYERS OF ROCK, SEDIMENT, AND PLANTS WHICH HELP PURIFY THE WATER. THE WATER BECOMES POTABLE THROUGH THIS PROCESS, AND IS USED TO IRRIGATE THE REST OF THE PLANTS. THE PHOENIX HOUSE INSPIRES A MORE HEALTHY LIVING ENVIRONMENT, FURTHERMORE, THE TEAM IS WORKING TOWARDS LEED GOLD CERTIFICATION FOR THE PLOENIX HOUSE. THE PHOENIX HOUSE IS A PROJECT THAT ENCOURAGES

#### **TECHNOLOGICAL INNOVATIONS**

THE EXTERIOR WALL AND ROOF COMPONENTS OF THE PHOENIX HOUSE ARE COMPRISED OF STRUCTURAL INSULATED PANELS (SIPS). THESE PANELS ARE CONSTRUCTED WITH AN INSULATED FOAM CORE BETWEEN TWO LAYERS OF STRUCTURAL SHEATHING. THIS INHERENTLY "GREEN" PRODUCT PROVIDES A HIGH R-VALUE, ALLOWING FOR A HIGHER LEVEL OF CONTROL OF THE INDOOR ENVIRONMENT WHILE USING LESS ENERGY. THIS CONSTRUCTION METHOD IS INNOVATIVE SINCE IS VERY STRUCTURALLY EFFICIENT WHILE MAXIMIZING THE THERMAL RESISTANCE OF THE BUILDING ENVELOPE.

APPLIANCES IN THE PHOENIX HOUSE ARE ALL SUPPLIED BY GENERAL ELECTRIC (GE). THESE APPLIANCES WERE CHOSEN FOR THEIR ENERGY EFFICIENCY AND FUNCTIONAL CHARACTERISTICS. MANY OF THESE APPLIANCES, SUCH AS THE REFRIGERATOR, OVEN, DISHWASHER, WASHING MACHINE, DRYER, AND WATER HEATER, ARE EQUIPPED WITH GE'S INNOVATIVE BRILLION TECHNOLOGY, WHICH ALLOWS EFFICIENT COMMUNICATION BETWEEN THE DEVICES. THIS COMMUNICATION TECHNOLOGY IS INTEGRATED IN A HOME CONTROL SYSTEM TO ALLOW THE HOMEOWNER TO MONITOR ENERGY USE AND MANAGE DEMAND WITH INTEGRATED CONTROL STRATEGIES.

THE PV POWER SYSTEMS IN THE PHOENIX HOUSE USE SUNPREME PHOTOVOLTAIC PANELS COUPLED WITH MICRO-INVERTERS. THESE PANELS HAVE HIGH EFFICIENCY CELLS ON MG-SI USING THIN-FILM HETERO-JUNCTION THAT COMBINES BOTH CRYSTALLINE SILICON AND THIN-FILMS TECHNOLOGIES. THE SUNPREME PANELS REQUIRE SIX TIMES LESS ENERGY TO MANUFACTURE THAN CONVENTIONAL POLY-SILICON SOLAR CELLS, OPERATE WELL AT HIGH TEMPERATURES AND ARE INEXPENSIVE TO MANUFACTURE. THEY PERFORM PARTICULARLY WELL IN LOW LIGHT CONDITIONS AND AT HIGH TEMPERATURES, PRODUCING ADDITIONAL ENERGY DURING EARLY AND LATE HOURS OF THE DAY, IN HAZY CONDITIONS AND IN WARMER CLIMATES.

THE DOMESTIC HOT WATER FOR THE PHOENIX HOUSE PROVIDED IS THE GE "GEOSPRING" HOT WATER HEATER. THIS SYSTEM PROVIDES DOMESTIC HOT WATER USING UP TO 62% LESS ENERGY THAN CONVENTIONAL SYSTEMS. THIS HEAT PUMP SYSTEM WILL BE INTEGRATED WITH AN ENERGY RECOVERY VENTILATION SYSTEM AND THE HOME HVAC SYSTEM TO FURTHER INCREASE THE OVERALL ENERGY EFFICIENCY OF THE HOME BY SHARING ENERGY THROUGH HOT AND COLD AIR RECOVERY.

ALL LIGHTS IN THE HOME WILL BE LED BASED SYSTEMS. THESE SYSTEMS WILL BE COUPLED WITH OCCUPANCY SENSORS TO HELP MANAGE ENERGY USED FOR LIGHTING.

IN ALL CASES, SYSTEM SELECTIONS WERE MADE TO ENSURE THAT THE MOST COST EFFECTIVE SYSTEMS WERE CHOSEN TO PRODUCE THE LOWEST ENERGY FOOTPRINT, FOR THE LEAST COST. WHEREVER POSSIBLE CONVENTIONAL SYSTEMS THAT OPTIMIZE ENERGY USE WERE SELECTED TO ENSURE THE HOMEOWNER CAN REALIZE ENERGY SAVINGS WITH AS LITTLE ADJUSTMENT OF LIFESTYLES AS POSSIBLE.


??? CABLESTUD IS A PATENTED PRODUCT PRODUCED BY *INFILL SYSTEMS US LLC* MADE OF FIBER REINFORCED FIRE RETARDANT PLASTIC. IT INSERTS INTO THE BOTTOM OF TYPICAL NON-STRUCTURAL METAL STUDS, OR IN A NOTCH AT THE BOTTOM OF A WOOD STUD, PROVIDING FOR RAPID INSTALLATION OF ELECTRICAL AND DATA CABLING WITH CONNECTIONS MADE BEHIND A REMOVABLE BASEBOARD. THIS SYSTEM ALSO ALLOWS FOR FLEXIBILITY DURING THE CONSTRUCTION PROCESS; WIRING DESIGN, LAYOUT, IN ADDITION TO A SIMPLIFIED COORDINATION BETWEEN DESIGNER AND INSTALLER. CABLESTUD PROVIDES A GOOD SOLUTION TO A COMPLEX AND OBSOLETE PRACTICE OF INSTALLING WIRING THAT BECOME BURIED WITHIN WALLS. WHILE ADDING A SMALL UP-FRONT MATERIAL COST, THIS COST IS SMALL COMPARED TO THE TIME SAVED IN INSTALLATION AND THE POSSIBILITY TO EASILY RELOCATE AND ADD NEW OUTLETS AND DATA PORTS.

# TARGET CLIENT

THE PHOENIX HOUSE IS DESIGNED TO FACILITATE THE RECONSTRUCTION OF COMMUNITIES AFTER A NATURAL DISASTER SUCH AS A TORNADO. THE TARGET HOUSEHOLD IS A COUPLE WITH AN INCOME OF \$70,000. AFTER THEIR HOME WAS DESTROYED IN A TORNADO, THEY WANT TO REBUILD A NEW HOME THAT WILL LAST A LIFETIME AND WILL BE INEXPENSIVE TO RUN. THEY WILL BE ABLE TO SPEND TIME AWAY, WHILE THE AUTOMATED CONTROLS KEEP THE SYSTEMS RUNNING EFFICIENTLY, AND ALLOW THEM TO MONITOR AND ADJUST THE HOUSE FUNCTIONS FROM THEIR COMPUTER OR SMARTPHONE. WHEN BACK AT HOME, RECONFIGURABLE FEATURES ALLOW THE RESIDENTS TO USE THE HOUSE AS A HOME OFFICE OR ENTERTAIN UP TO EIGHT GUESTS. THE SECOND BEDROOM CAN ACCOMMODATE THEIR CHILDREN, AND TWO ADDITIONAL GUESTS IN THE SOFA-BED. THE SLEEPING ACCOMMODATIONS CAN ALSO BE USEFUL IN THE IMMEDIATE POST-DISASTER RECOVERY STAGE, WHEN FRIENDS AND FAMILY MAY NEED TEMPORARY ACCOMMODATIONS. THE PHOENIX HOUSE IS DESIGNED TO PROVIDE A HOME OF REFUGE AND DURABILITY TO LAST A LIFETIME.

# FUTURE PLANS

AFTER THE 2013 SOLAR DECATHLON COMPETITION, THE PHOENIX HOUSE WILL BE TRANSPORTED BACK TO THE UNIVERSITY OF LOUISVILLE IN LOUISVILLE, KENTUCKY WHERE IT WILL BE USED AS A RESEARCH LABORATORY FOR PHOTOVOLTAIC ENERGY PRODUCTION, HOME AUTOMATION AND SENSOR SYSTEMS AND FOR ENERGY EFFICIENT APPLIANCES. THE HOME WILL ALSO BE USED FOR PUBLIC OUTREACH SINCE IT WILL RESIDE IN THE DEVELOPING RESEARCH PARK ADJACENT TO THE SPEED SCHOOL OF ENGINEERING ON THE UNIVERSITY OF LOUISVILLE CAMPUS.



	TEAM NAME:	TEAM KENTUCKIANA
	ADDRESS:	UNIVERSITY OF LOUISVILLE 2301 SOUTH 3RD STREET LOUISVILLE, KY 40292
	CONTACT:	SD2013@TEAMKENTUCKIANA.ORG SD2013.TEAMKENTUCKIANA.ORG
–D		
	CONSULTANTS	

С			
	CLIENT		
		U.S. DEPARTMENT OF ENERGY	
		SOLAR DECATHLON 2013	
		WWW.SOLARDECATHLON.GOV	



	01	10/11/2012	DESIGN DEVELOPMENT
	02	11/20/2012	DD RESUBMISSION
	03	02/14/2013	CONSTRUCTION DOCUMEN
	04	04/05/2013	CD RESUBMISSION
	05	08/22/2013	AS-BUILT DRAWINGS
-В			
	MARK	DATE	DESCRIPTION
	LOT NUM	RER.	113

LOT NUMBER: 113

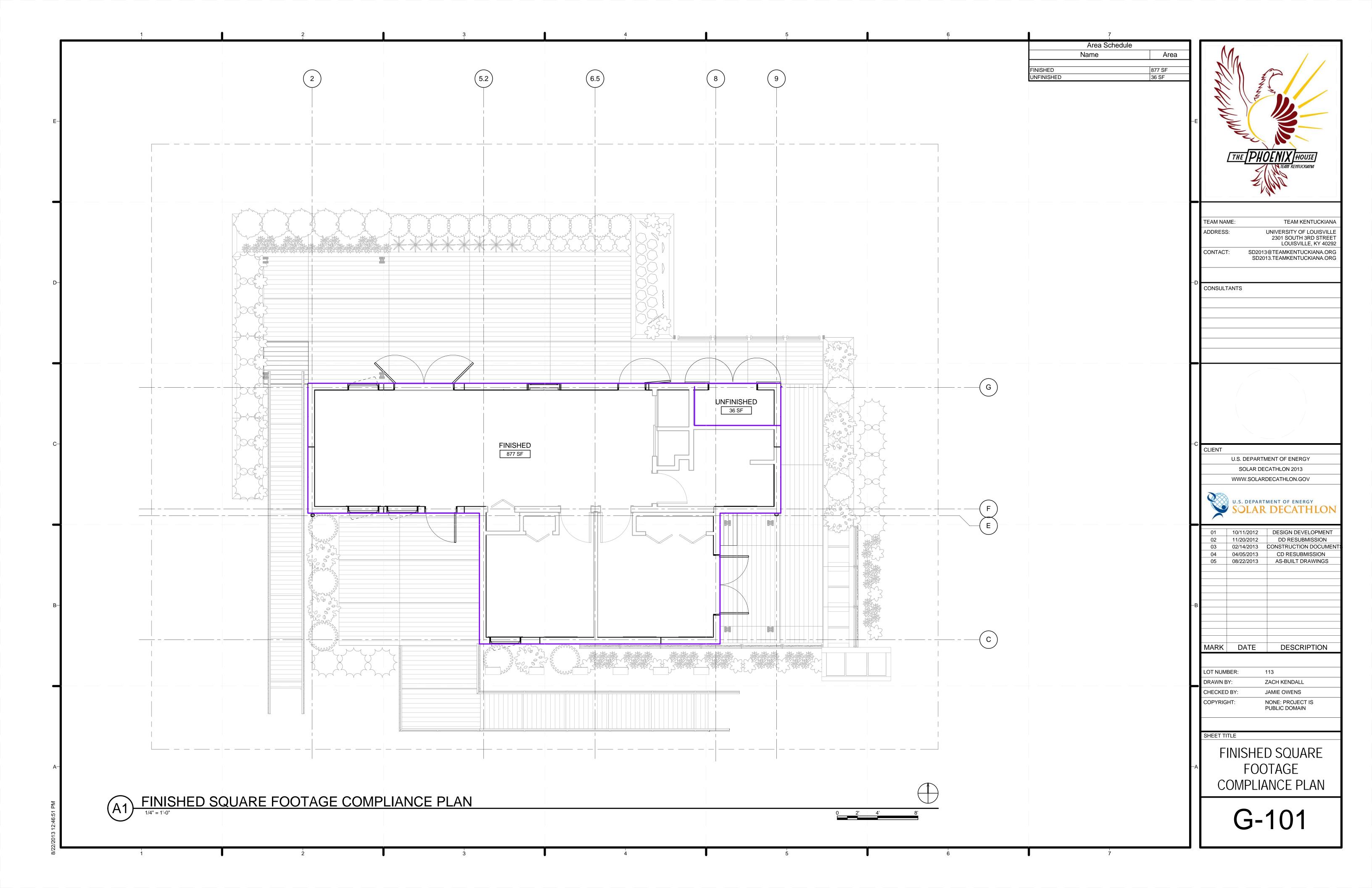
DRAWN BY: JAMIE OWENS

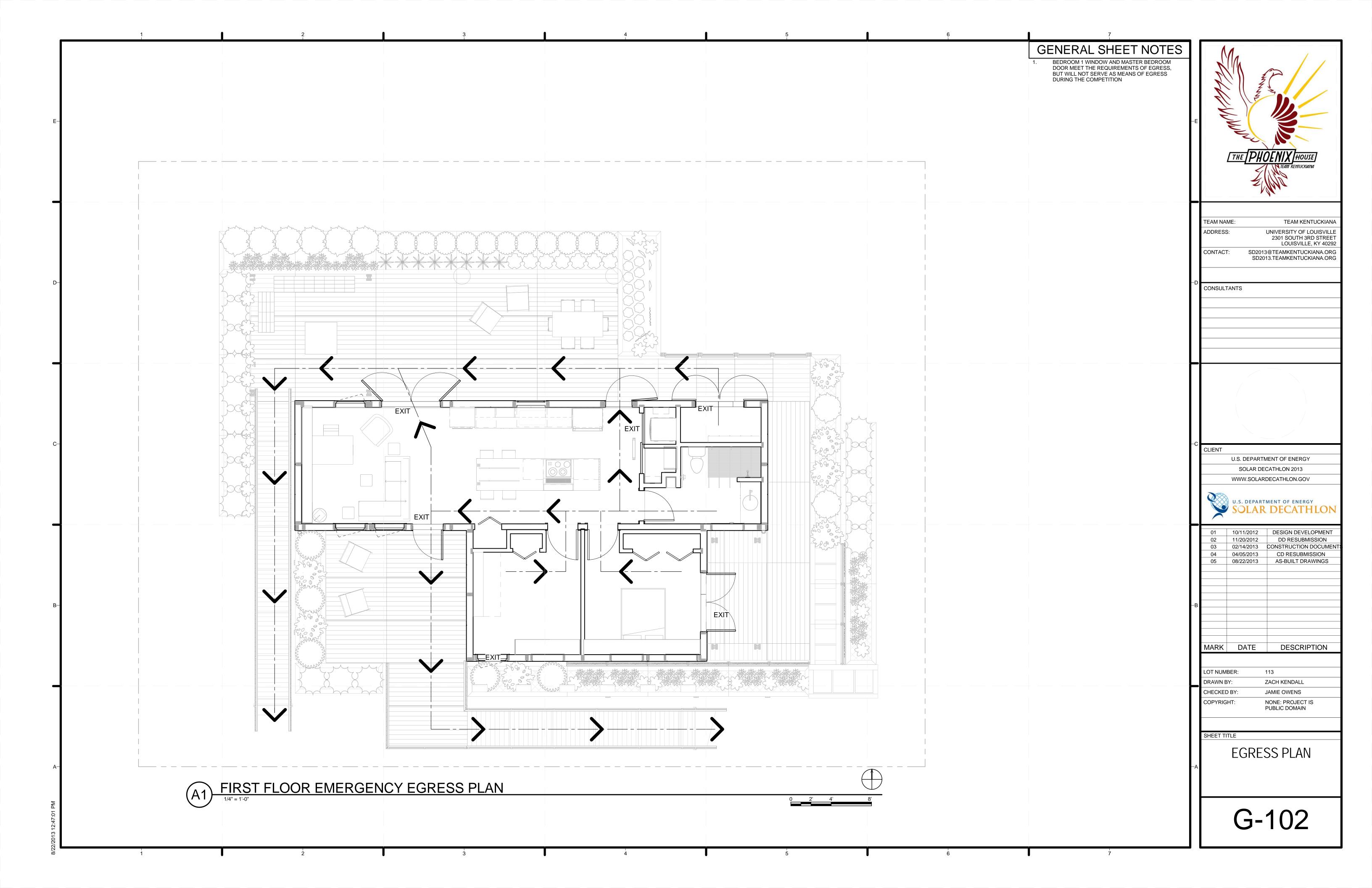
CHECKED BY: JAMIE OWENS

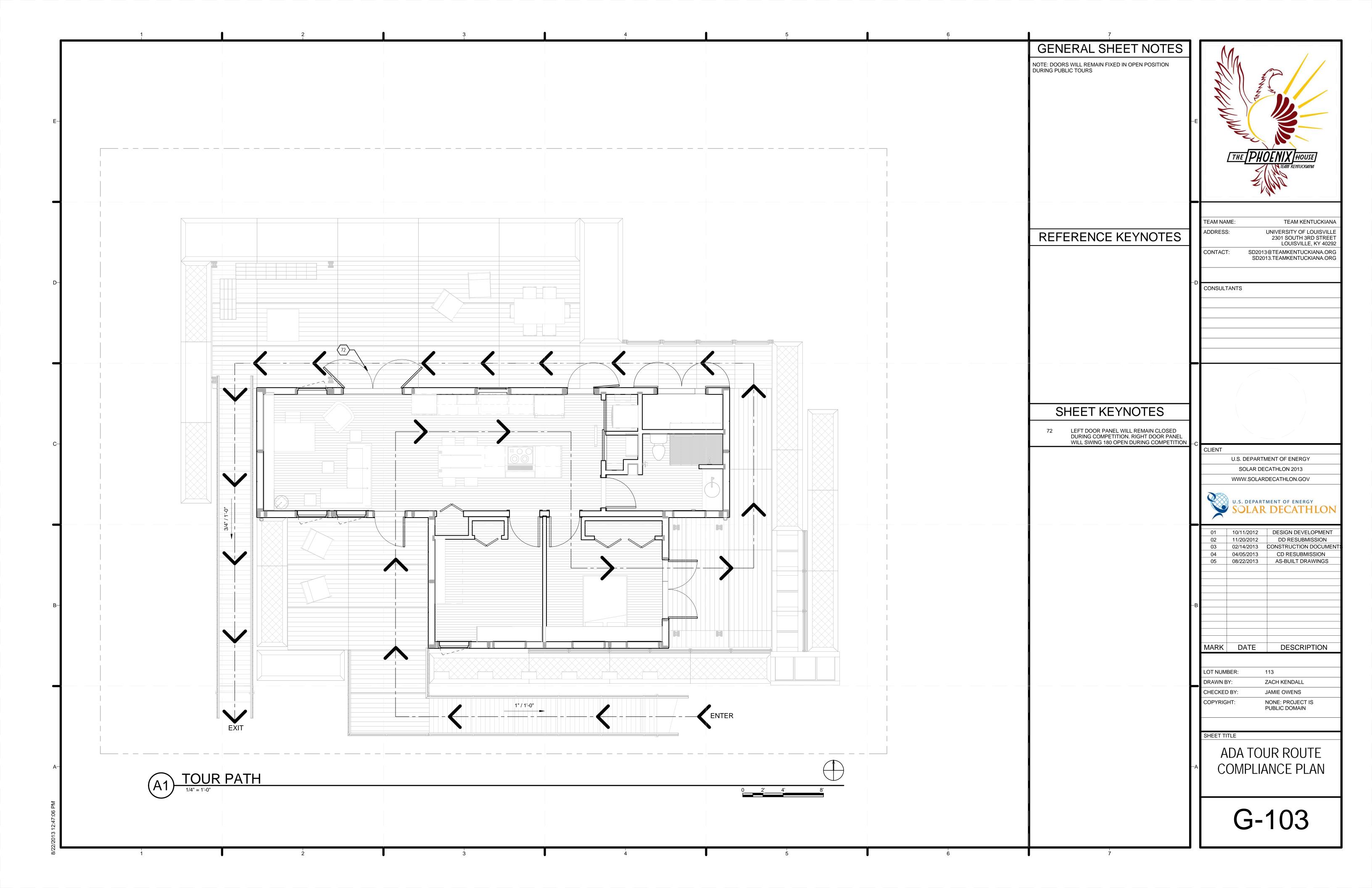
COPYRIGHT: NONE: PROJECT IS PUBLIC DOMAIN

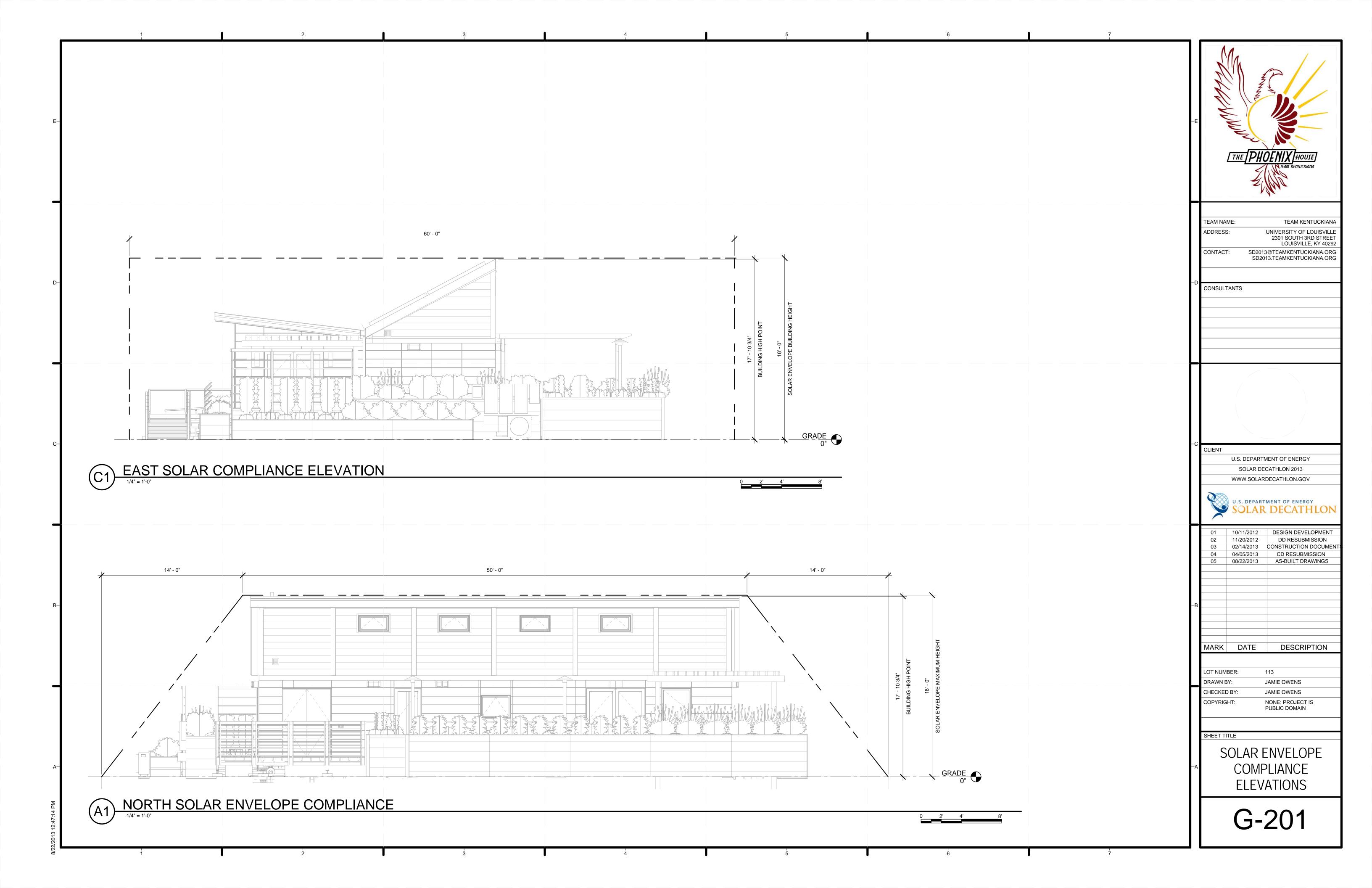
SHEET TITL

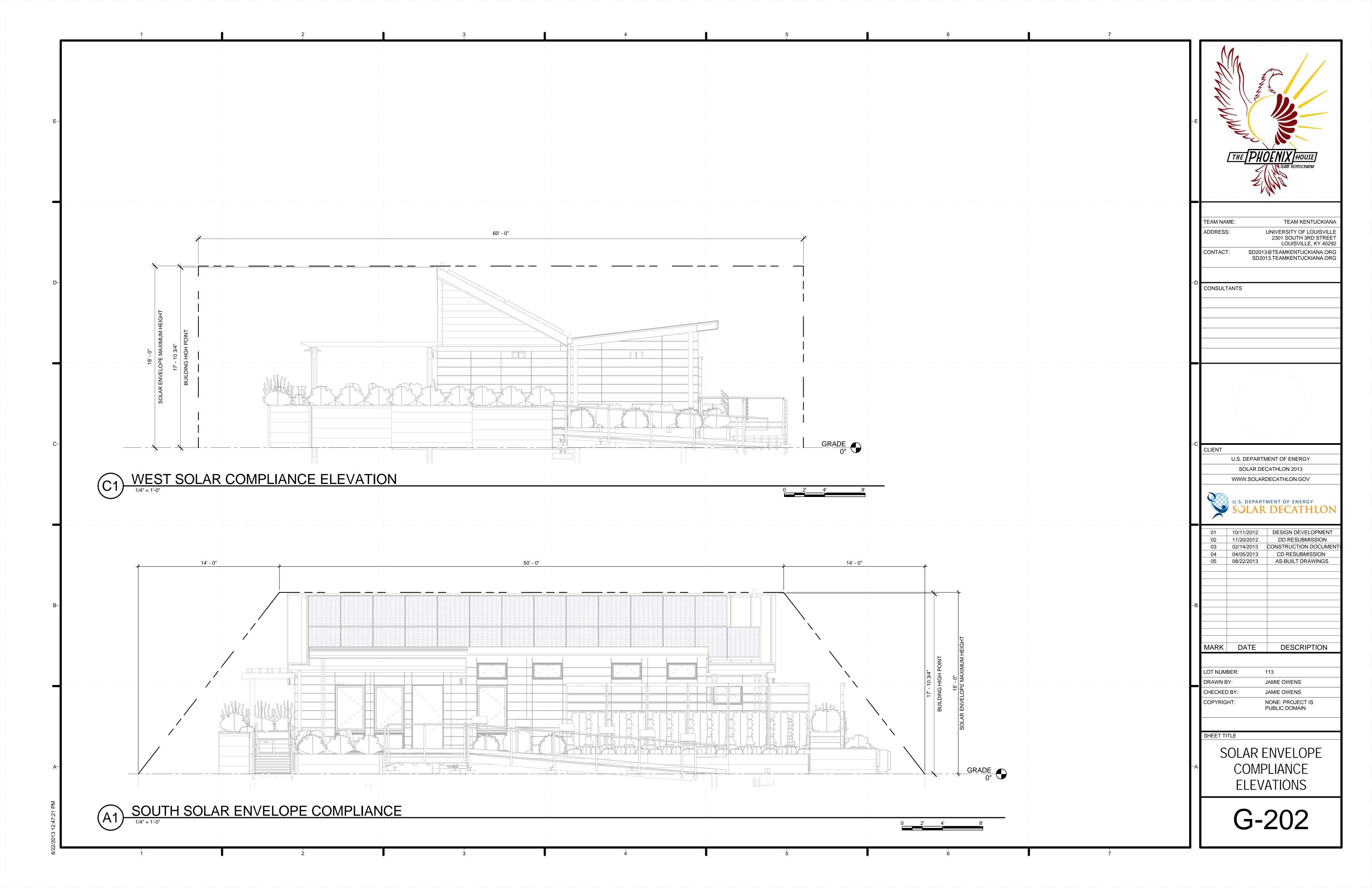
DESIGN INTENT AND TARGET MARKET DESCRIPTION

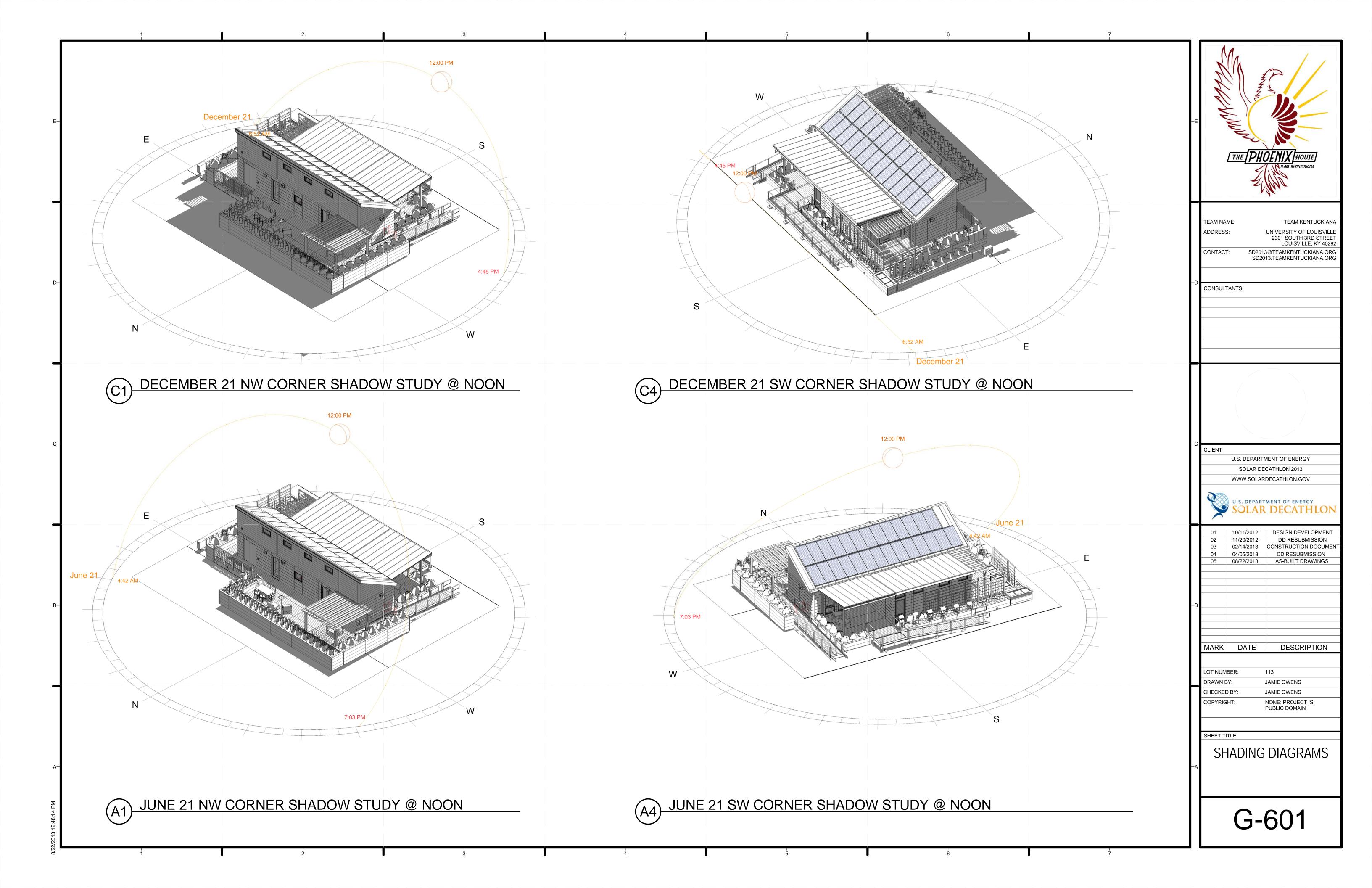















NORTH NIGHT ELEVATION
NOT TO SCALE



(A1) EAST PERSPECTIVE RENDERING
NOT TO SCALE



(C4) NEIGHBORHOOD BIRDSEYE

NOT TO SCALE



EAST PERSPECTIVE RENDERING
NOT TO SCALE



TEAM NAME:

ADDRESS:

UNIVERSITY OF LOUISVILLE
2301 SOUTH 3RD STREET
LOUISVILLE, KY 40292

CONTACT:

SD2013@TEAMKENTUCKIANA.ORG
SD2013.TEAMKENTUCKIANA.ORG

CONSULTANTS

CLIENT

U.S. DEPARTMENT OF ENERGY

SOLAR DECATHLON

SOLAR DECATHLON 2013
WWW.SOLARDECATHLON.GOV

 01
 10/11/2012
 DESIGN DEVELOPMENT

 02
 11/20/2012
 DD RESUBMISSION

 03
 02/14/2013
 CONSTRUCTION DOCUMENT

 04
 04/05/2013
 CD RESUBMISSION

 05
 08/22/2013
 AS-BUILT DRAWINGS

MARK DATE DESCRIPTION

DRAWN BY: JAMIE OWENS

CHECKED BY: JAMIE OWENS

COPYRIGHT: SAME OWENS

COPYRIGHT: NONE: PROJECT IS PUBLIC DOMAIN

SHEET TITLE

GENERAL PROJECT RENDERINGS



C4) MASTER BEDROOM

3/8" = 1'-0"





A4 RNDR - INTR - KITCHEN

3/8" = 1'-0"

THE PHOENIX HOUSE

TEAM NAME:

TEAM KENTUCKIANA

ADDRESS:

UNIVERSITY OF LOUISVILLE
2301 SOUTH 3RD STREET
LOUISVILLE, KY 40292

CONTACT:

SD2013@TEAMKENTUCKIANA.ORG
SD2013.TEAMKENTUCKIANA.ORG

CONSULTANTS

CLIENT

U.S. DEPARTMENT OF ENERGY

SOLAR DECATHLON 2013

WWW.SOLARDECATHLON.GOV

U.S. DEPARTMENT OF ENERGY SOLAR DECATHLON

10/11/2012 DESIGN DEVELOPMENT

04 04/05/2013 CD RESUBMISSION
05 08/22/2013 AS-BUILT DRAWINGS

MARK DATE DESCRIPTION

113

DRAWN BY: JAMIE OWENS

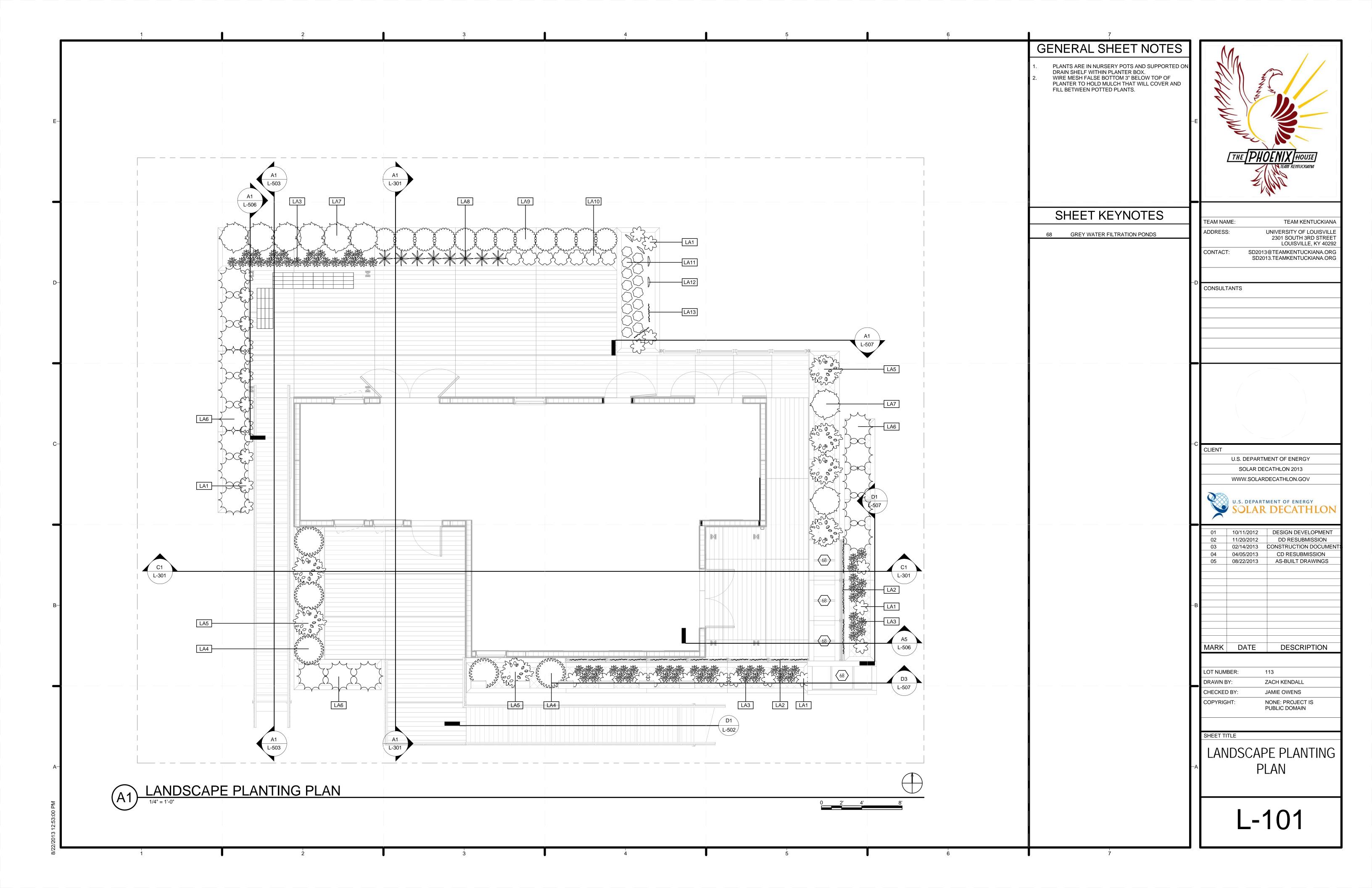
CHECKED BY: JAMIE OWENS

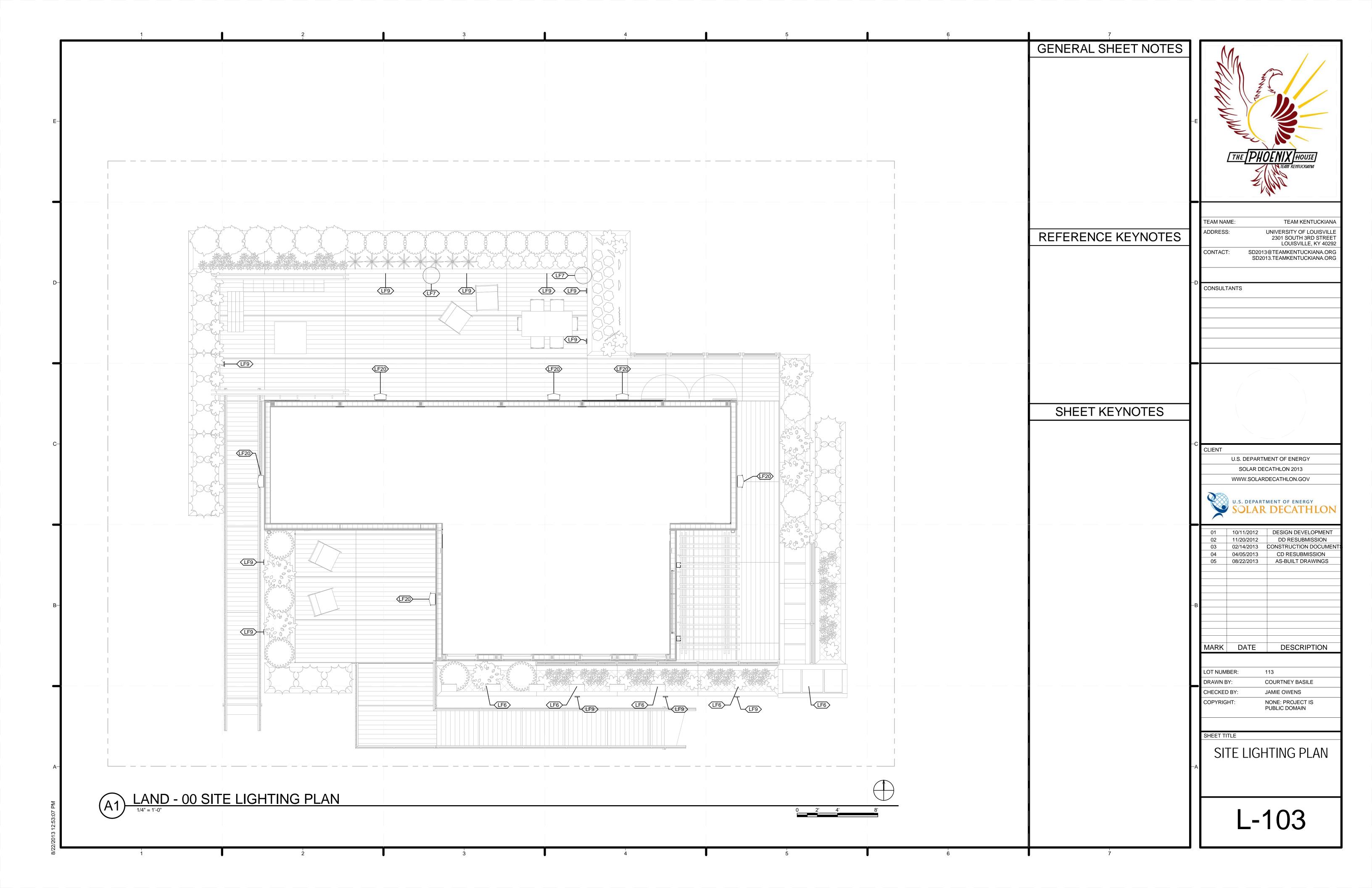
COPYRIGHT: NONE: PROJECT IS PUBLIC DOMAIN

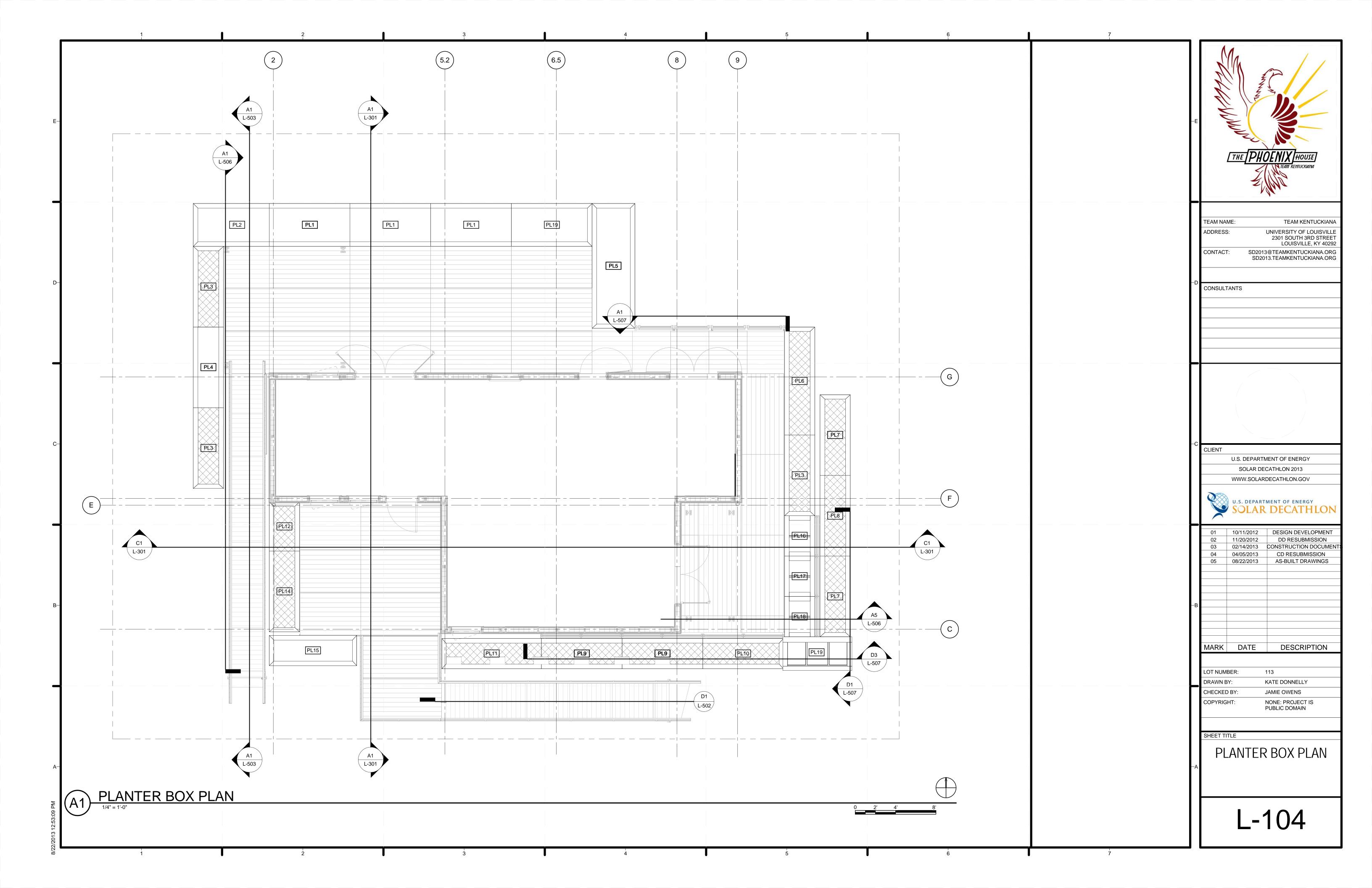
SHEET TITLE

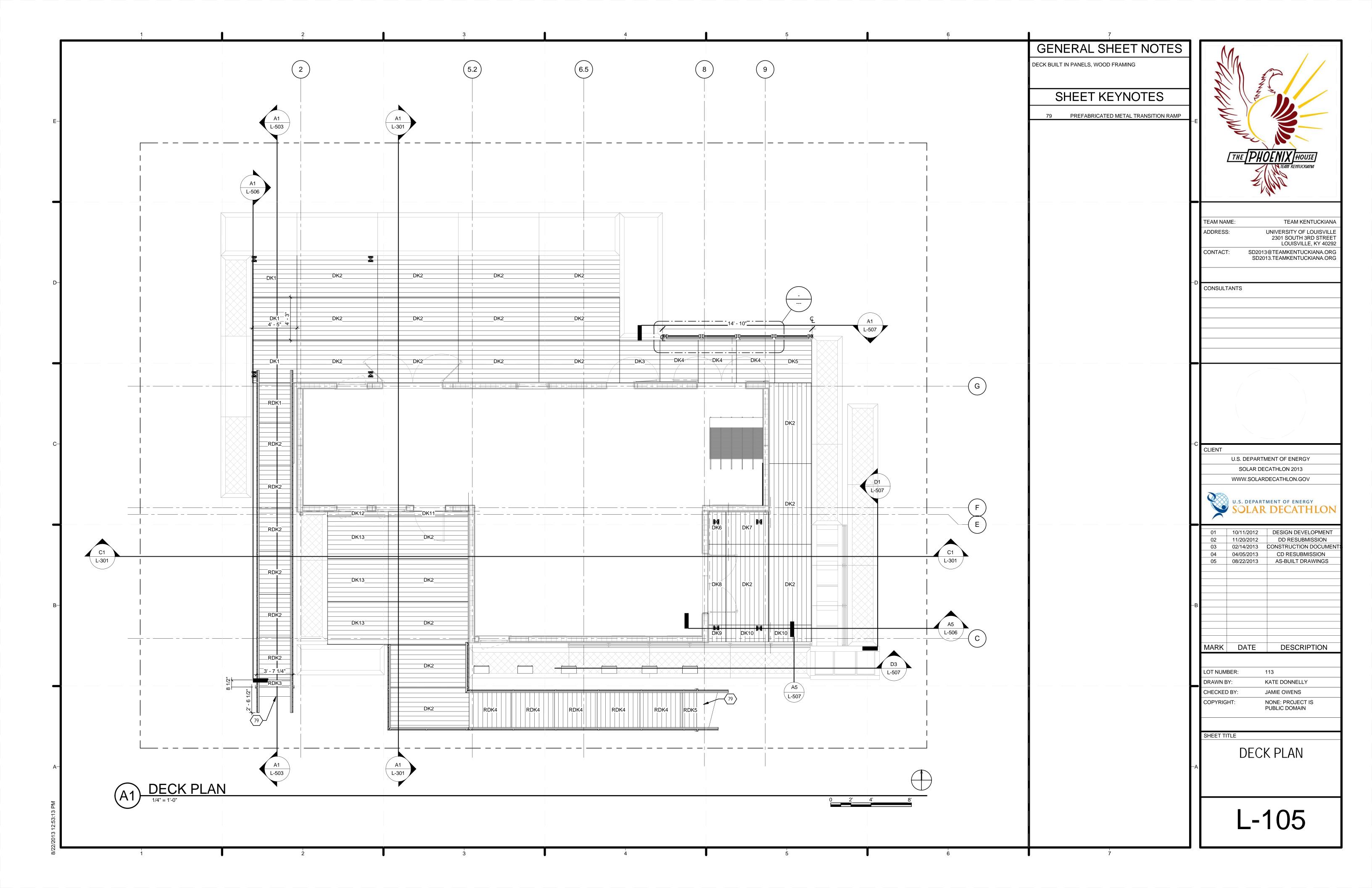
LOT NUMBER:

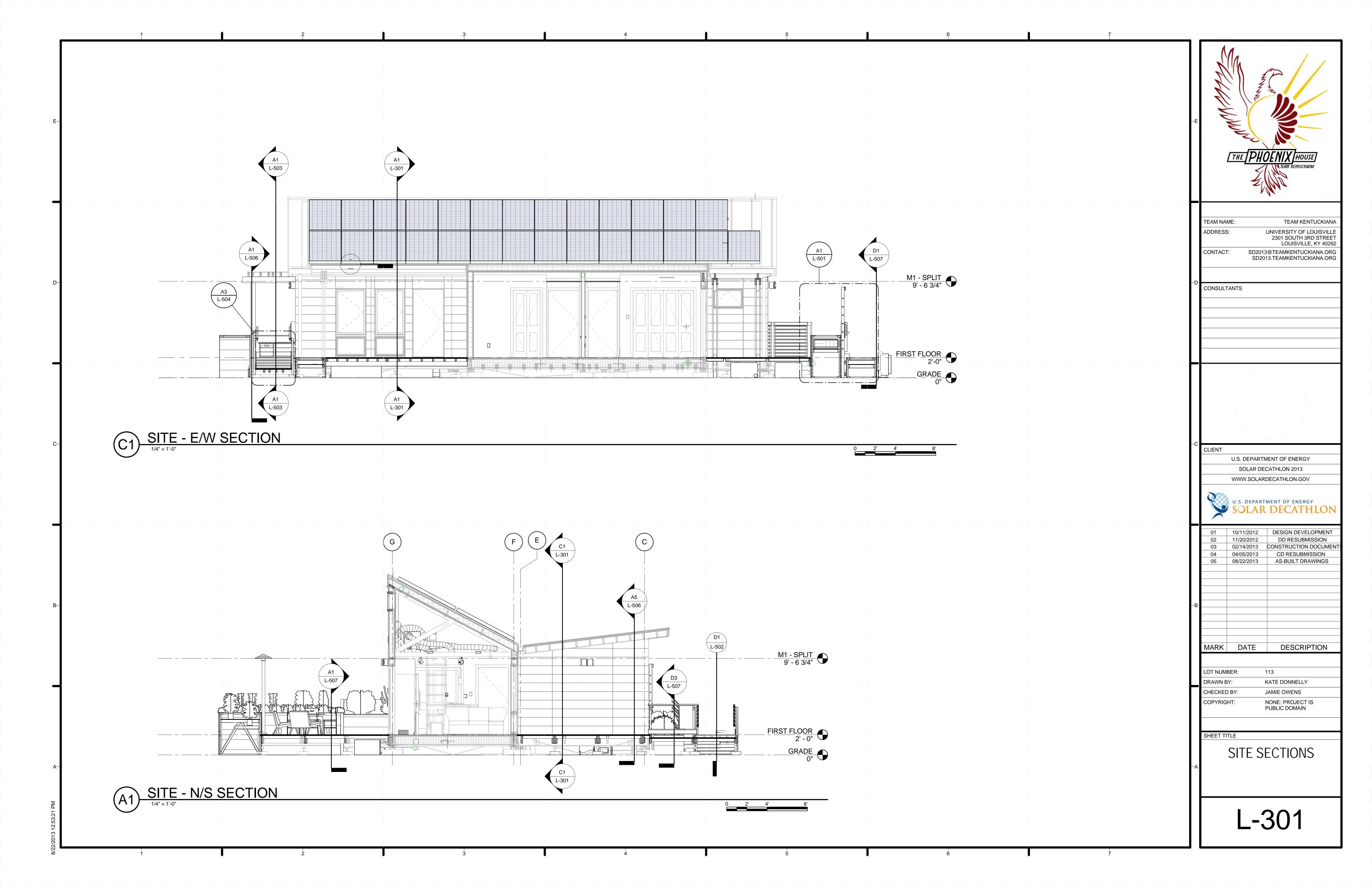
GENERAL PROJECT RENDERINGS

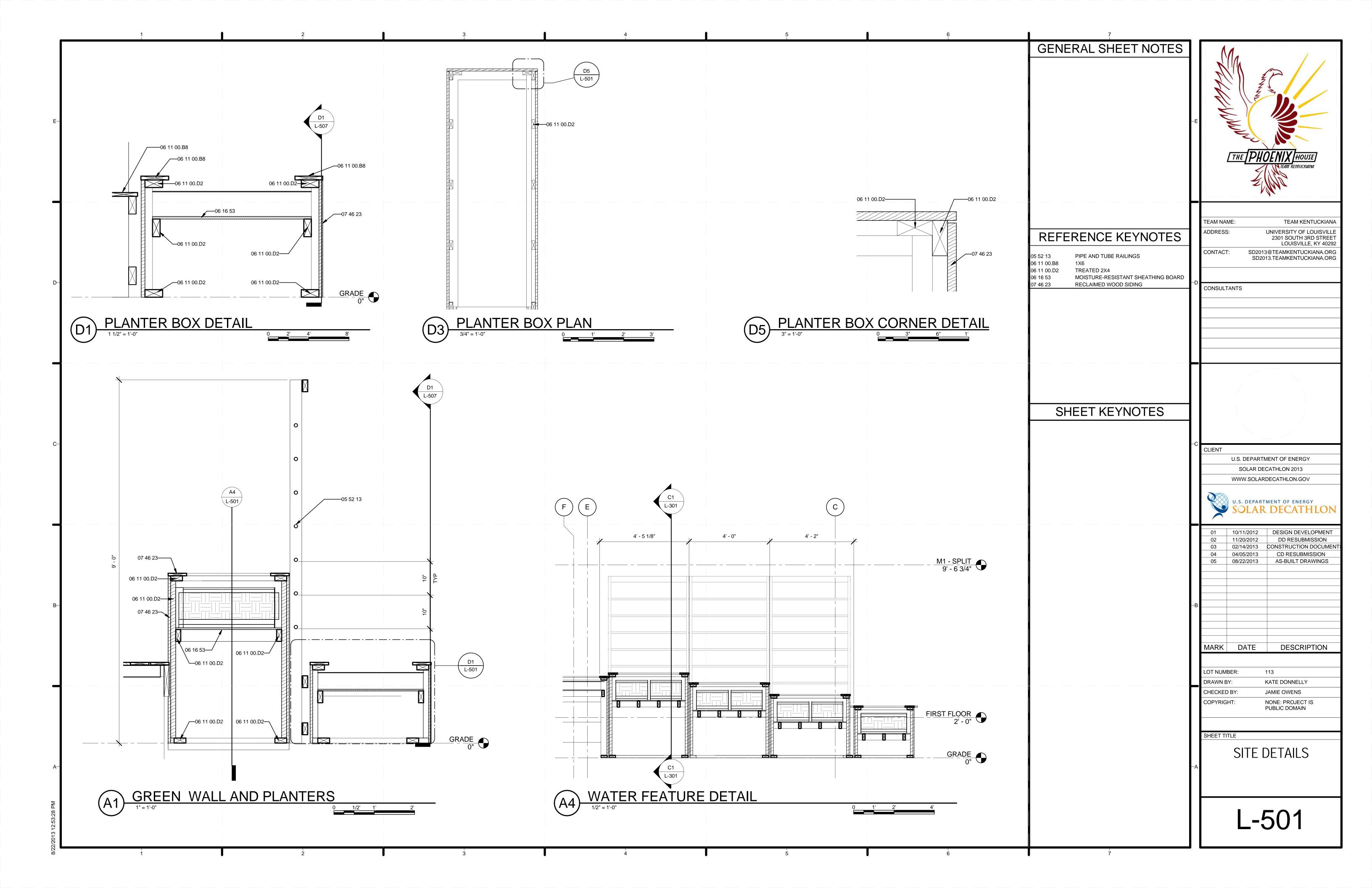


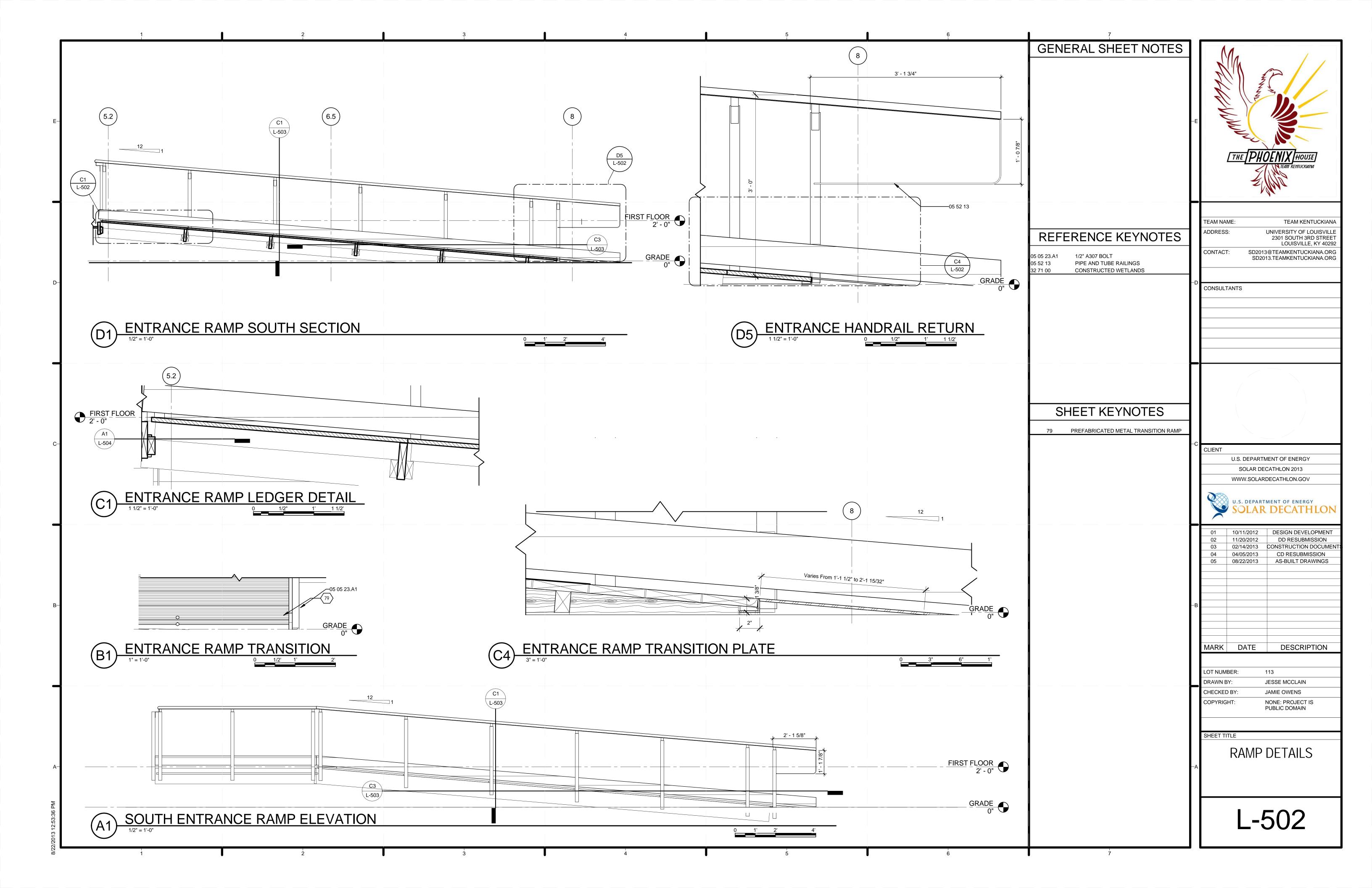


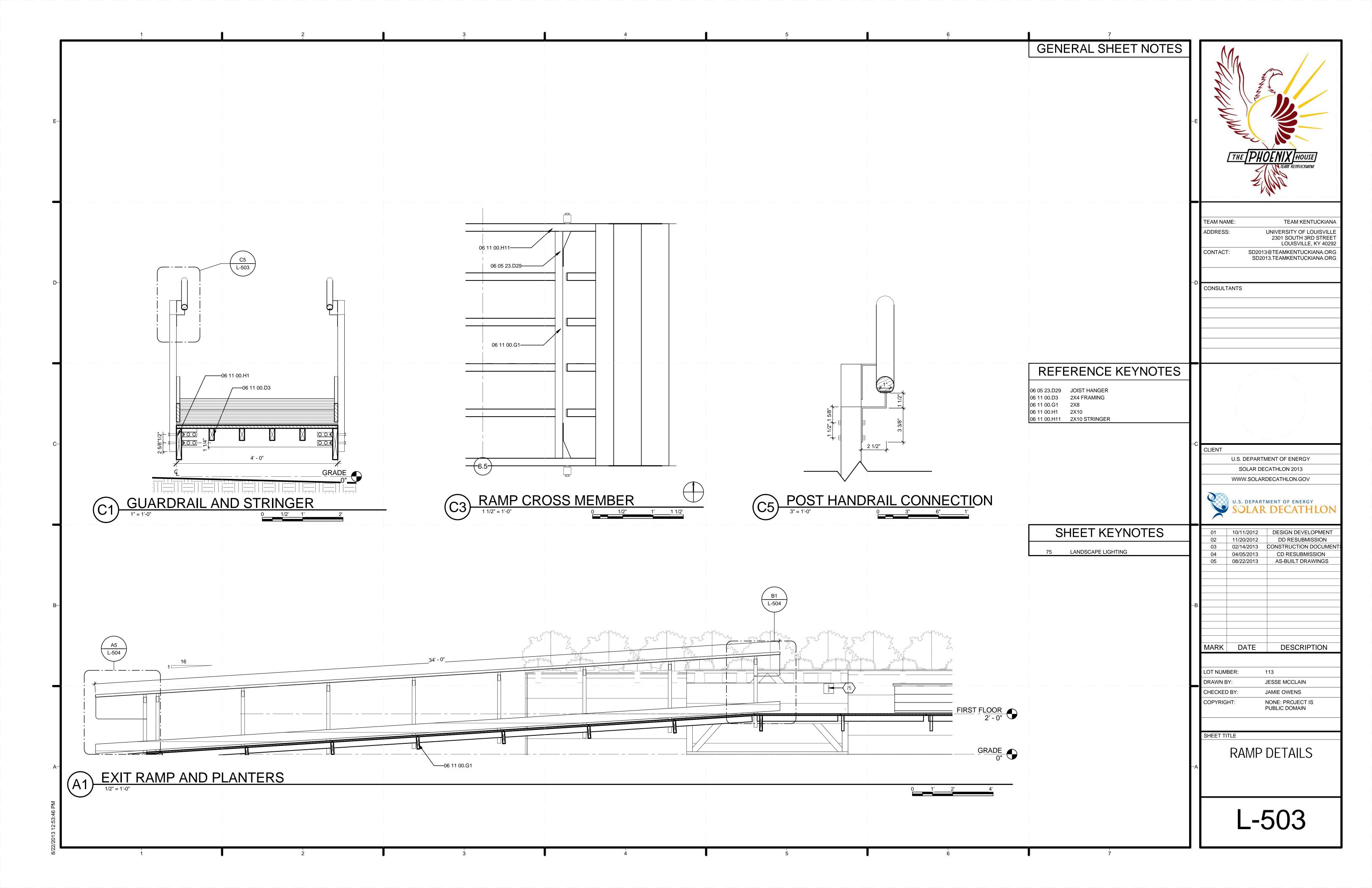


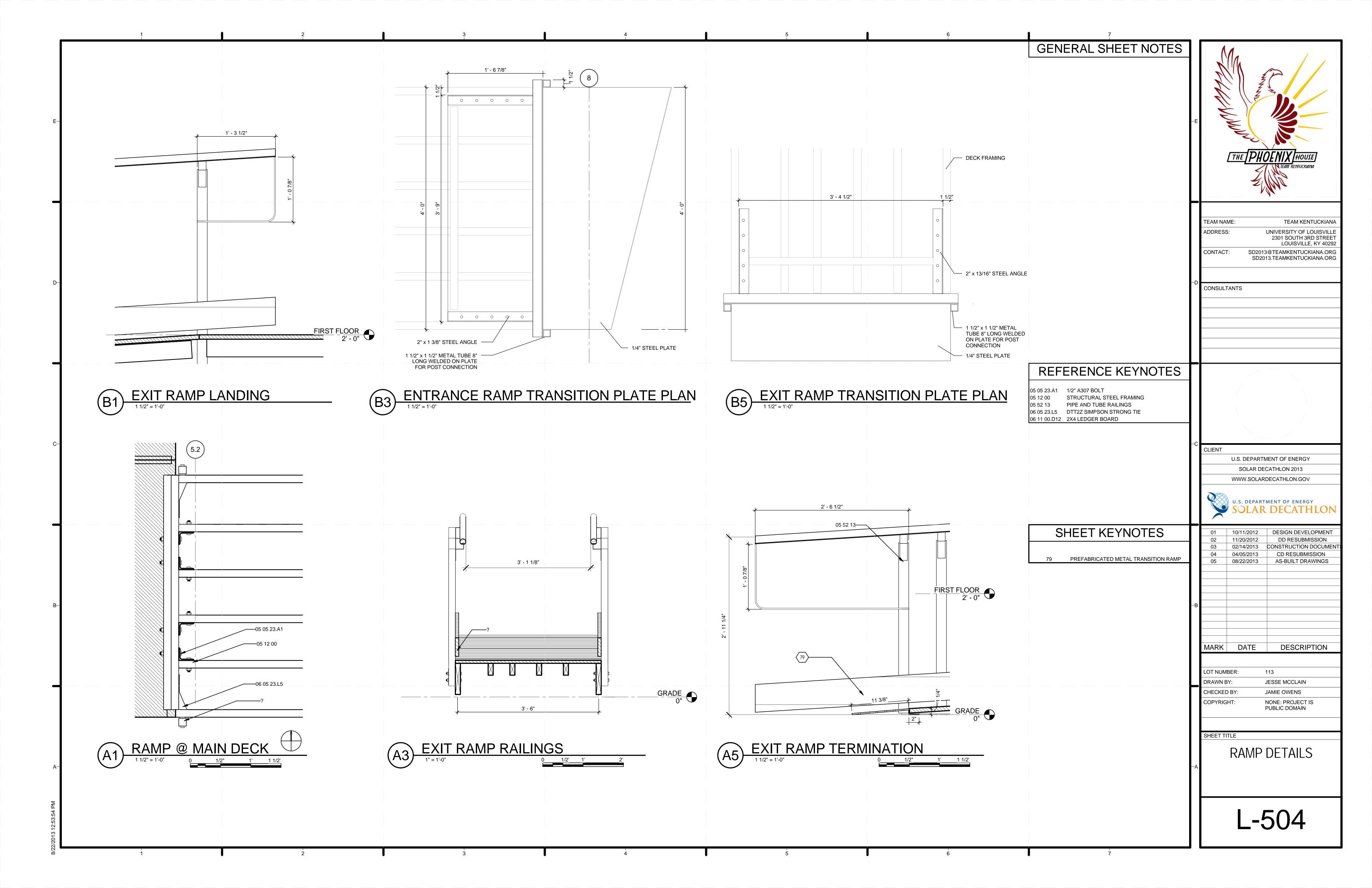


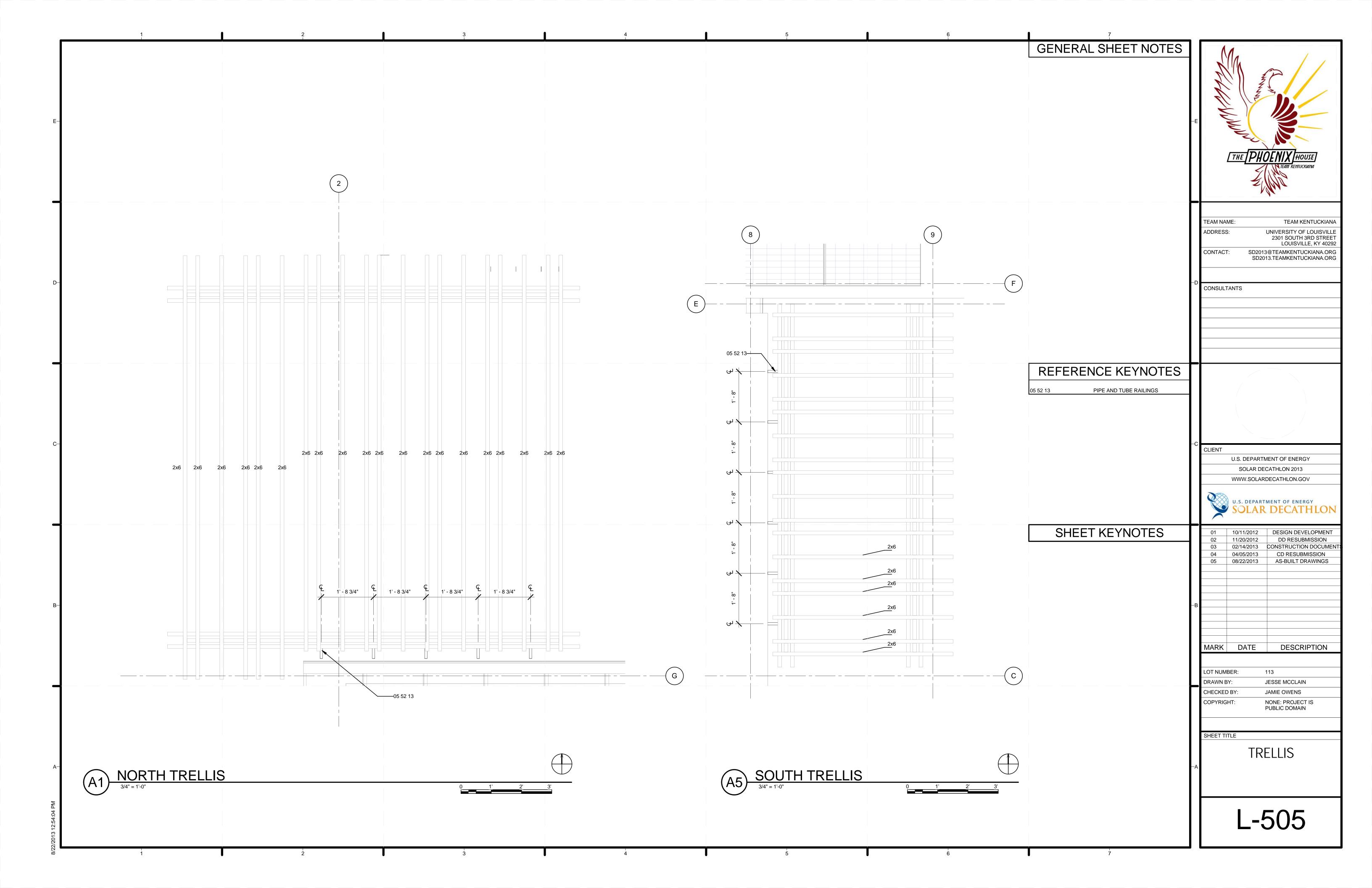


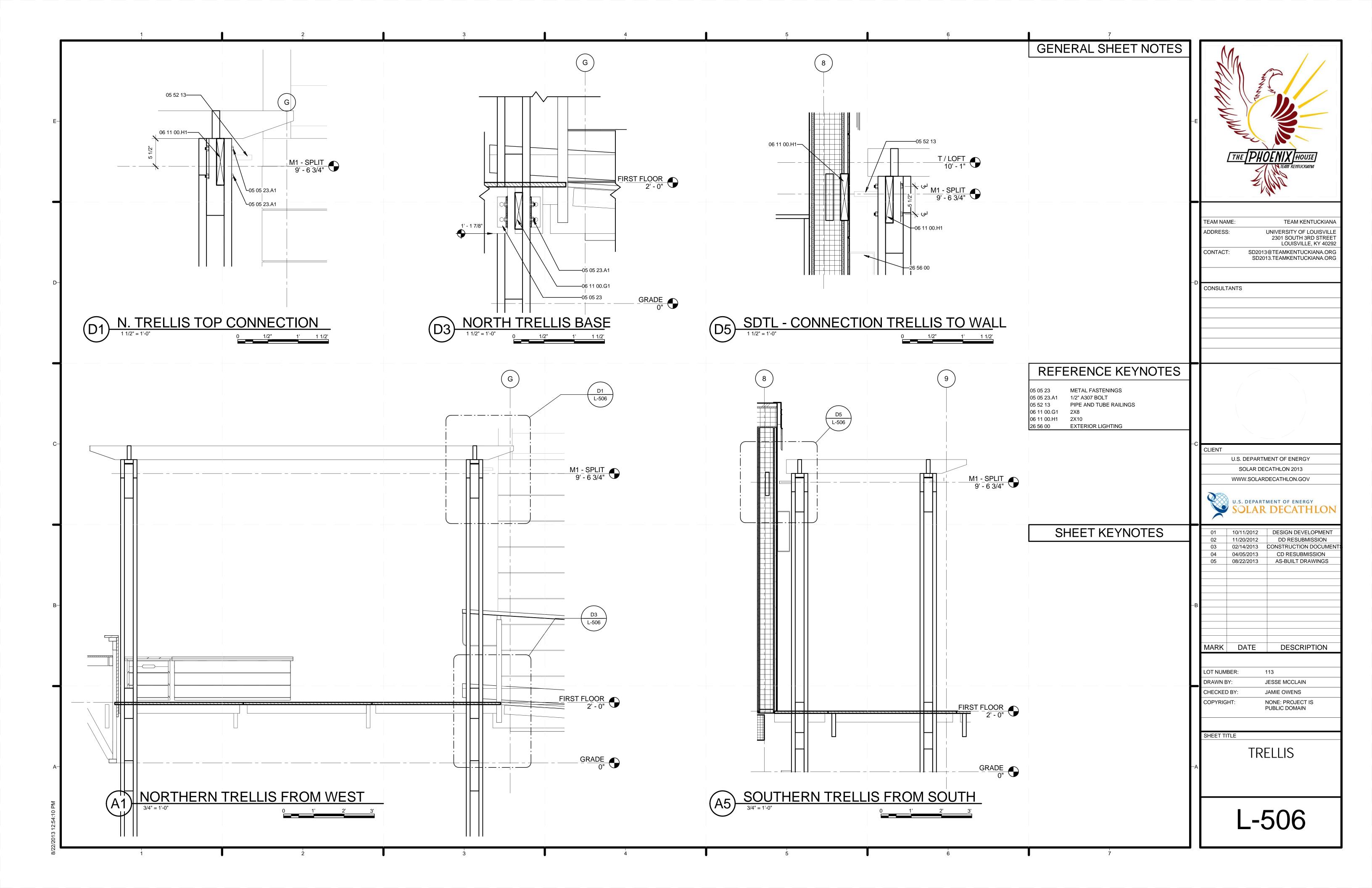


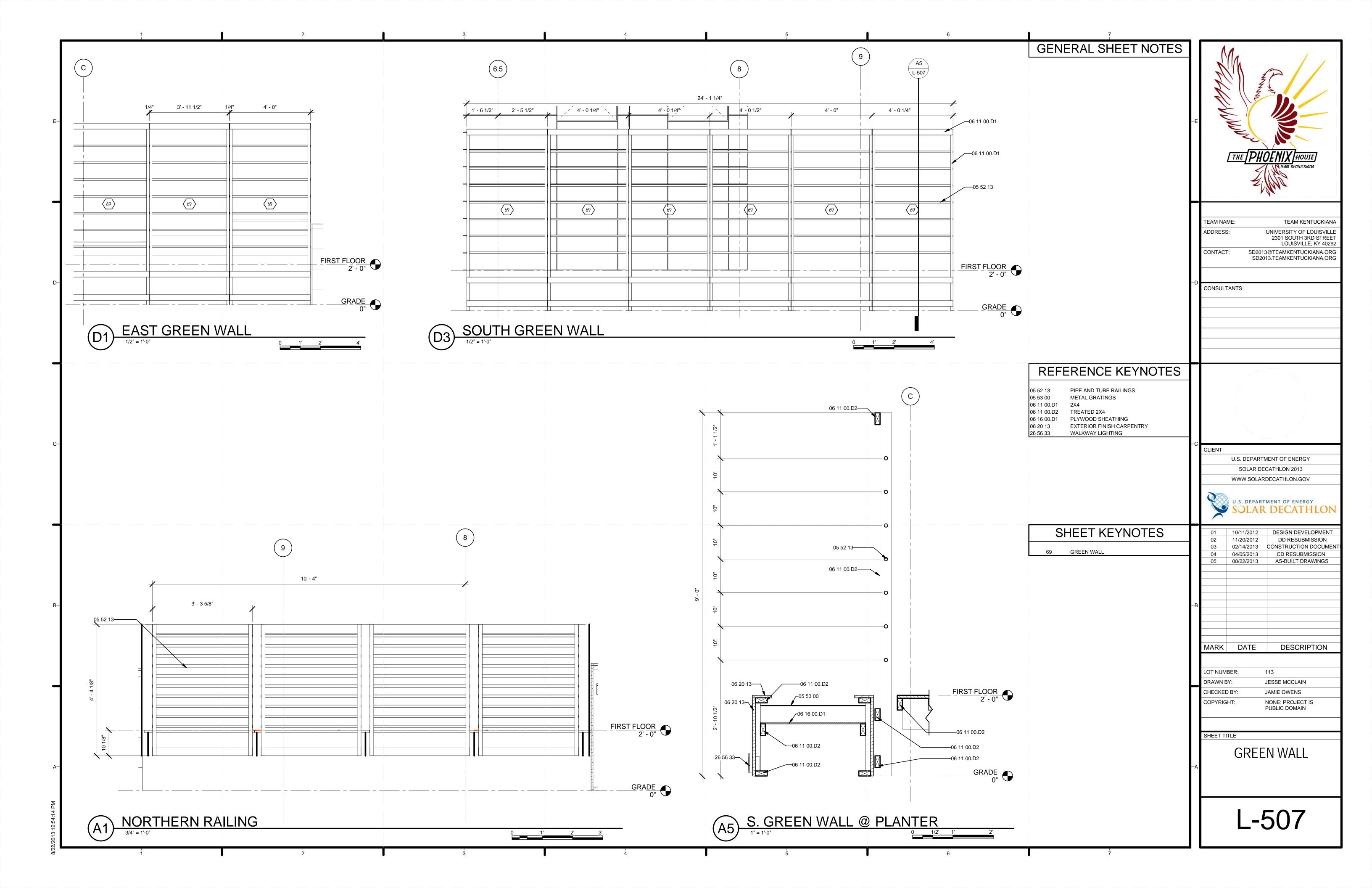


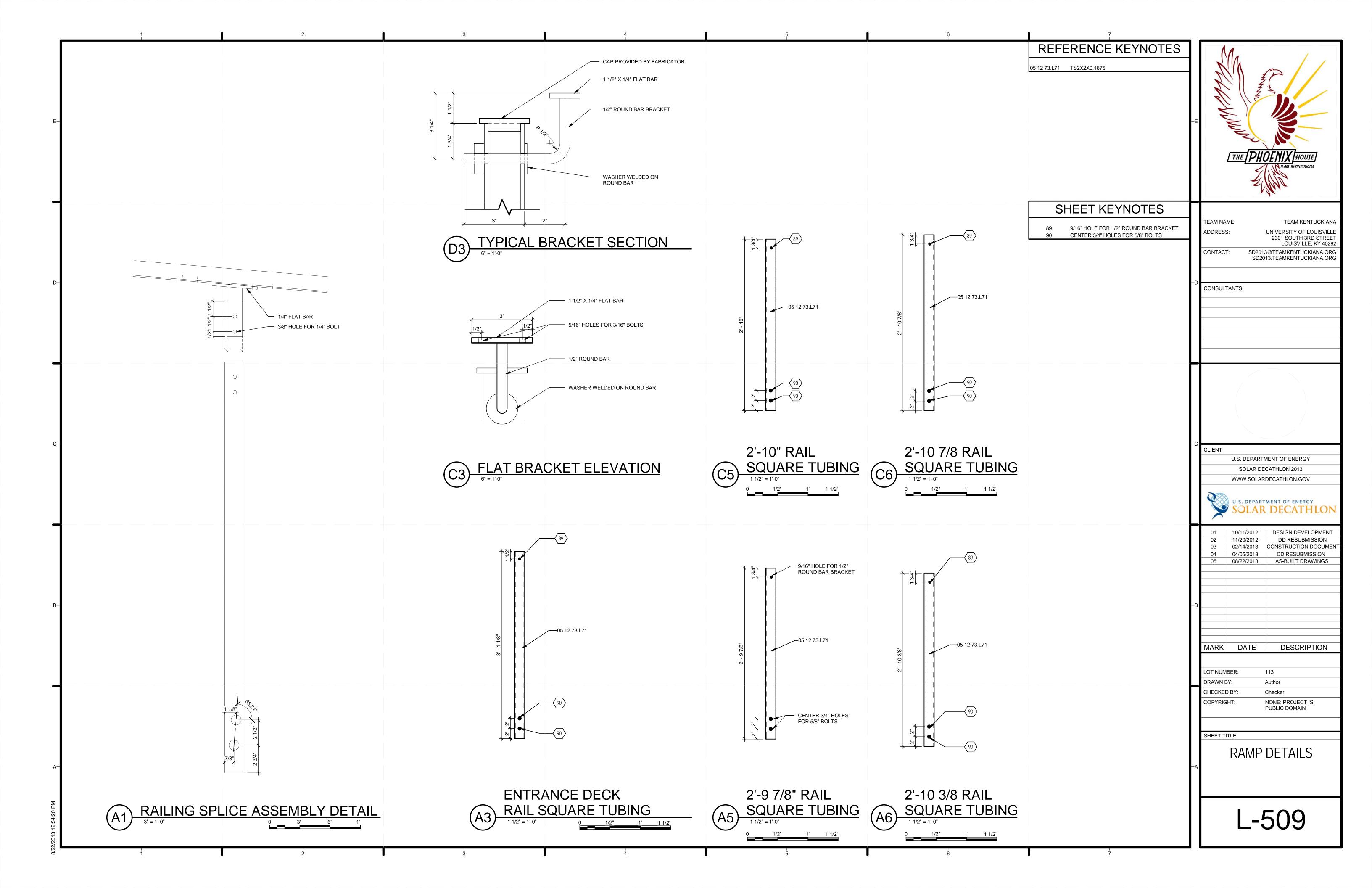


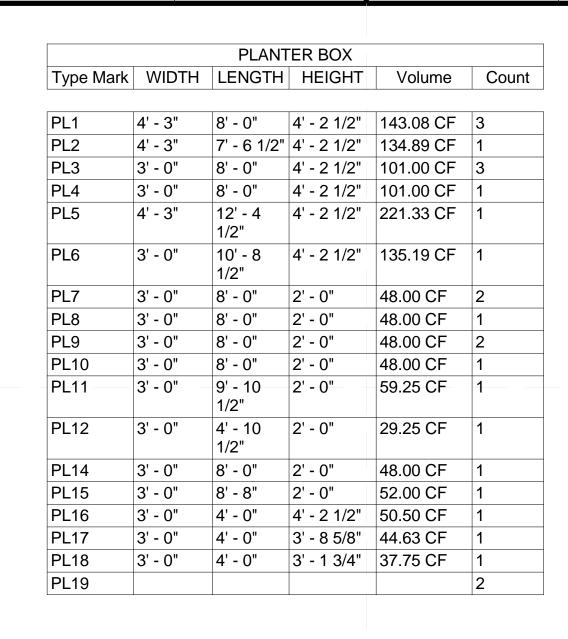












	PLAN	TING SCHEDUL	_E	
		Type		
Type Mark	Family	Comments	Count	Description
LA1	GHOSTLY RED CA FUCHSIA	ZAU - C	28	
LA2	CA WILD GRAPES	VIT - C	18	
LA3	MEXICAN WHORLED MILKWEED	ASC - F	67	
LA4	CANYON PRINCE GIANT WILD RYE	LEY - C	5	
LA5	BUSH MONKEY FLOWER	MIM - L	7	
LA6	BLADDERPOD	ISO - A	17	
LA7	DUNE LUPINE	LUP - C	8	
LA8	GARDEN PEAS	PIS - S	8	
LA9	GREEN BEAN SHRUB	PHA - VB	12	
LA10	GARDEN RADISH	RAP - S	7	
LA11	GARDEN LETTUCE	LAC - S	15	
LA12	GARDEN TOMATO	SOL - L	4	
LA13	CUCUMBER	CUC - S	2	

		TRELLIS FRAMING S	SCHEDULE	
COUNT	TYPE	2x10 LENGTH	2x6 LENGTH	ORDER LENGTH
14	2x6		13' - 1"	14'
18	2x6		5' - 11 1/2"	8'
6	2x6		14' - 0"	14'

MARK	WIDTH x LENGTH	COUNT
DK1	51" x 53"	3
DK2	51" x 96"	21
DK3	51" x 48"	1
DK4	51" x 45.5"	3
DK5	51" x 43.75"	1
DK6	21.25" x 39.5"	1
DK7	51" x 39.5"	1
DK8	21.25" X 96"	1
DK9	21.25" x 20"	1
DK10	51" x 20"	2
DK11	5.5" x 96"	1
DK12	5.5" x 72"	1
DK13-	51" x 72"	3
RDK1	47.75" x 43.25"	1
RDK2	51" x 43.25"	6

8.5" x 43.25" 51" x 48" 17" x 48"

DECK MODULE SCHEDULE

	RDER ENGTH
16 2x6 TRELLIS COLUMN 12' - 0" 12'	



	TEAM NAME:	TEAM KENTUCKIANA
	ADDRESS:	UNIVERSITY OF LOUISVILLE 2301 SOUTH 3RD STREET LOUISVILLE, KY 40292
	CONTACT:	SD2013@TEAMKENTUCKIANA.ORG SD2013.TEAMKENTUCKIANA.ORG

CONSULTANTS

-c		
	CLIENT	
		U.S. DEPARTMENT OF ENERGY
		SOLAR DECATHLON 2013
		WWW.SOLARDECATHLON.GOV

\ \ \ \ \ \ \ \ \ \ \ \ \ \ \ \ \ \ \
U.S. DEPARTMENT OF ENERGY
SOLAR DECATHLON

01	10/11/2012	DESIGN DEVELOPMENT
02	11/20/2012	DD RESUBMISSION
03	02/14/2013	CONSTRUCTION DOCUMENTS
04	04/05/2013	CD RESUBMISSION
05	08/22/2013	AS-BUILT DRAWINGS
MARK	DATE	DESCRIPTION
	02 03 04 05	02 11/20/2012 03 02/14/2013 04 04/05/2013 05 08/22/2013

LOT NUMBER:	113
DRAWN BY:	ZACH KENDALL
CHECKED BY:	JAMIE OWENS
COPYRIGHT:	NONE: PROJECT IS PUBLIC DOMAIN

LANDSCAPE SCHEDULES

L-601

#### **GENERAL NOTES**

THESE GENERAL NOTES ARE TO BE USED AS A SUPPLEMENT TO THE SPECIFICATIONS AND APPLY TO ALL STRUCTURAL COMPONENTS OF THE BUILDING AND FOUNDATION. ANY DISCREPANCIES FOUND AMONG THE DRAWINGS, THE SPECIFICATIONS, THESE GENERAL NOTES AND THE SITE CONDITIONS SHALL BE REPORTED TO THE ENGINEER OF RECORD, WHO SHALL CORRECT SUCH DISCREPANCY IN WRITING. ANY WORK DONE BY THE CONTRACTOR AFTER DISCOVERY OF SUCH DISCREPANCY, BUT PRIOR TO CORRECTION OF SUCH DISCREPANCY, SHALL BE DONE AT THE CONTRACTOR'S RISK. THE CONTRACTOR SHALL VERIFY AND COORDINATE DIMENSIONS AMONG ALL DRAWINGS PRIOR TO PROCEEDING WITH ANY WORK OR FABRICATION. THE CONTRACTOR IS RESPONSIBLE FOR ALL BRACING AND SHORING DURING CONSTRUCTION.

#### <u>CODES</u>

ALL METHODS, MATERIALS, AND WORKMANSHIP SHALL CONFORM TO THE U.S. DEPARTMENT OF ENERGY SOLAR DECATHLON 2013 BUILDING CODE.

ALL REFERENCE TO OTHER CODES AND STANDARDS; (IRC, ACI, ASCE 7, ETC.) SHALL BE FOR THE LATEST OR MOST CURRENT EDITION AVAILABLE.

#### <u>DESIGN</u>

STRUCTURAL DESIGN IS IN ACCORDANCE WITH THE STRUCTURAL PROVISIONS OF THE INTERNATIONAL RESIDENTIAL CODE, 2012 EDITION.

#### **DESIGN LIVE LOADS**

GROUND SNOW LOAD = 20 PSF TOTAL FLOOR DEAD LOAD = 21 PSF FLOOR LIVE LOAD = 50 PSF EGRESS LIVE LOAD = 100 PSF PAVEMENT BEARING = 6000 PSF

#### WOOD FRAMING LUMBER GRADING

MOISTURE CONTENT SHALL BE 19% MAXIMUM. LOAD BEARING AND EXTERIOR STUDS AND PLATES SHALL BE OF GRADE SOUTHERN PINE #2 OR BETTER, UNLESS NOTED OTHERWISE. JOISTS AND HEADERS SHALL BE OF GRADE SOUTHERN PINE #2 OR BETTER, UNLESS NOTED OTHERWISE. PLYWOOD SHEATHING SHALL BE APA GRADE TRADEMARK PLYWOOD WITH NOMINAL THICKNESS AS SHOWN ON DRAWINGS. ROOF AND FLOOR SHEATHING SHALL BE NAILED WITH 8D COMMON NAILS AT 6" O/C. ALONG EDGES AND AT 10" O/C. ALONG INTERMEDIATE FRAMING MEMBERS, UNLESS NOTED OTHERWISE. BOUNDARY NAILING TO BE 8D COMMON NAILS AT 6" O/C., UNLESS NOTED OTHERWISE. ROOF AND FLOOR SHEATHING NAILING AT WALLS SHALL BE THE SAME AS SHEAR WALL NAILING. ALL FLOOR, ROOF, AND SHEAR WALLS REQUIRE 4' X 8' STRUCT I SHEATHING. AT EDGES OF DIAPHRAGMS WHERE PLYWOOD SHEETS MAY BE LESS THAN 24", PLYWOOD SHEETS SHALL BE FULLY BLOCKED AROUND ENTIRE PIECE AND NAILED WITH 8D COMMON NAILS AT 6" O/C UNLESS NOTED OTHERWISE.

WOOD FRAMING DETAILS, NOT SHOWN OTHERWISE, SHALL BE CONSTRUCTED TO THE MINIMUM STANDARDS OF THE IRC AND SHALL CONFORM TO TABLE 602.3(1) FASTENING SCHEDULE OF THE IRC.

NOTATIONS ON DRAWINGS RELATING TO FRAMING CLIPS, JOIST HANGER AND OTHER CONNECTING DEVICES REFER TO CATALOG NUMBERS MANUFACTURED BY SIMPSON STRONG TIE COMPANY, SAN LEANDRO CA. ALL SIMPSON HANGERS USED IN EXTERIOR APPLICATIONS SHALL BE PROVIDED WITH "Z-MAX" GALVANIZING, WHEN AVAILABLE, OR SHALL BE "HOT DIPPED GALVANIZED." STAINLESS STEEL NAILS SHALL BE PROVIDED FOR ALL SIMPSON HANGERS USED IN ALL EXTERIOR APPLICATIONS. THE FOLLOWING STAINLESS STEEL NAILS, AS MANUFACTURED BY SIMPSON, SHALL BE PROVIDED; 8D = SS8D, 10D = SS10D, 16D = SS16D. EQUIVALENT DEVICES BY OTHER MANUFACTURERS MAY BE SUBSTITUTED PROVIDED THEY HAVE ICBO APPROVAL FOR EQUAL LOAD CAPACITY.

# PRESSURE TREATED WOOD PRESERVATIVE TREATMENT

ALL LUMBER AND PLYWOOD REQUIRED TO BE PRESERVATIVE TREATED SHALL BE PRESSURE TREATED IN ACCORDANCE WITH IRC SECTION R317 TO BEAR THE FDN GRADE MARK. EACH PIECE OF TREATED LUMBER AND PLYWOOD SHALL BEAR AN APPROVED QUALITY MARK OR THAT OF AN APPROVED INSPECTION AGENCY WHICH MAINTAINS CONTINUING SUPERVISION, TESTING AND INSPECTION OVER THE QUALITY OF THE PRODUCT, AS DESCRIBED IN THE IRC STANDARDS, AND SHALL BE IDENTIFIED AS REQUIRED BY THESE STANDARDS. WHERE FDN LUMBER IS CUT OR DRILLED AFTER TREATMENT, THE CUT SURFACE SHALL BE FIELD TREATED WITH APPROVED PRESERVATIVES BY REPEATED BRUSHING, DIPPING OR SOAKING UNTIL THE WOOD ABSORBS NO MORE

ALL MANUFACTURED LUMBER AND STRUCTURAL INSULATED PANELS (HEREAFTER SIPS) TO BE INSTALLED PER MANUFACTURERS INSTALLATION GUIDELINES. SIPS AND WOOD JOISTS ARE ALTERNATE MATERIALS AND METHODS THAT COMPLY WITH IRC SECTION R104.11 AND CC2.6.

# SECTIONS AND DETAILS

SECTIONS AND DETAILS SHOWING REINFORCING, BOLTS, FRAMING MEMBERS, AND CONNECTIONS ARE INTENDED TO ILLUSTRATE SPECIFIC DETAILS. NO ATTEMPT HAS BEEN MADE TO SHOW ALL ELEMENTS PASSING THROUGH A SPECIFIC SECTION OR DETAIL. CONSTRUCTION DETAILS NOT SPECIFICALLY SHOWN ON THE DRAWINGS SHALL FOLLOW SIMILAR DETAILS OF SECTIONS TO HIS PROJECT AS APPROVED BY THE ARCHITECT/ ENGINEER OF RECORD.

# SHOP DRAWINGS


SUBMIT SHOP DRAWINGS TO THE ARCHITECT/ENGINEER OF RECORD FOR THE FOLLOWING: -MANUFACTURED WOOD TRUSSES -MANUFACTURED WOOD BEAMS AND COLUMNS

# **MISCELLANEOUS**

VERIFY ALL DIMENSIONS AND CONDITIONS IN THE FIELD.

VERIFY SIZE AND LOCATIONS OF ALL OPENINGS IN THE ROOF AND WALLS.

REFER TO ARCHITECTURAL, MECHANICAL AND ELECTRICAL DRAWINGS FOR ALL DIMENSIONS NOT SHOWN, FOR SIZE AND POSITION OF OPENINGS, BREAKS IN STRUCTURAL MEMBERS DUE TO ARCHITECTURAL TREATMENT, ETC.



TEAM NAME: TEAM KENTUCKIANA ADDRESS: UNIVERISTY OF LOUISVILLE 2301 SOUTH 3RD STREET LOUISVILLE, KY 40292 CONTACT: UOFLSOLARDECATHLON@GMAIL.COM WWW.SD2013.TEAMKENTUCKIANA.ORG CONSULTANTS



U.S. DEPARTMENT OF ENERGY SOLAR DECATHLON 2013 WWW.SOLARDECATHLON.GOV



10/11/2012

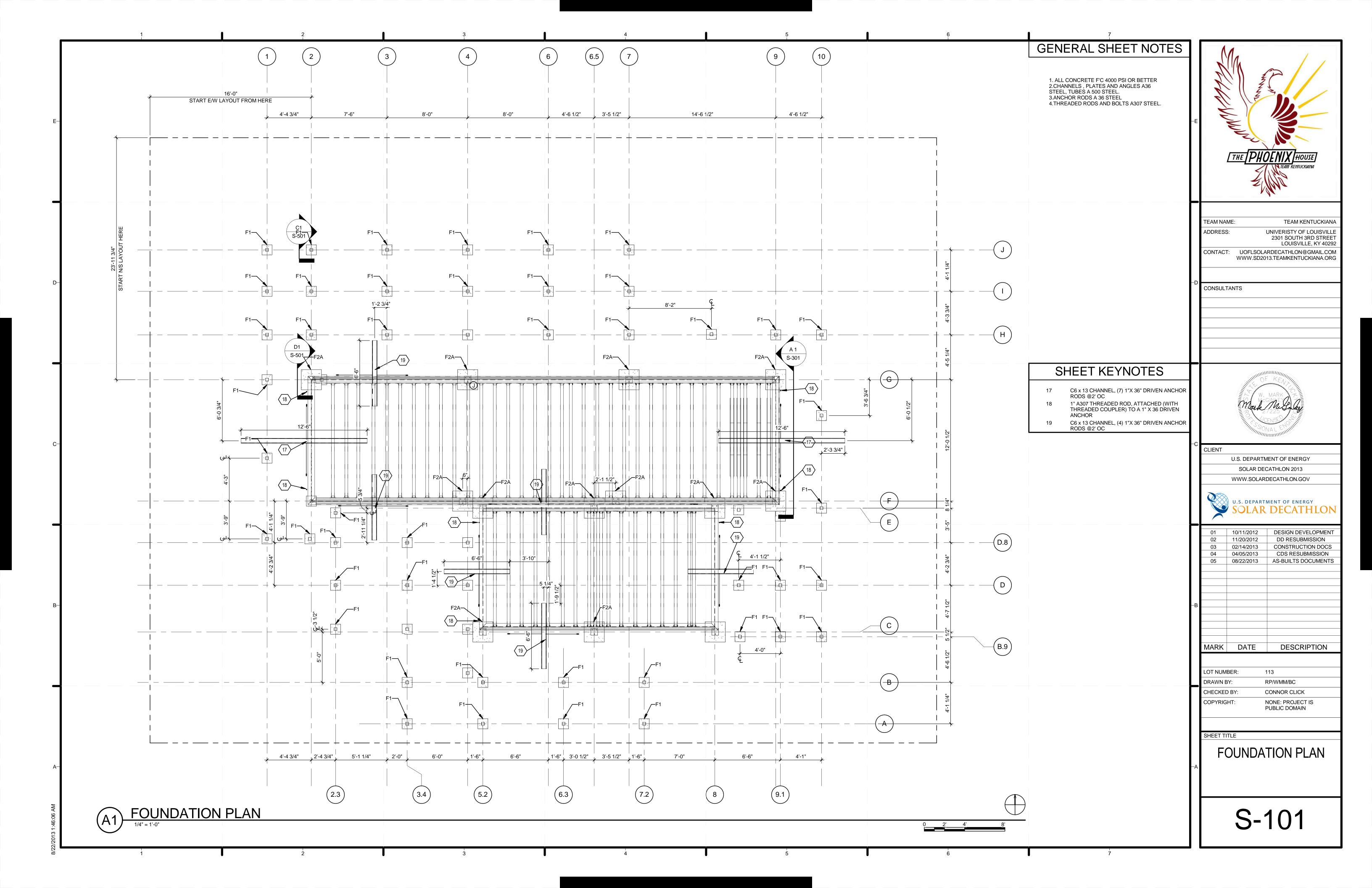
02 11/20/2012

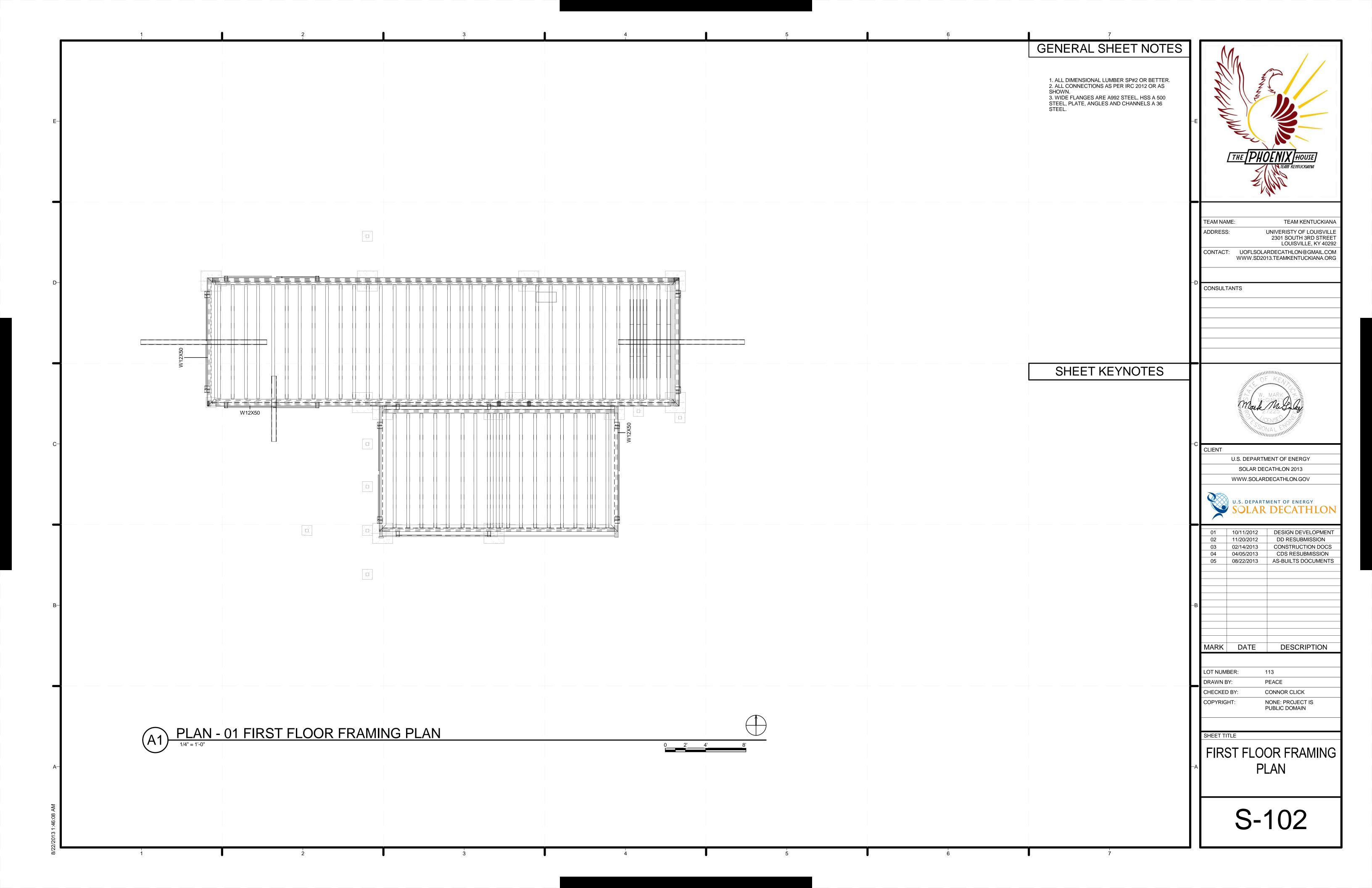
DESIGN DEVELOPMENT

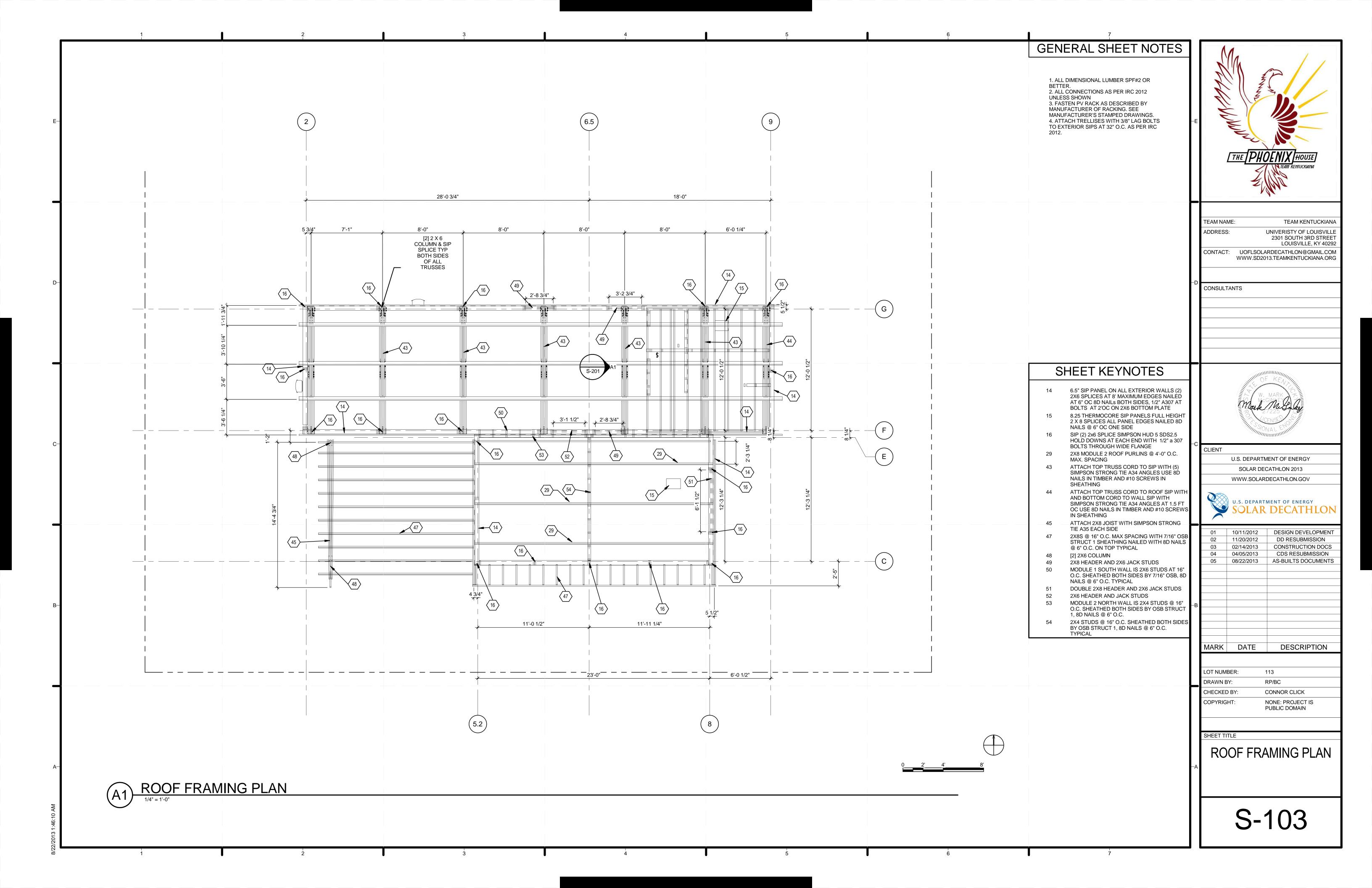
DD RESUBMISSION

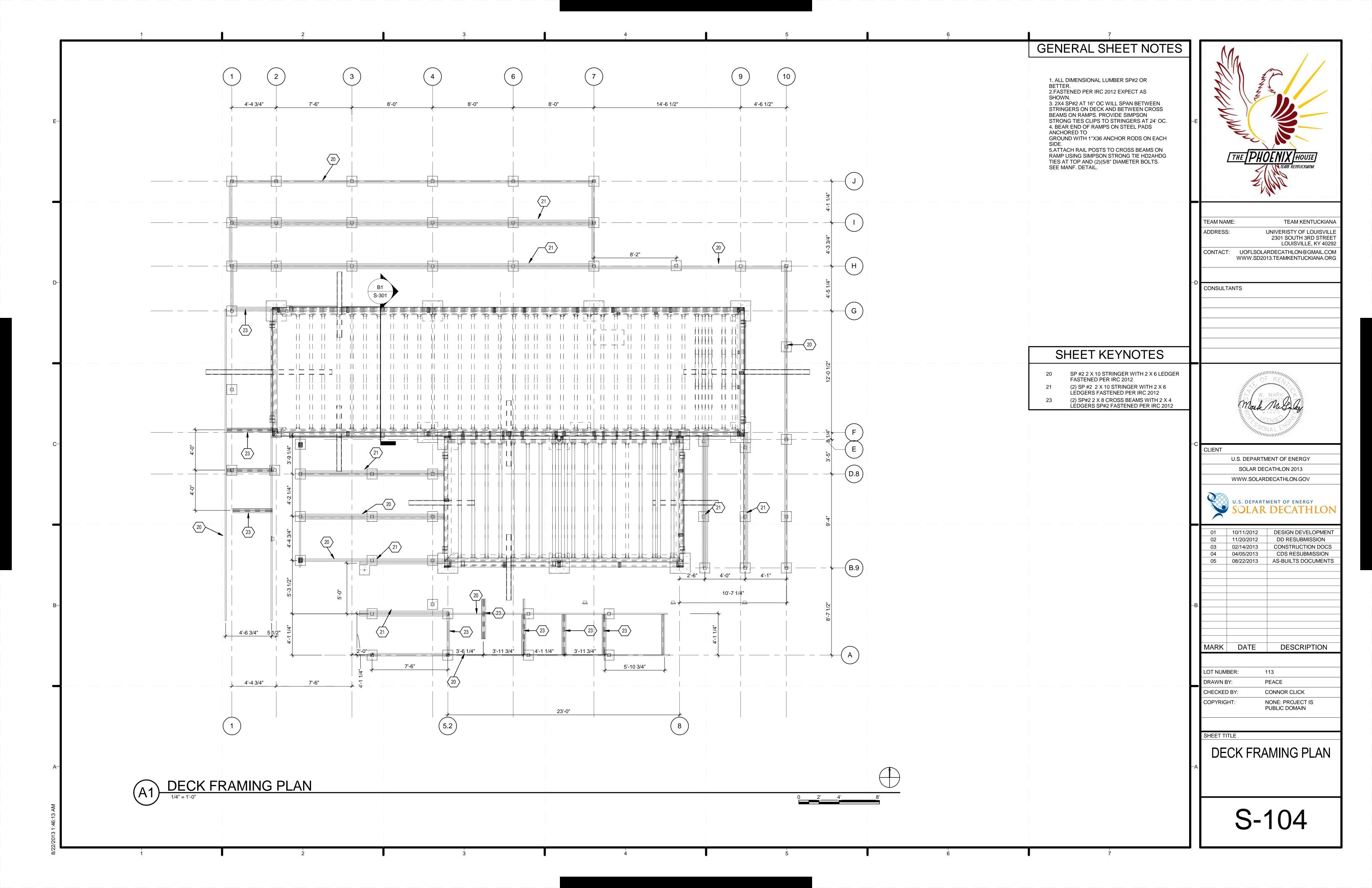
CONSTRUCTION DOCS 03 CDS RESUBMISSION 04/05/2013 AS-BUILTS DOCUMENTS 05 08/22/2013 MARK DATE DESCRIPTION LOT NUMBER: 113 DRAWN BY: PEACE CHECKED BY: CONNOR CLICK COPYRIGHT: NONE: PROJECT IS PUBLIC DOMAIN

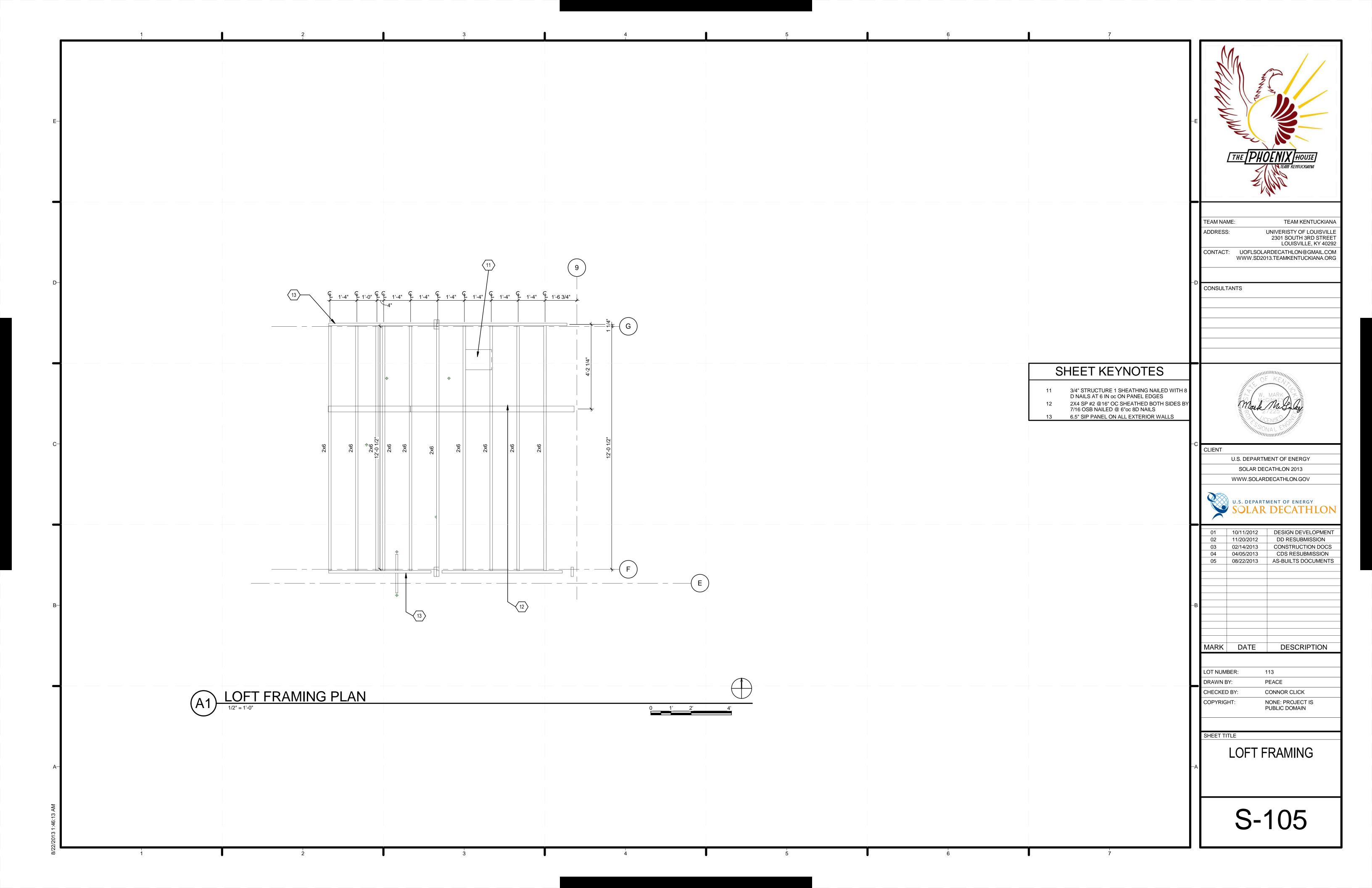
STRUCTURAL NOTES AND SYMBOLS

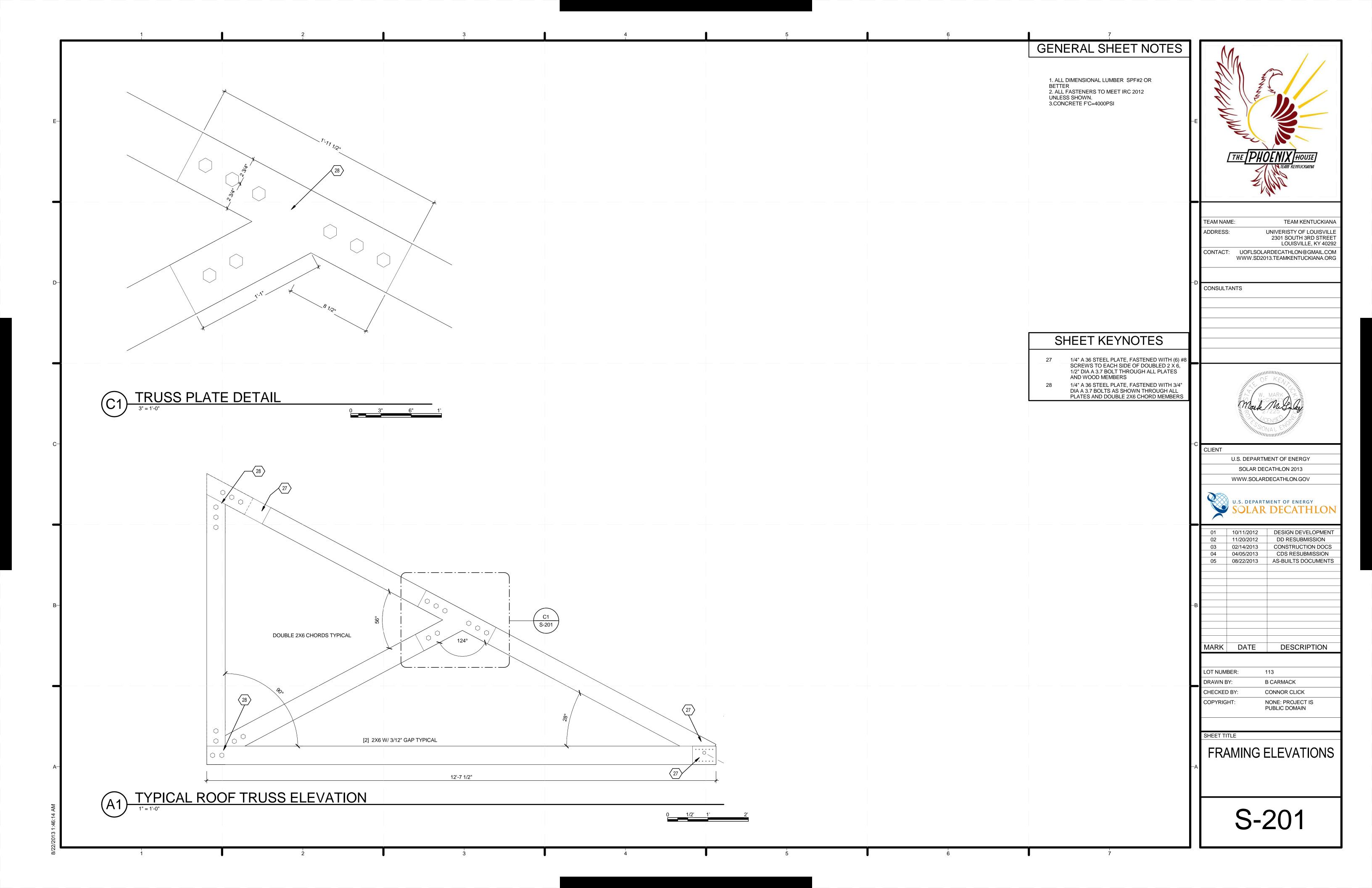


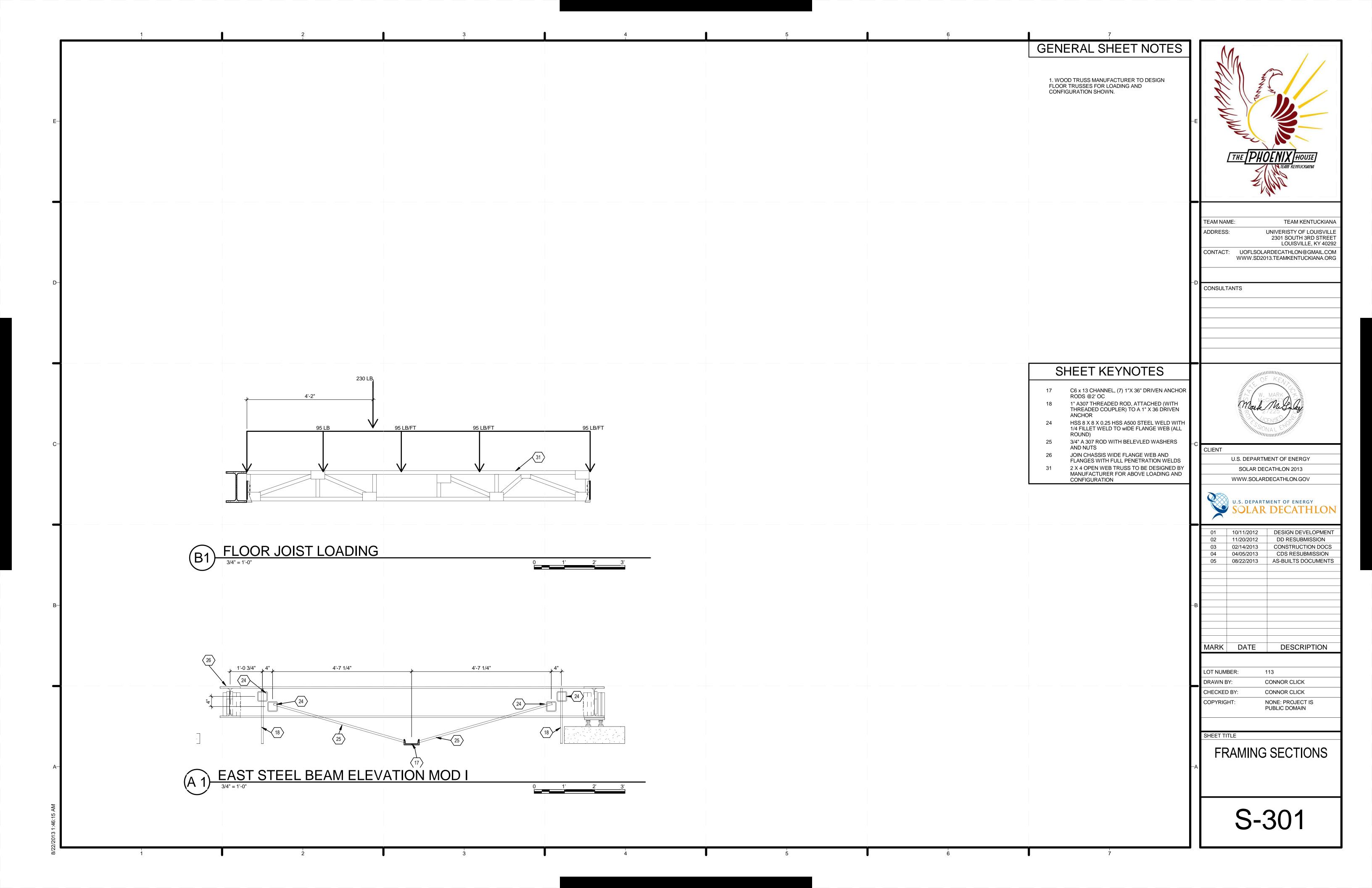


















## **GENERAL NOTES**

- ALTHOUGH EVERY EFFORT HAS BEEN MADE IN PREPARING THESE PLANS AND CHECKING THEM FOR ACCURACY, IT IS THE CONTRACTOR'S RESPONSIBILITY TO VERIFY THE ACCURACY OF ALL DETAILS AND DIMENSIONS.
- THESE DRAWINGS ARE INTENDED TO CONFORM TO GENERALLY ACCEPTED BUILDING PRACTICES; HOWEVER, STATE AND LOCAL CODES VARY WIDELY AND ALL FEDERAL, STATE, AND LOCAL CODES, ORDINANCES, REGULATIONS, ETC. SHALL BE CONSIDERED AS PART OF THE SPECIFICATIONS OF THIS BUILDING, AND SHALL TAKE PRECEDENCE OVER ANYTHING SHOWN, DESCRIBED, OR IMPLIED. IT IS THE CONTRACTOR'S RESPONSIBILITY TO VERIFY THAT ALL APPLICABLE BUILDING CODE REQUIREMENTS ARE BEING MET. THE DESIGNER SHALL NOT BE HELD
- THIS PLAN, AND ALL DRAWINGS AND SPECIFICATIONS RELATED THERETO, IS LIMITED TO A SPECIFIC PROJECT OF THE PURCHASER AND FOR THE CONSTRUCTION OF ONE BUILDING. ANY RE-USE OF SAID PLANS IS PROHIBITED WITHOUT SPECIFIC WRITTEN PERMISSION OF OWNER AND DESIGNER.
- THESE DRAWINGS INDICATE THE GENERAL SCOPE OF THE PROJECT IN TERMS OF ARCHITECTURAL DESIGN CONCEPT, INCLUDING THE BUILDING, THE MAJOR ARCHITECTURAL ELEMENTS AND THE TYPE OF STRUCTURAL SYSTEM. STRUCTURAL INTEGRITY OF THIS BUILDING IS SUBJECT TO REVIEW BY A QUALIFIED STRUCTURAL ENGINEER.
- AS SCOPE DOCUMENTS, THESE DRAWINGS DO NOT NECESSARILY INDICATE OR DESCRIBE ALL WORK REQUIRED FOR FULL PERFORMANCE AND COMPLETION OF THE REQUIREMENTS FOR CONSTRUCTION.
- CONTRACTOR SHALL FURNISH ALL ITEMS REQUIRED FOR THE PROPER EXECUTION AND COMPLETION OF THE WORK, VERIFY ALL EXISTING CONDITIONS PRIOR TO THE START OF CONSTRUCTION, AND NOTIFY THE DESIGNER IMMEDIATELY OF ANY CONFLICTS OR CONDITIONS WHICH

### **DIMENSIONING**

- DO NOT SCALE DRAWINGS, USE ONLY THE PRINTED DIMENSIONS
- ALL DIMENSIONS ARE TAKEN FROM/TO ROUGH STUDS OF A DIMENSION OF EITHER 5 1/2" (2x6 STUDS), 3 1/2" (2x4 STUDS) OR TO THE OUTSIDE OF THE STRUCTURAL INSULATED PANEL SYSTEMS (SIPS)
- ALL DIMENSIONS SHALL BE VERIFIED IN THE FIELD BEFORE PROCEEDING WITH THE WORK. THE DESIGNER SHALL BE NOTIFIED OF ANY DISCREPANCIES VERIFY WITH THE WINDOW MANUFACTURER ALL WINDOW SIZES AND APPLICABLE EGRESS REQUIREMENTS.
- DOOR OPENINGS ARE GENERALLY DIMENSIONED TO CENTERLINE OF OPENING. DOOR OPENINGS THAT ARE NOT DIMENSIONALLY LOCATED ARE TO BE CENTERED BETWEEN WALLS OR POSITIONED WITH ONE JAMB AGAINST AN ADJACENT WALL OR COLUMN AS SHOWN ON THE PLANS
- ALL DIMENSIONS SHALL BE VERIFIED AND COORDINATED WITH THE WORK OF ALL TRADES IN THE EVENT OF DIMENSIONAL DISCREPANCIES IN THE PLANS, THE FLOOR PLANS SHALL GOVERN.

## **STRUCTURAL**

A. CONTRACTOR SHALL VERIFY ALL BEAM AND HEADER SIZES FOR CODE COMPLIANCE.

## **INSULATION**

- WHETHER SPECIFICALLY SHOWN, OR NOT, PROVIDE INSULATION WITH VAPOR BARRIER BETWEEN ALL EXTERIOR AND INTERIOR HEATED SPACES TO MAINTAIN DESIGN U VALUES.
- ALL JOINTS AND PENETRATIONS IN INSULATION BARRIER SHALL BE FULLY BUTTED/SEALED WITH ADHESIVE/SEALANT TO PROVIDE A CONTINUOUS AIR/VAPOR TIGHT INSTALLATION.

- GENERAL CONTRACTOR TO COORDINATE ALL MECHANICAL AND ELECTRICAL FLOOR, ROOF AND WALL SLEEVES AND ALL MECHANICAL SHAFTS AND OPENINGS WITH MECHANICAL, PLUMBING, FIRE PROTECTION, ELECTRICAL, STRUCTURAL AND ARCHITECTURAL DRAWINGS AND NOTIFY THE ARCHITECT OF ANY DISCREPANCIES. GENERAL CONTRACTOR SHALL PROVIDE SLEEVES AND FLOOR AND ROOF OPENINGS AS REQUIRED TO ALLOW INSTALLATION OF ALL DUCTS AND PIPING AS SHOWN ON THE MECHANICAL AND ELECTRICAL DRAWINGS.
- CONTRACTOR SHALL VERIFY ALL MECHANICAL AND ELECTRICAL REQUIREMENTS AND CLEARANCES. CONTRACTOR SHALL VERIFY ALL FLOOR AND ROOF BEARING LOCATIONS. DUE TO COORDINATION WITH FRAMING AND MECHANICAL INSTALLATIONS. FINAL DIMENSIONS MAY VARY SLIGHTLY FROM DIMENSIONS AS SHOWN ON CONSTRUCTION DRAWINGS.

- THE EXTERIOR WALL AS SHOWN SHALL BE A COMPLETE SYSTEM INCLUDING ALL STIFFENERS, FASTENERS, SEALANTS, JOINING MISCELLANEOUS PIECES AND MATERIAL THICKNESS AS REQUIRED TO FORM A WATERTIGHT ENCLOSURE.
- DETAILS NOT SHOWN ARE SIMILAR IN CHARACTER TO THOSE DETAILED.
- ALL DETAILS ARE TO BE COORDINATED WITH THE STRUCTURAL FRAMING AND OTHER BUILDING COMPONENTS INCLUDING ROOFING, EXTERIOR-CLADDING ITEMS, GLAZING, INTERIOR FINISH AND OTHER RELATED BUILDING COMPONENTS
- ALL SEALANT JOINTS SHALL BE SIDED SUCH THAT THEY WILL BE WITHIN THE SIZE RANGE RECOMMENDED BY THE SEALANT MANUFACTURER VERIFY OR GUARANTEE ALL CLEAR OPENINGS FOR LOUVERS AND WINDOW INSTALLATION.
- ALL SILLS, WINDOW HEADS, AND SHELF ANGLES SHALL HAVE FLASHING EXTENDED TO THE OUTSIDE OF THE WALL WHETHER OR NOT SHOWN ON THE DRAWINGS.

## MISCELLANEOUS NOTES

- PROVIDE ACCESS PANELS AS REQUIRED BY APPLICABLE CODES AND AS REQUIRED FOR ACCESS OR MAINTENANCE OF MECHANICAL AND ELECTRICAL EQUIPMENT INCLUDING JUNCTION BOXES. ALL ACCESS PANELS LOCATIONS SHALL BE REVIEWED WITH THE ARCHITECT PRIOR TO
- WHERE DISCREPANCIES EXIST BETWEEN THE DRAWINGS OF THE VARIOUS TRADES, CONSULT THE ARCHITECT BEFORE PROCEEDING WITH WORK. WHETHER OR NOT EXPLICITLY INDICATED, ALL GLAZING SHALL BE SAFETY GLAZED WHEN WITHIN 18" OF THE FLOOR OR WITHIN 3'-0" HORIZONTAL DISTANCE FROM ANY DOOR. A CERTIFICATE MUST ACCOMPANY ALL GLAZING PRODUCTS STATING THAT THE PRODUCTS CONFORM WITH
- APPLICABLE CONSUMER PRODUCT SAFETY STANDARDS.
- UNLESS OTHERWISE NOTED, ALL EXTERIOR EXPOSED METAL SHALL BE GALVANIZED AND PAINTED
- ALL EXTERIOR JOINTS AROUND WINDOW AND DOOR FRAMES, BETWEEN WALLS AND FOUNDATION, BETWEEN WALL PANEL, AT PENETRATION OF UTILITIES THROUGH THE ENVELOPE, SHALL BE SEALED, CAULKED OR WEATHER-STRIPPED TO PREVENT
- ALL REFUSE AND DEBRIS SHALL BE REMOVED FROM THE SITE AND LEGALLY DISPOSED OF BY THE CONTRACTOR
- THE CONTRACTOR ALONG SHALL BE RESPONSIBLE FOR THE SAFETY AND ADEQUACY OF HIS PLANT, APPLIANCES, METHODS AND FOR DAMAGE WHICH MAY RESULT FROM THEIR IMPROPER REMOVAL, CONSTRUCTION, MAINTENANCE OR OPERATION. HE SHALL ERECT AND PROPERLY MAINTAIN AT ALL TIMES AS REQUIRED BY THE CONDITIONS AND PROGRESS OF THE WORK, PROPER SAFEGUARDS FOR THE PROTECTION OF WORKMEN, OWNER, AND OWNERS PROPERTY, AND SHALL POST DANGER WARNINGS AGAINST HAZARDS CREATED BY CONSTRUCTION
- INSPECTION BY CONTRACTOR: THE CONTRACTOR ACKNOWLEDGES AND AGREES THAT HE HAS INVISIBLE, INDELEGABLE AND CONTRACTUAL OBLIGATION TO THE OWNER TO MAKE HIS OWN INSPECTIONS ON HIS OWN WORK AT THE STAGES OF CONSTRUCTION, AND SHALL SUPERVISE AND SUPERINTEND PERFORMANCE OF WORK IN SUCH MANNER AS TO ENABLE HIM TO CONFIRM, CERTIFY AND CORROBORATE AT ALL TIMES THAT ALL WORK HAS BEEN EXECUTED ACCORDING TO THE CONTRACT DOCUMENT
- THE CONTRACTOR SHALL SUPPLY ALL LABOR, TRANSPORTATION, APPARATUS, SCAFFOLDING, AND EVERYTHING PROPERLY INCIDENTAL THERETO AS STATED IN THE CONTRACT DOCUMENTS OR REASONABLY IMPLIED THEREFROM. ALL PARTS MUST BE COORDINATED, COMPLETE, READY TO OPERATE AND DELIVERED TO THE OWNER IN NEW CONDITION
- CONTRACTOR'S WARRANTY: THE CONTRACTOR WARRANTS THAT HE IS FAMILIAR WITH THE CODES AND REGULATIONS APPLICABLE TO THE WORK AND THAT HE HAS THE SKILL, KNOWLEDGE, COMPETENCE, ORGANIZATION AND PLANT TO EXECUTE THE WORK PROMPTLY AND EFFICIENTLY IN COMPLIANCE WITH THE REQUIREMENTS OF THE CONTRACT DOCUMENTS, INCLUDING THE TIME SCHEDULE.
- THE OWNER WILL NOT ACCEPT REQUESTS FOR EXTRA WORK CONDITIONS WHICH CAN BE REASONABLY ASCERTAINED FROM THE DRAWINGS AND SPECIFICATIONS.
- ASBESTOS CONTAINING MATERIALS MAY NOT BE USED ON THIS PROJECT LEAD-CONTAINING PAINT MAY NOT BE USED ON THIS PROJECT.
- SUBCONTRACTORS FOR EACH TRADE ARE ADVISED THAT INFORMATION PERTINENT TO THEIR WORK MAY OCCUR IN OTHER PORTIONS OF THE CONTRACT DOCUMENTS. ALL SHEETS AND NOTES TO BE REVIEWED.
- THE STRUCTURAL, MECHANICAL, ELECTRICAL AND PLUMBING DRAWINGS ARE OF EQUAL IMPORTANCE WITH THE ARCHITECTURAL DRAWINGS IN DEFINING THE WORK OF THE CONTRACT DOCUMENTS. SHOULD THERE BE A DISCREPANCY BETWEEN THE ARCHITECTURAL DRAWINGS IN DEFINING THE WORK OF THE CONTRACT DOCUMENTS. AND THE ENGINEERING DRAWINGS THAT WOULD CAUSE AN IMPROPER INSTALLATION, IT SHALL BE BROUGHT TO THE ARCHITECTS ATTENTION FOR CLARIFICATION OF SAID WORK. ANY WORK INSTALLED IN CONFLICT WITH THE ARCHITECTURAL DRAWINGS SHALL BE CORRECTED BY THE CONTRACTOR AT HIS EXPENSE.
- THE CONTRACTOR SHALL BE RESPONSIBLE FOR THE ACCURATE PLACEMENT OF BUILDINGS ON THE SITE. NOTES ON DRAWINGS SHALL APPLY TO ALL SIMILAR CONDITIONS WHETHER REPEATED OR NOT. DETAILS NOT SHOWN ARE SIMILAR IN CHARACTER TO THOSE SHOWN.
- THE CONTRACTOR SHALL VISIT THE SITE AND BE KNOWLEDGEABLE OF CONDITIONS THEREON. PRIOR TO SUBMITTING A BID HE SHALL INVESTIGATE, VERIFY AND BE RESPONSIBLE FOR ALL CONDITIONS OF THE PROJECT AND SHALL NOTIFY THE OWNER OF ANY CONDITIONS

REQUIRING MODIFICATION BEFORE PROCEEDING WITH THE WORK



	TEAM NAME:	TEAM KENTUCKIANA				
	ADDRESS:	UNIVERSITY OF LOUISVILLE 2301 SOUTH 3RD STREET LOUISVILLE, KY 40292				
	CONTACT:	SD2013@TEAMKENTUCKIANA.ORG SD2013.TEAMKENTUCKIANA.ORG				

CONSULTANTS

U.S. DEPARTMENT OF ENERGY **SOLAR DECATHLON 2013** WWW.SOLARDECATHLON.GOV

11/20/2012

04/05/2013



10/11/2012 DESIGN DEVELOPMENT

02/14/2013 CONSTRUCTION DOCUMEN

DD RESUBMISSION

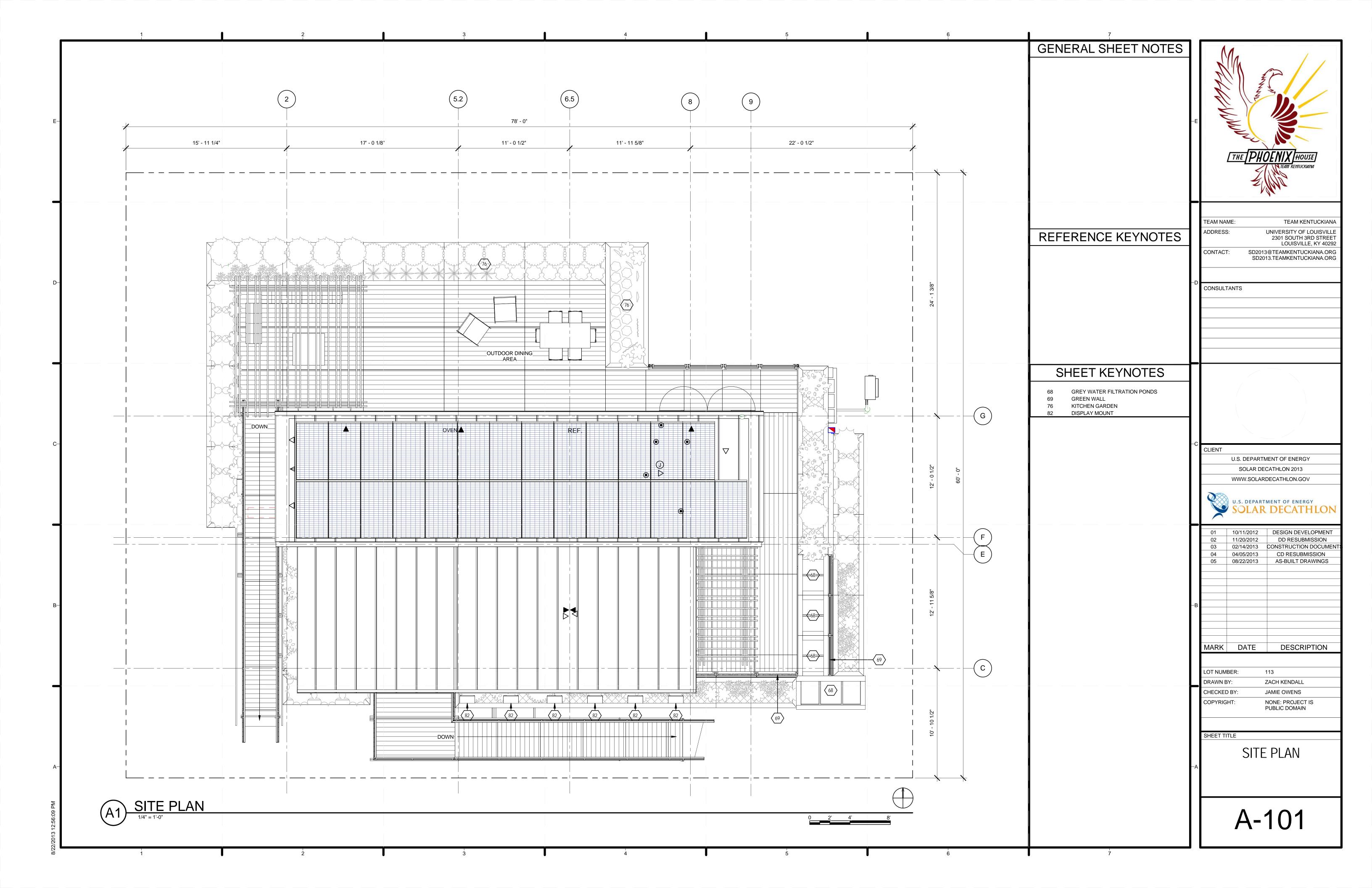
CD RESUBMISSION

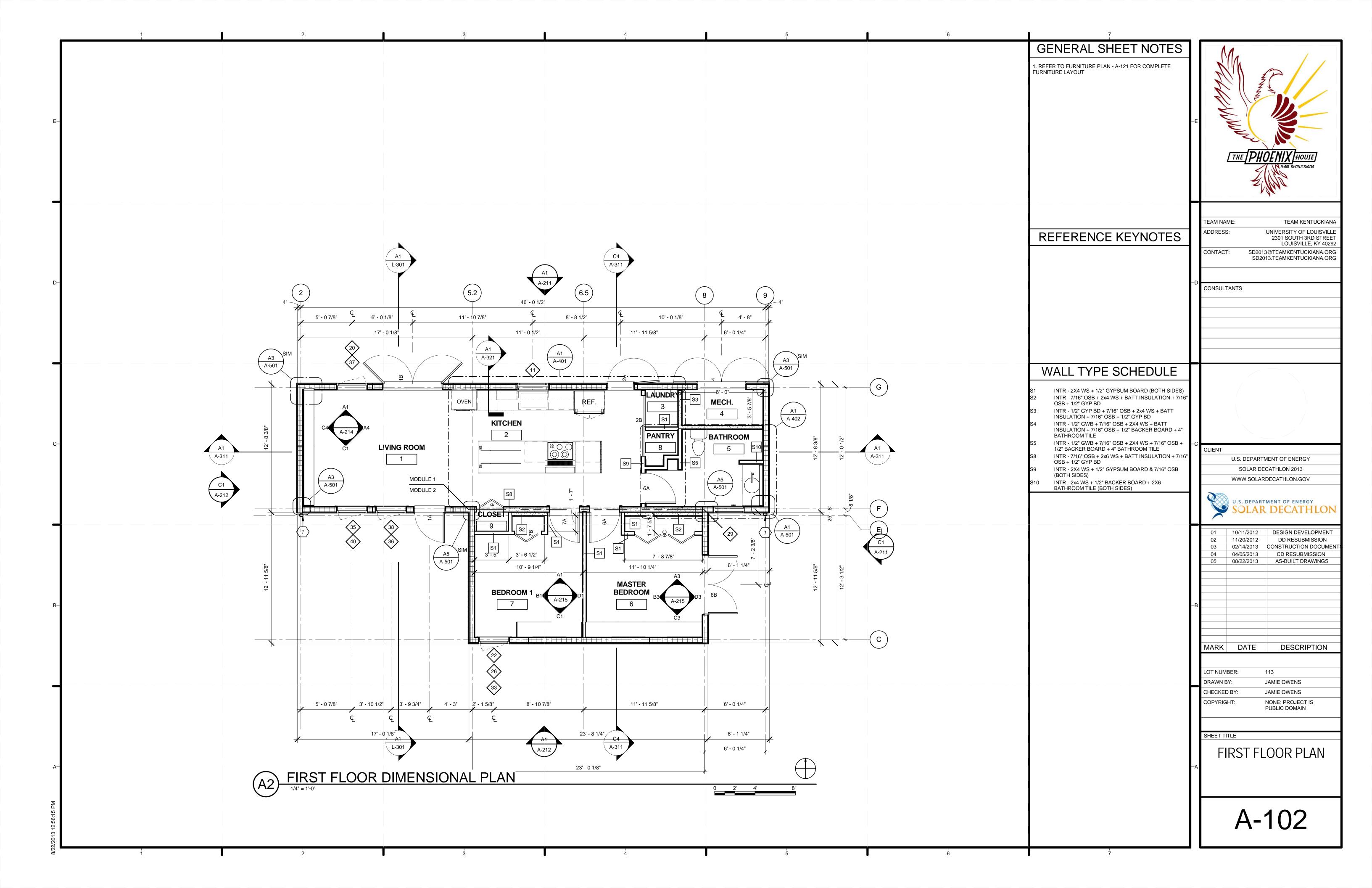
05 08/22/2013 AS-BUILT DRAWINGS MARK DATE DESCRIPTION LOT NUMBER: 113

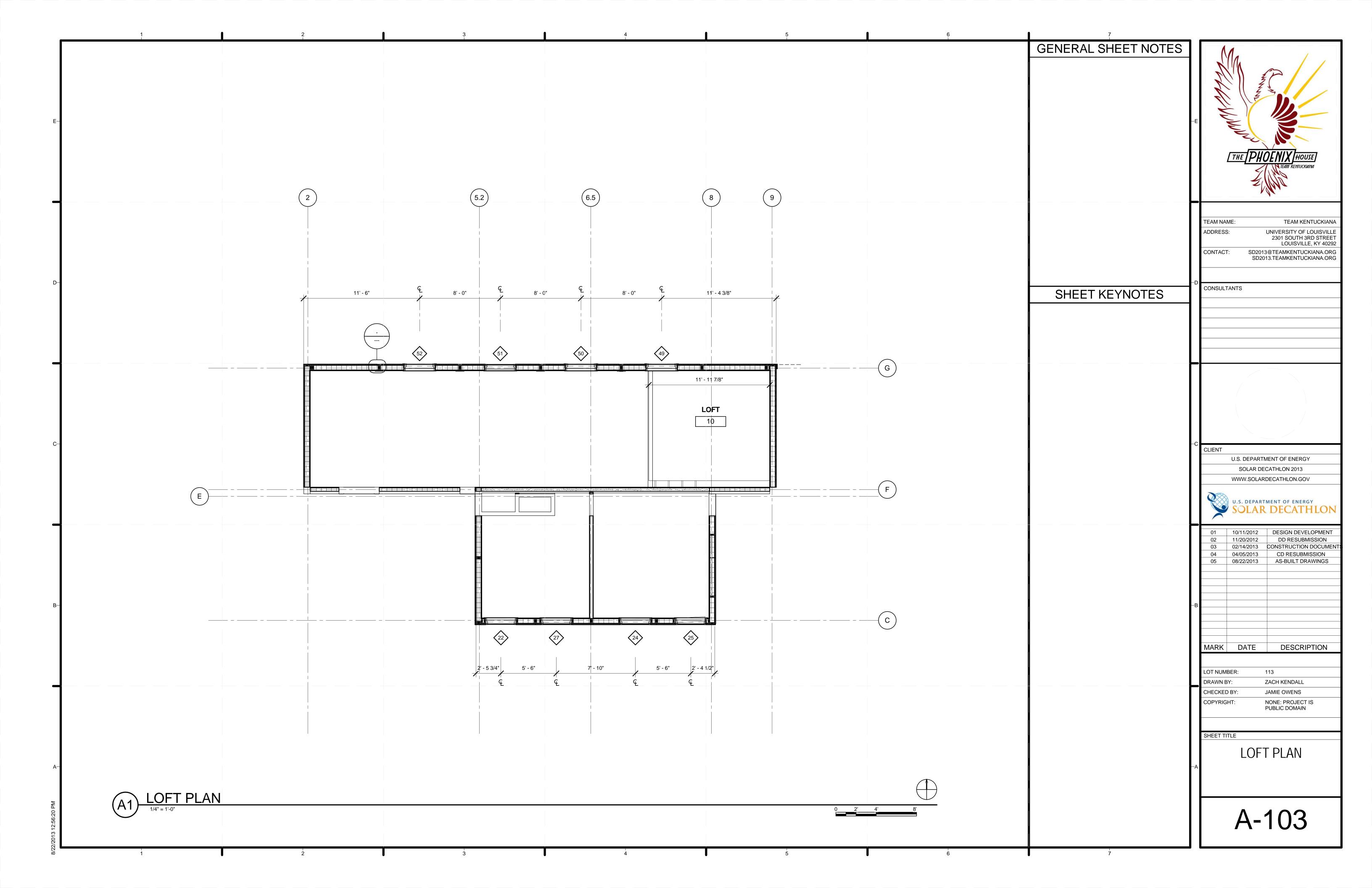
JAMIE OWENS DRAWN BY: JAMIE OWENS CHECKED BY COPYRIGHT: NONE: PROJECT IS PUBLIC DOMAIN

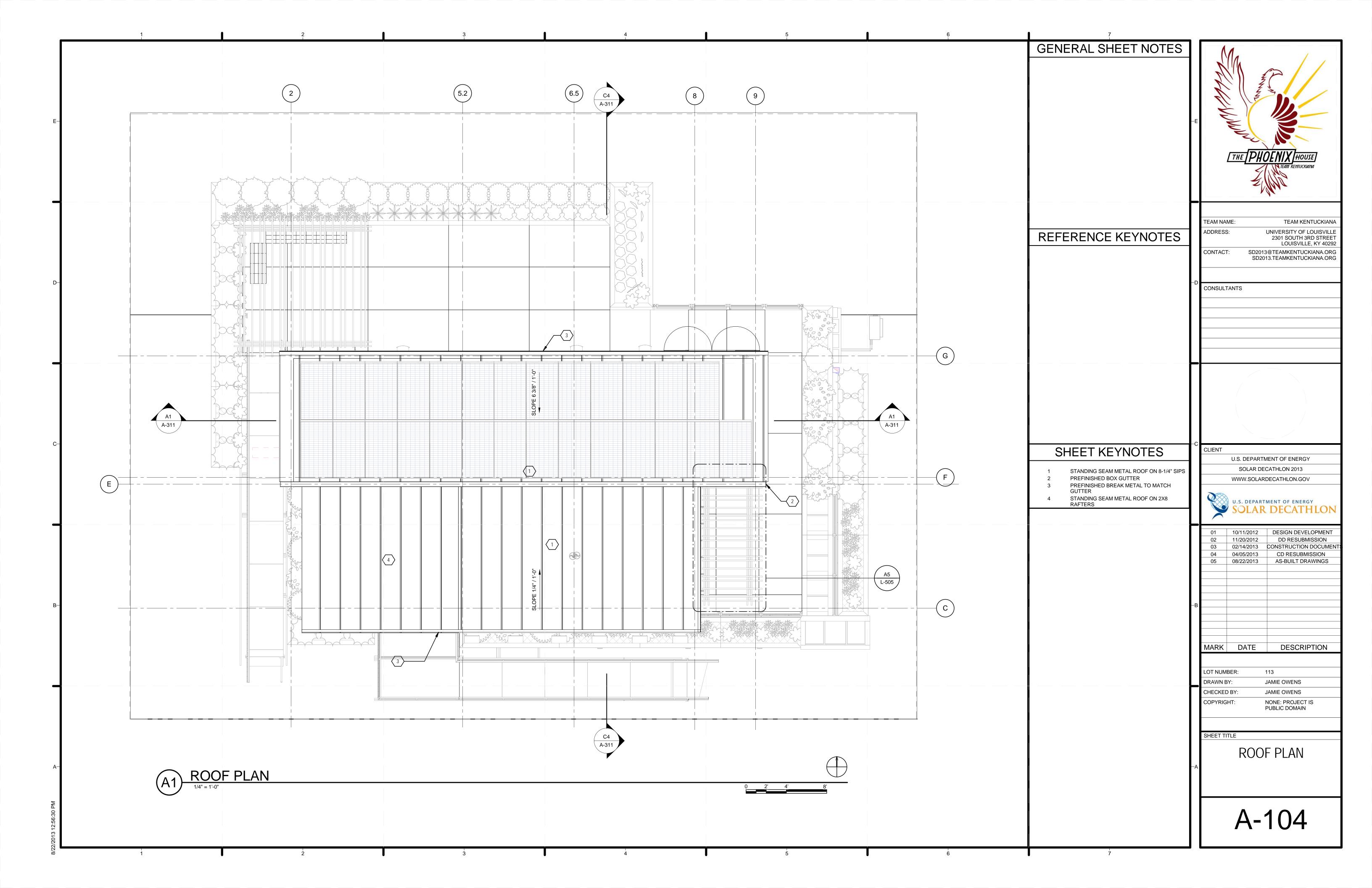
ARCHITECTURAL SYMBOLS AND NOTES

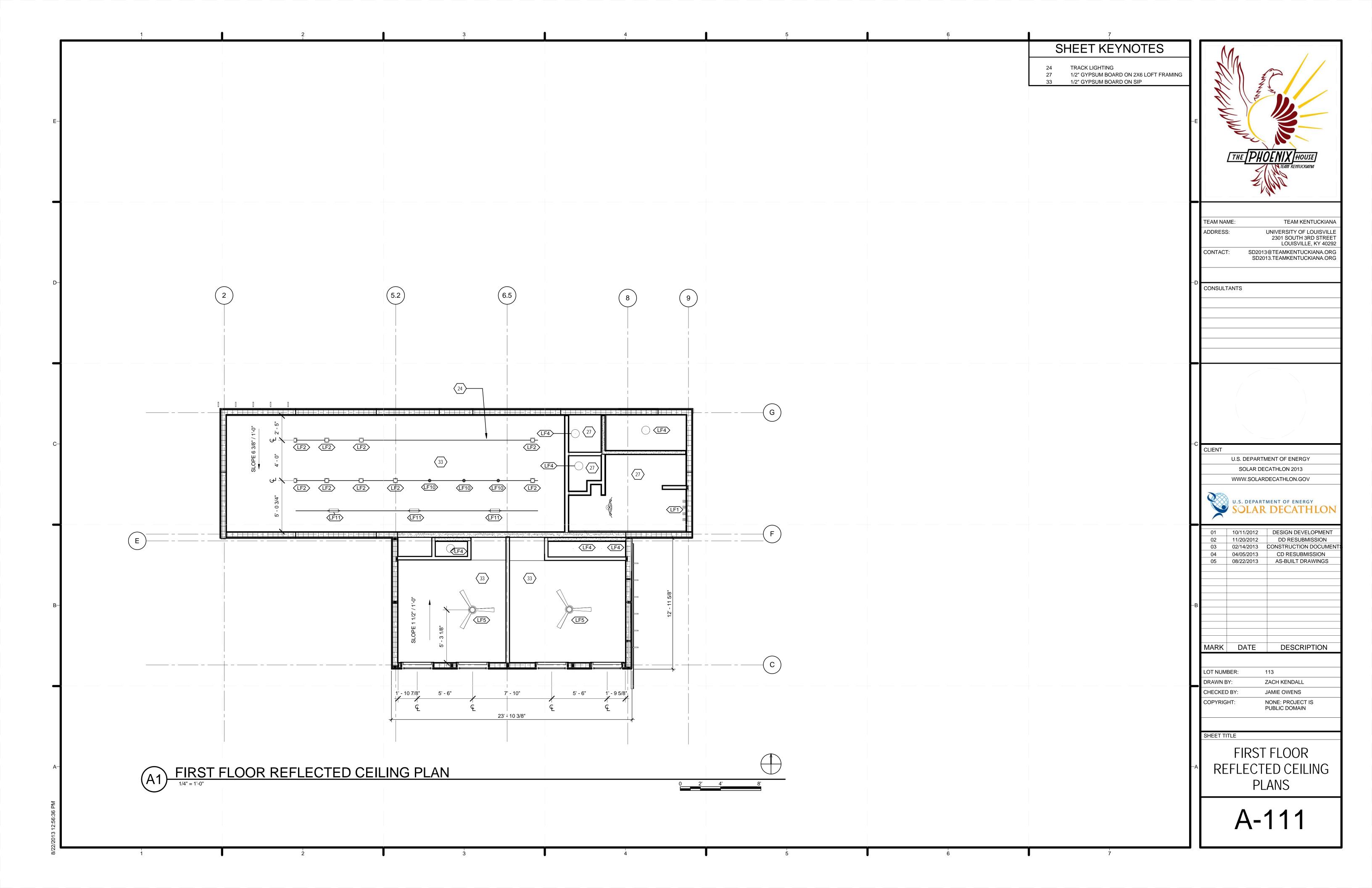
A-001

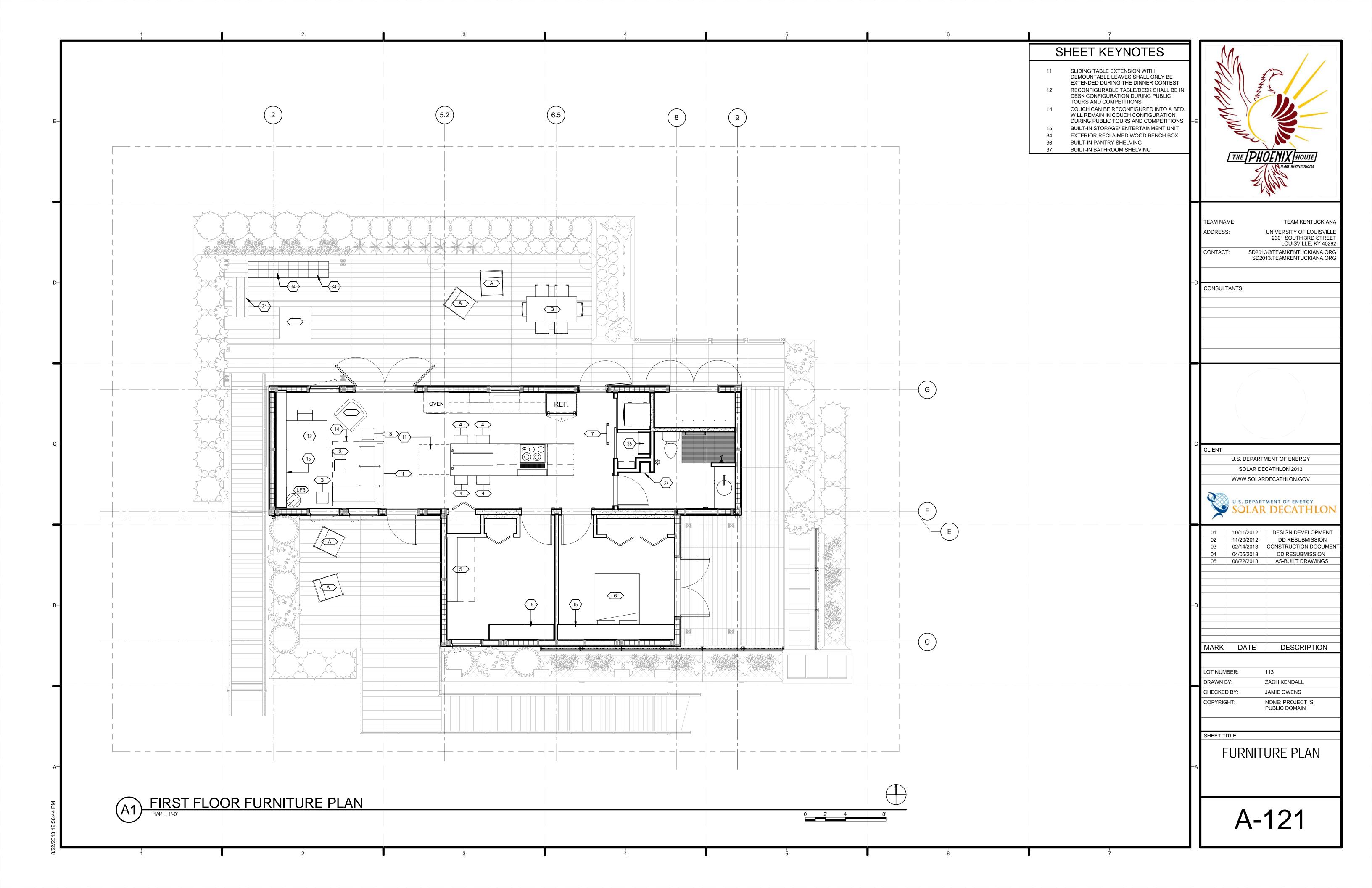


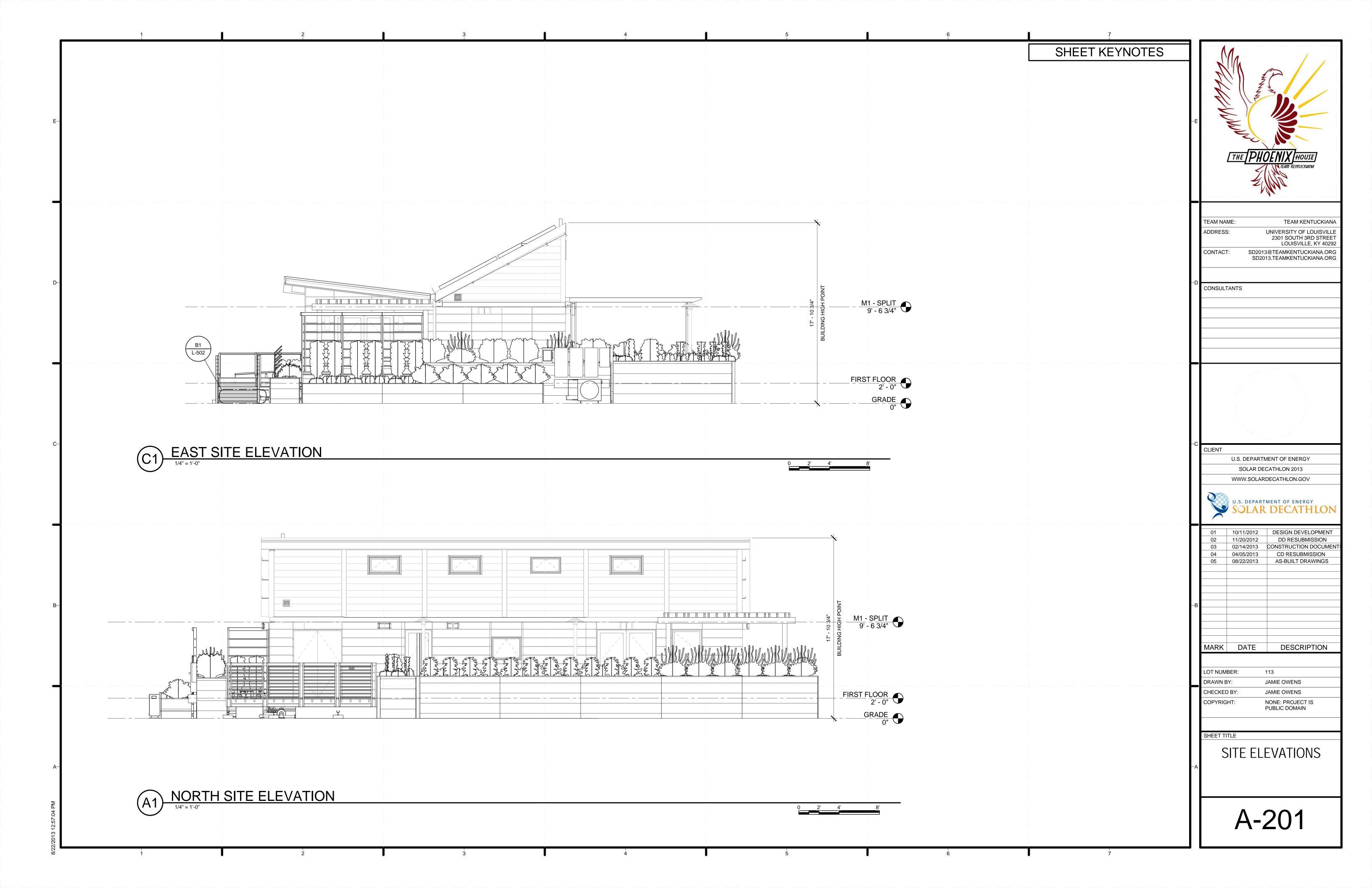


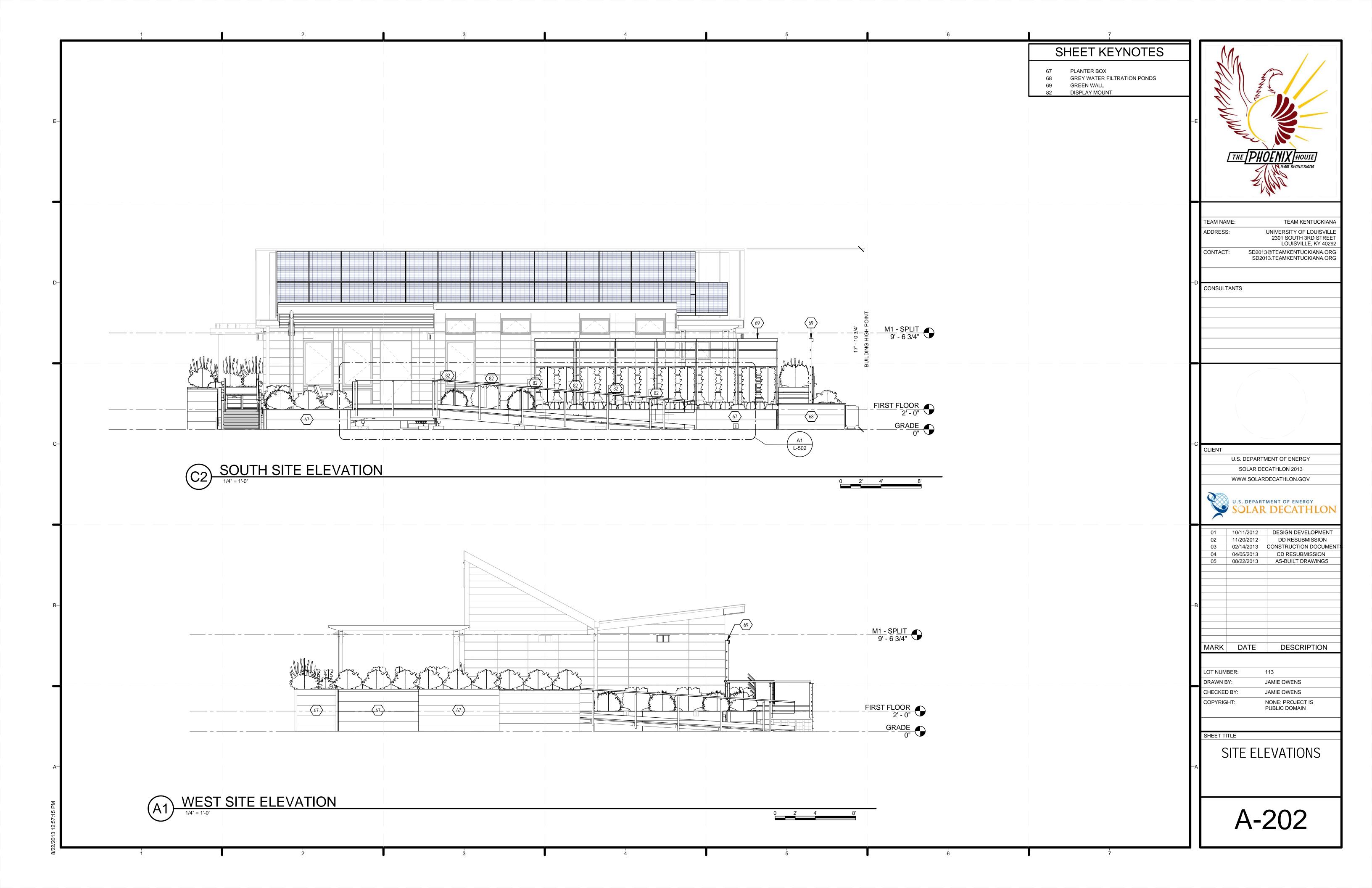


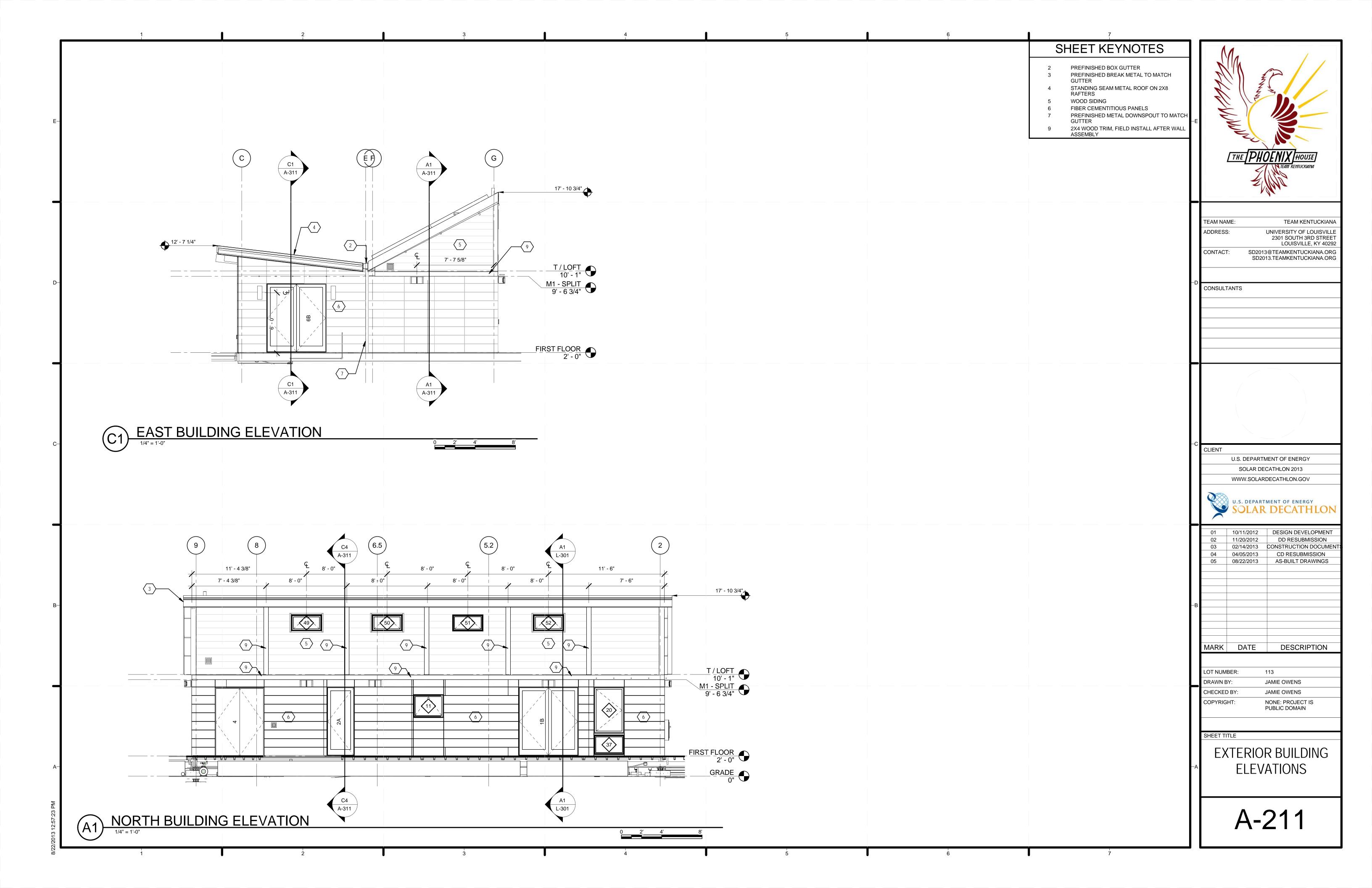


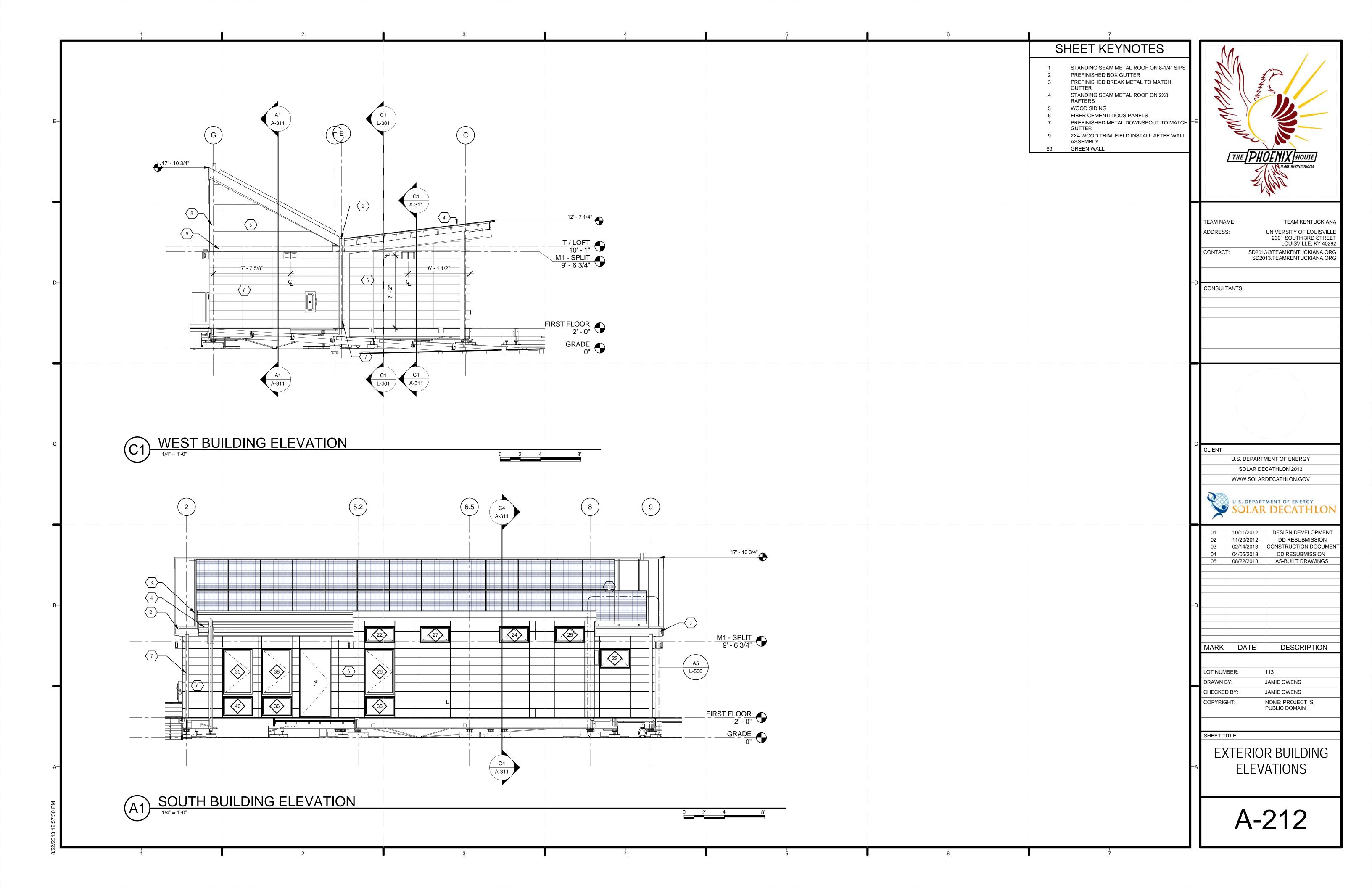


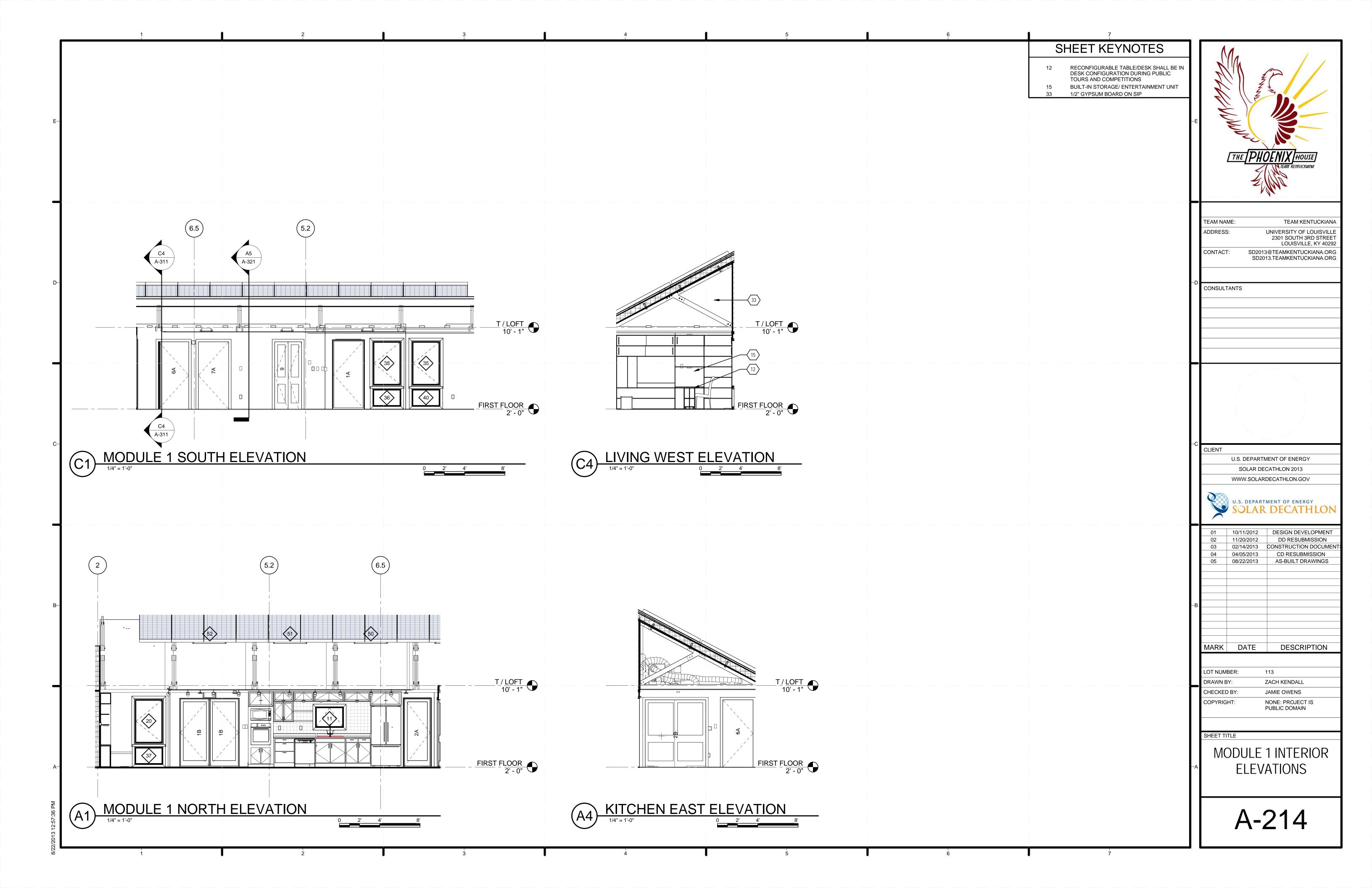


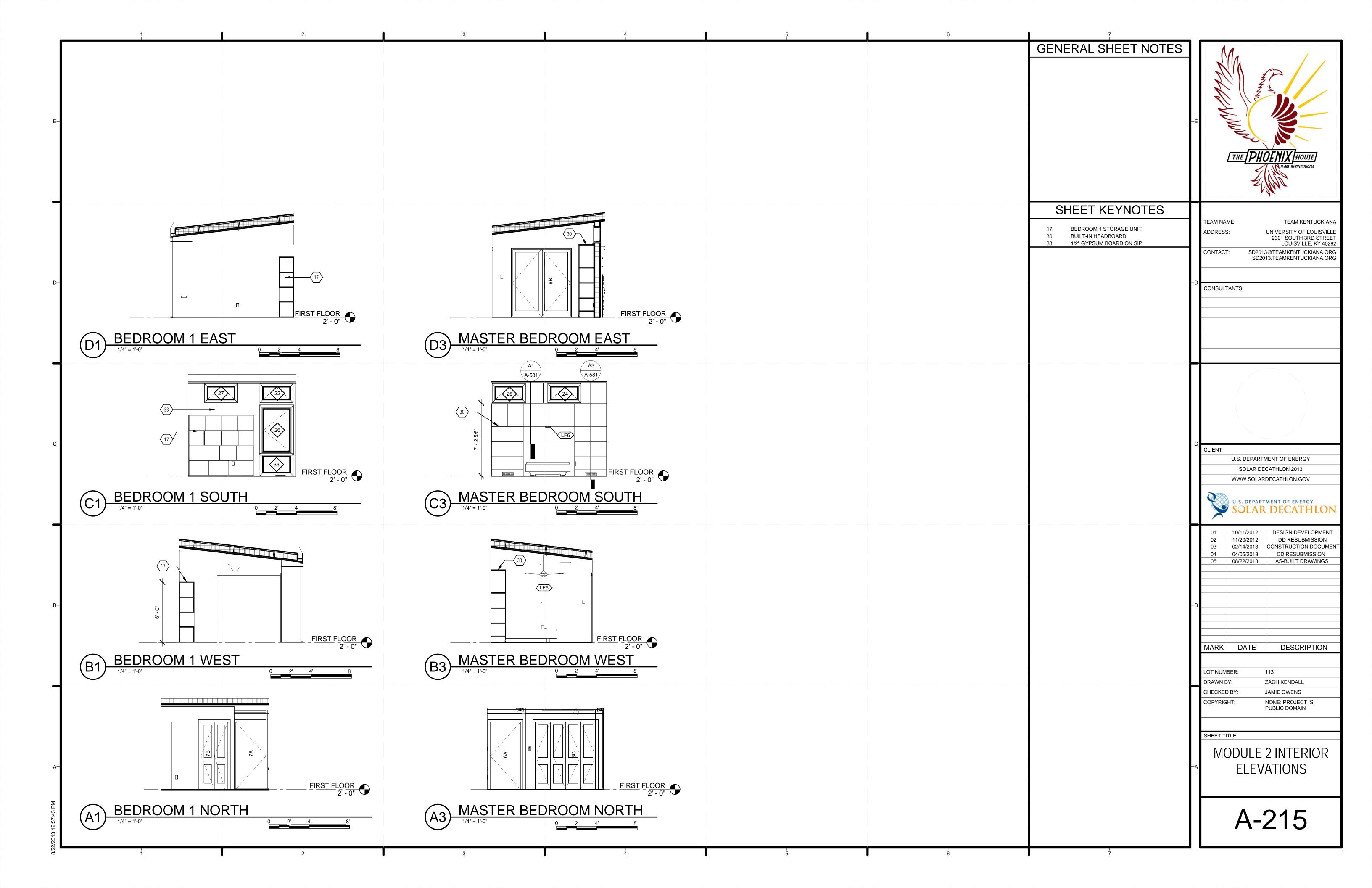


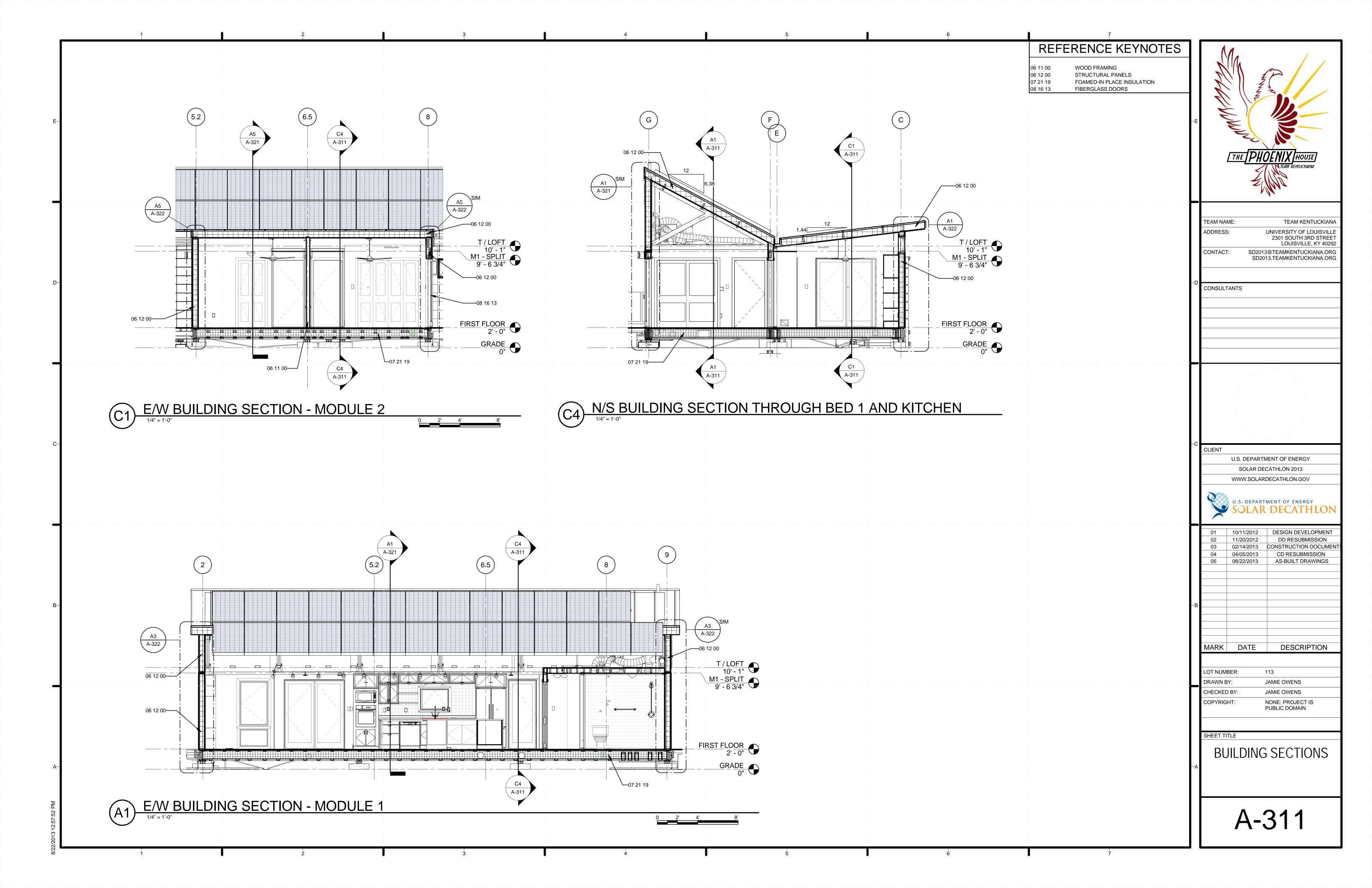


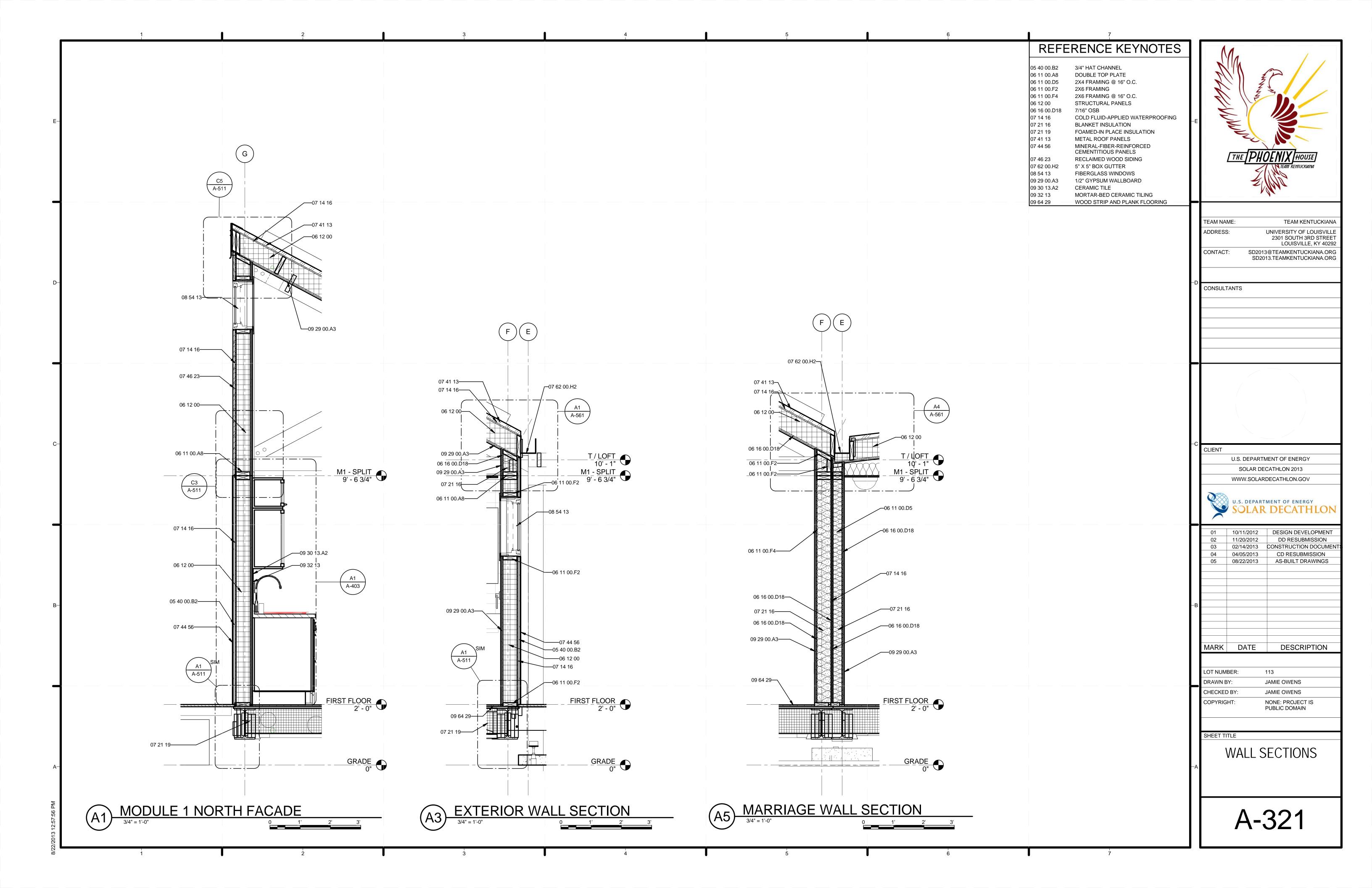


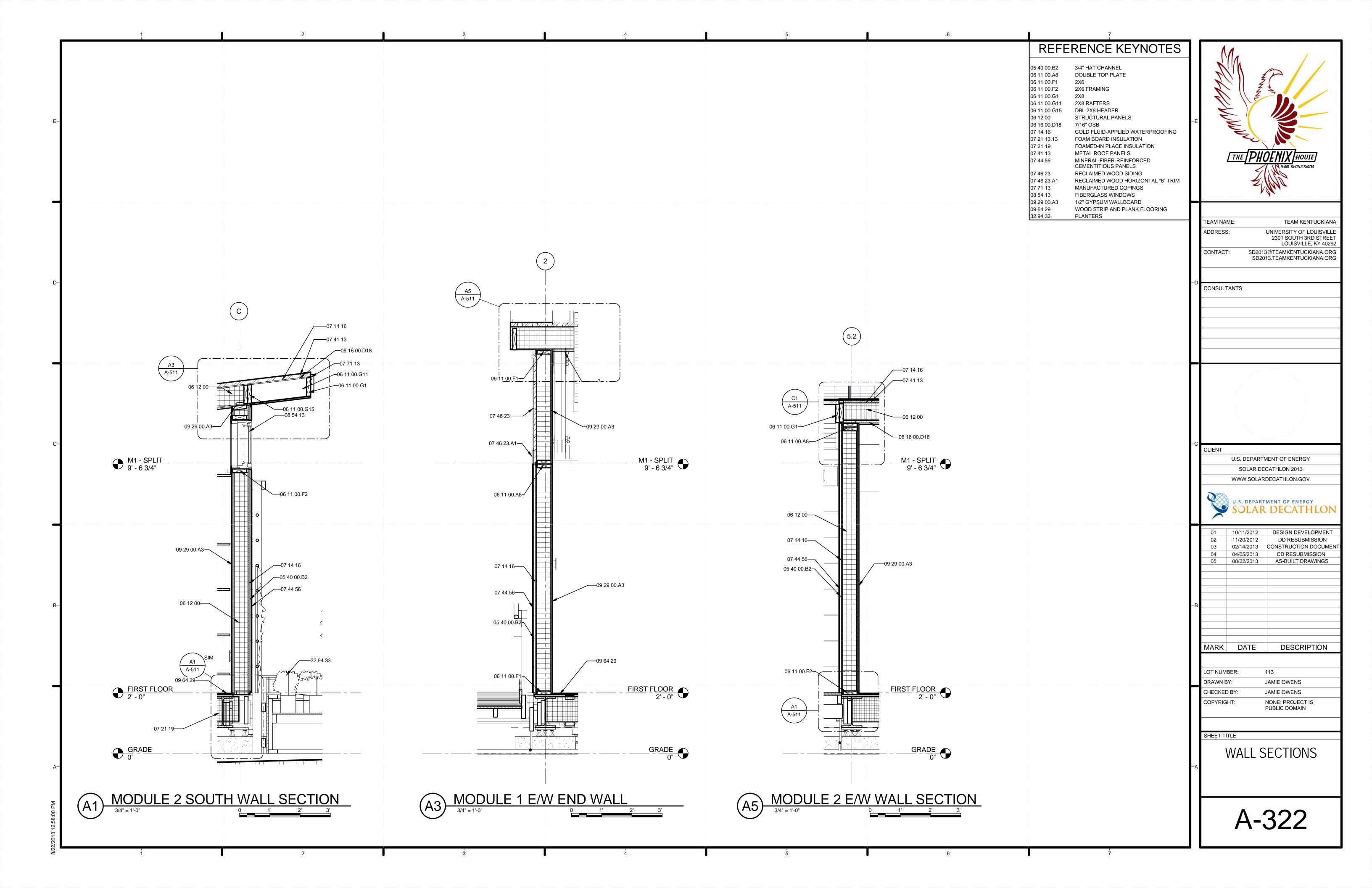


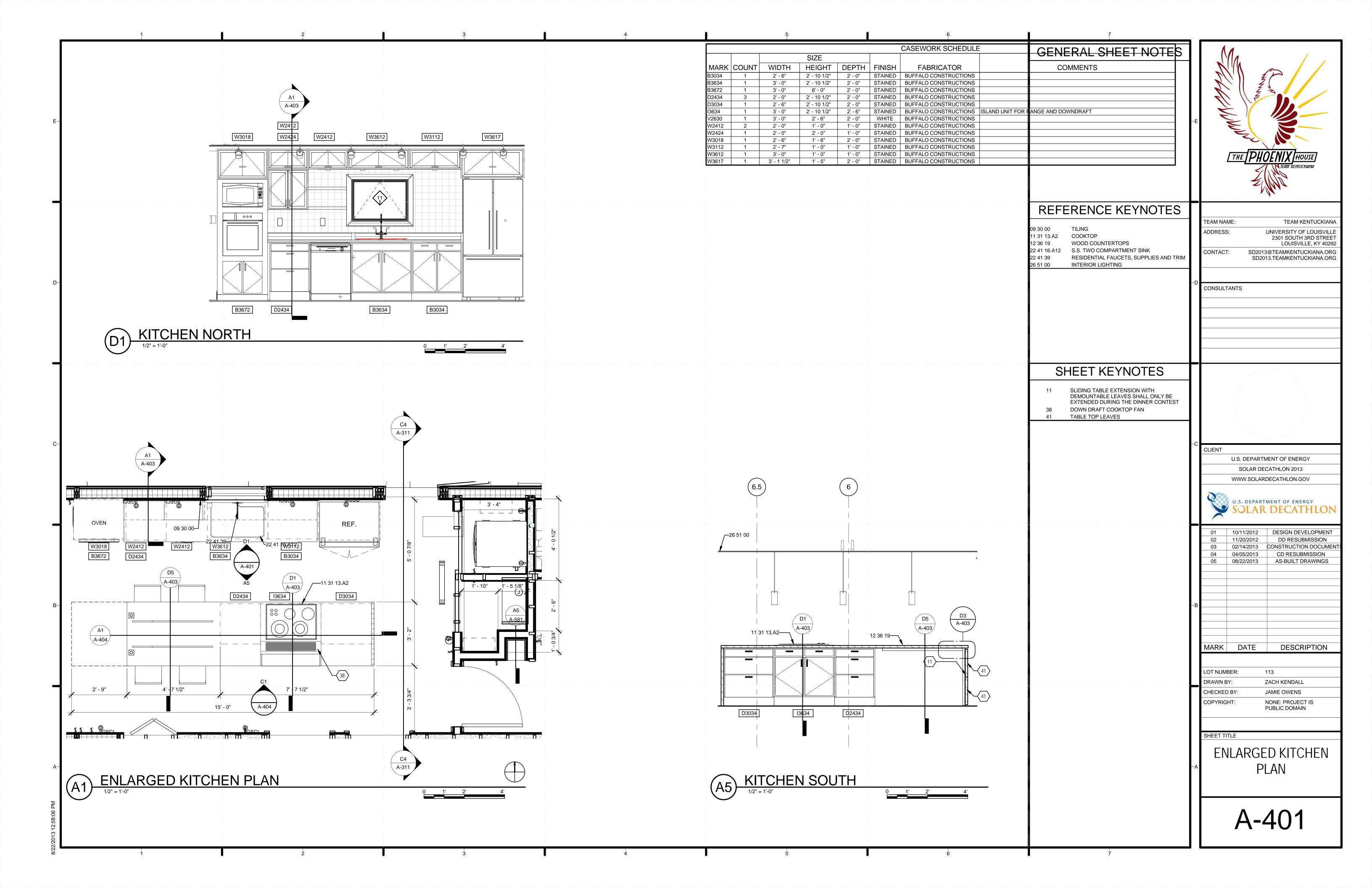


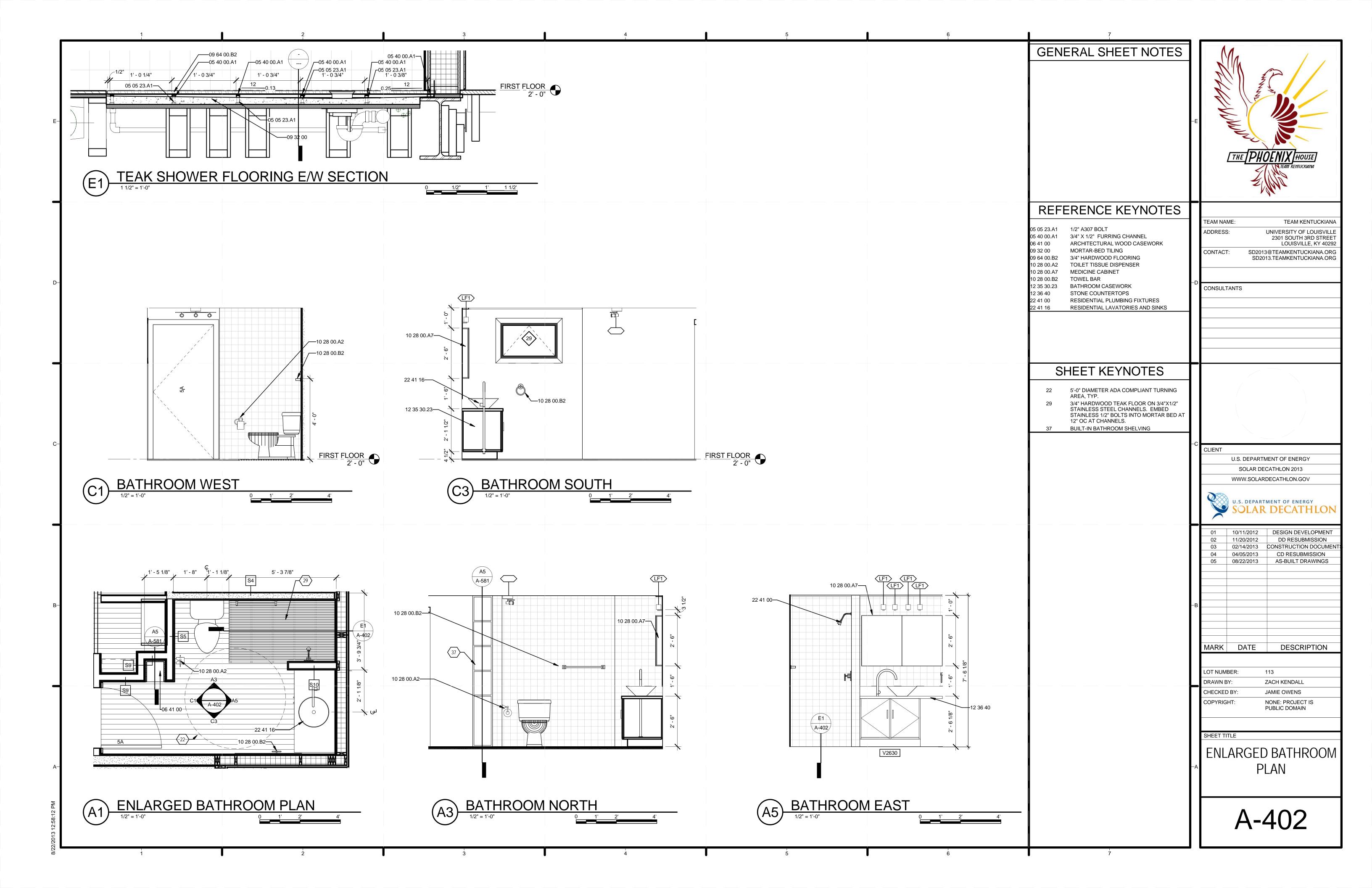


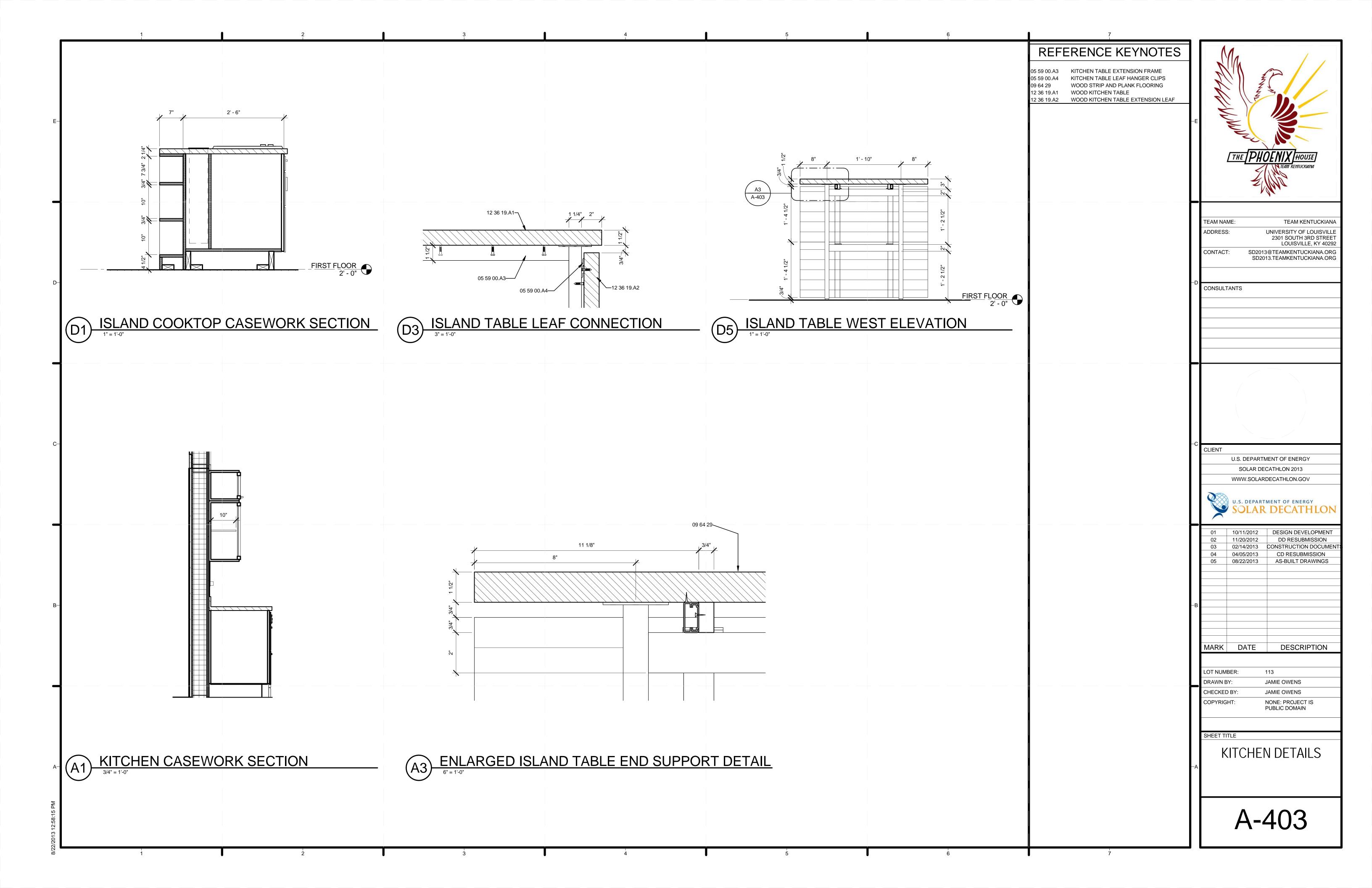


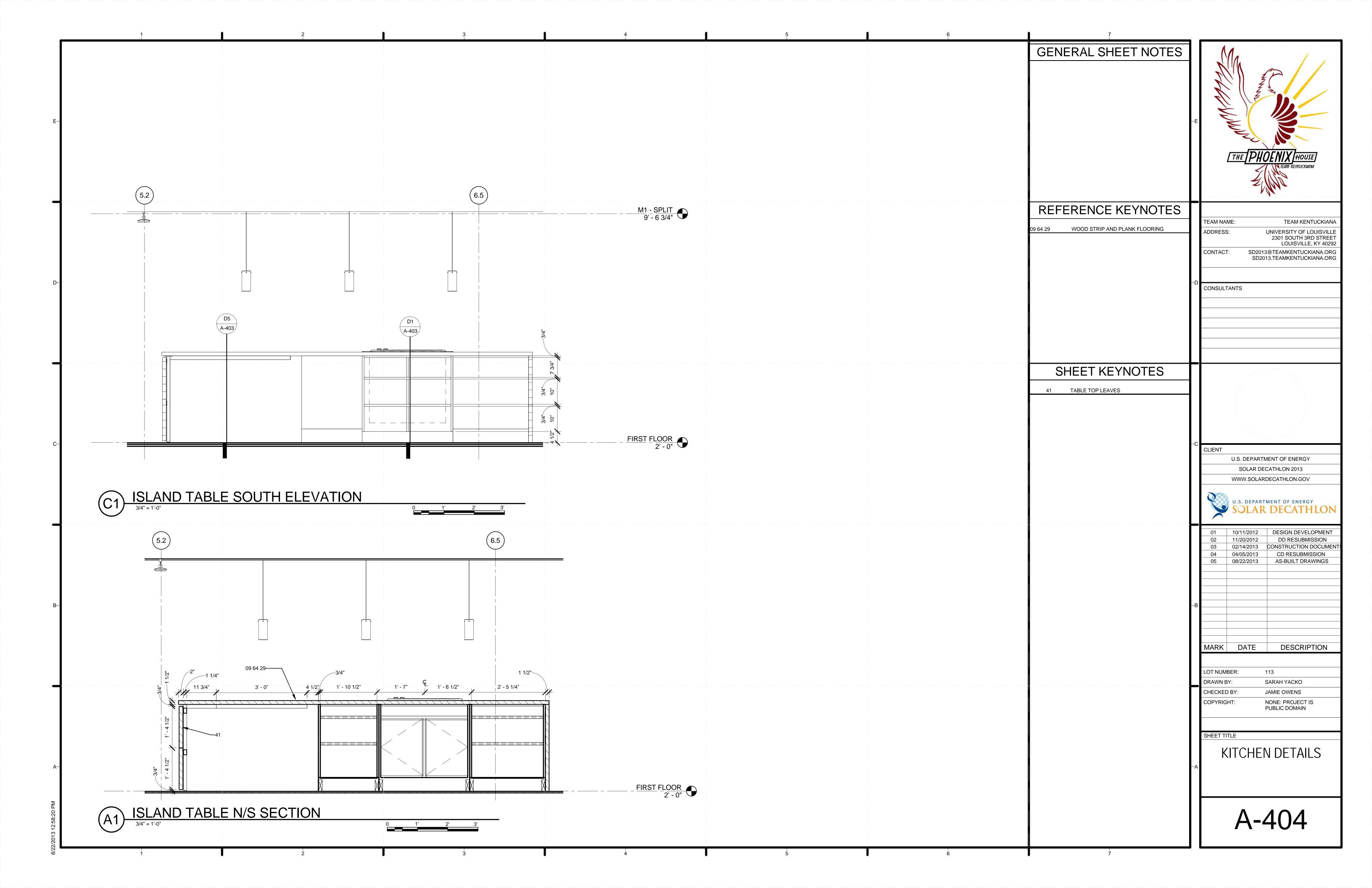


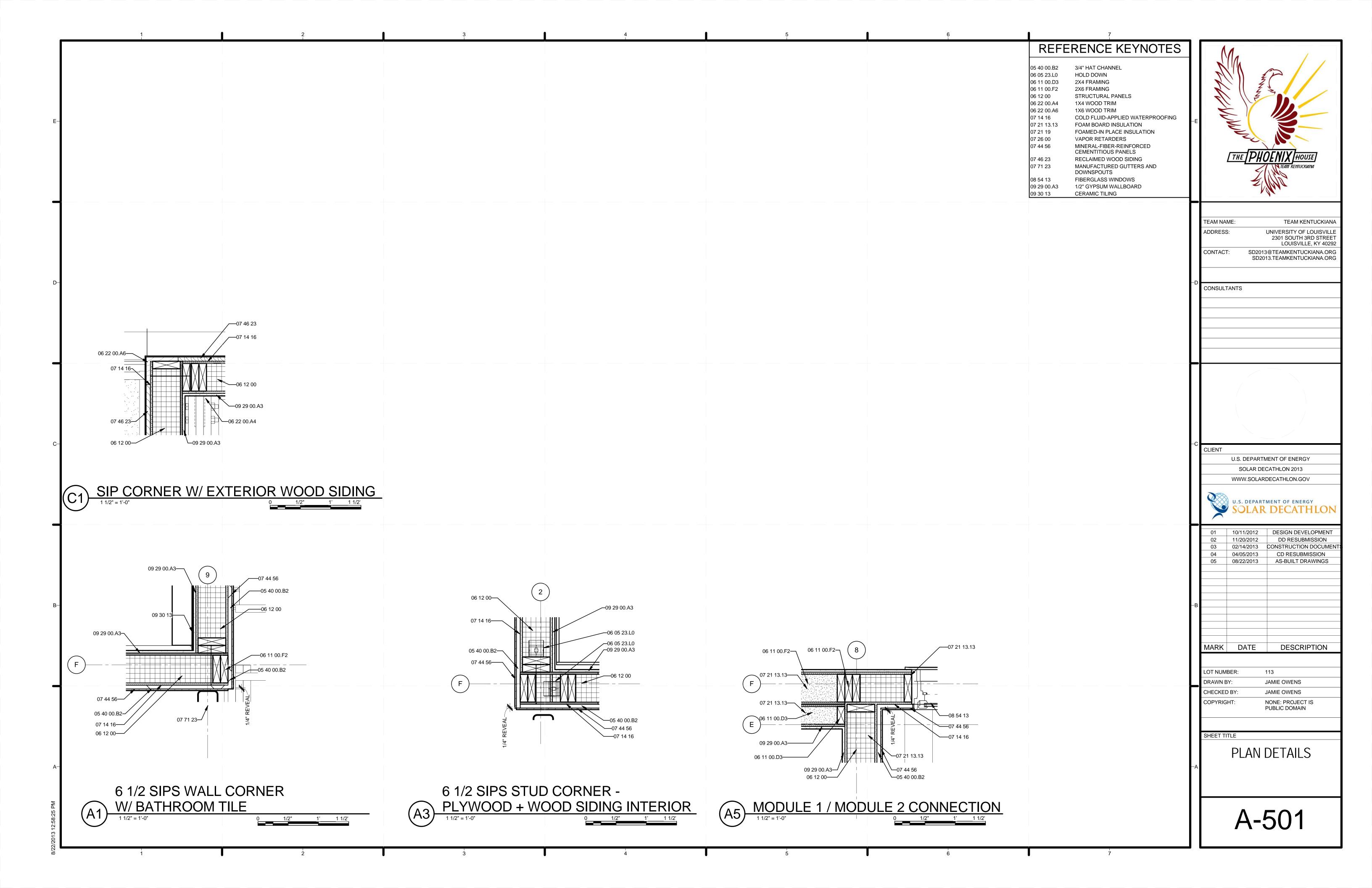


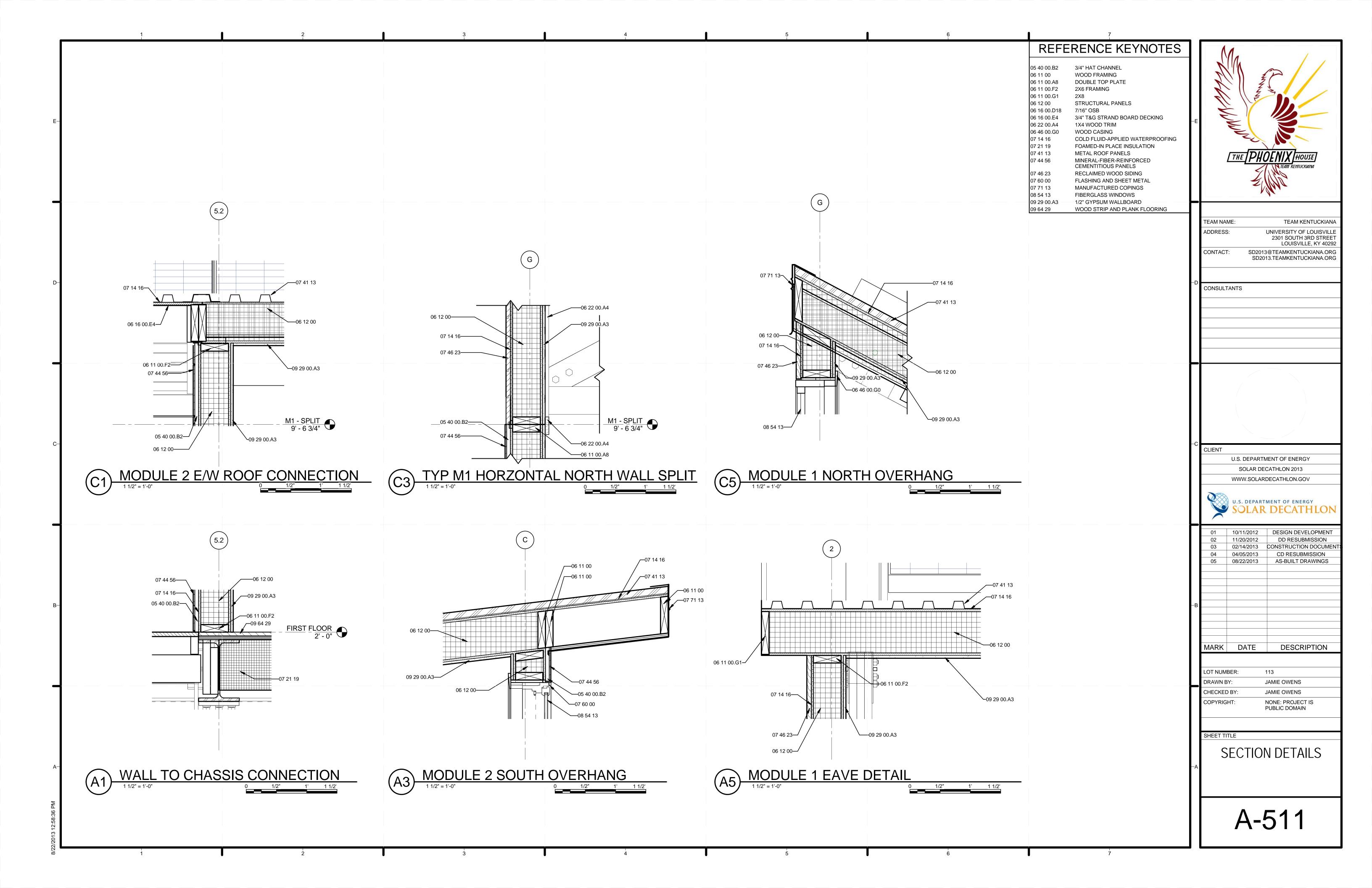


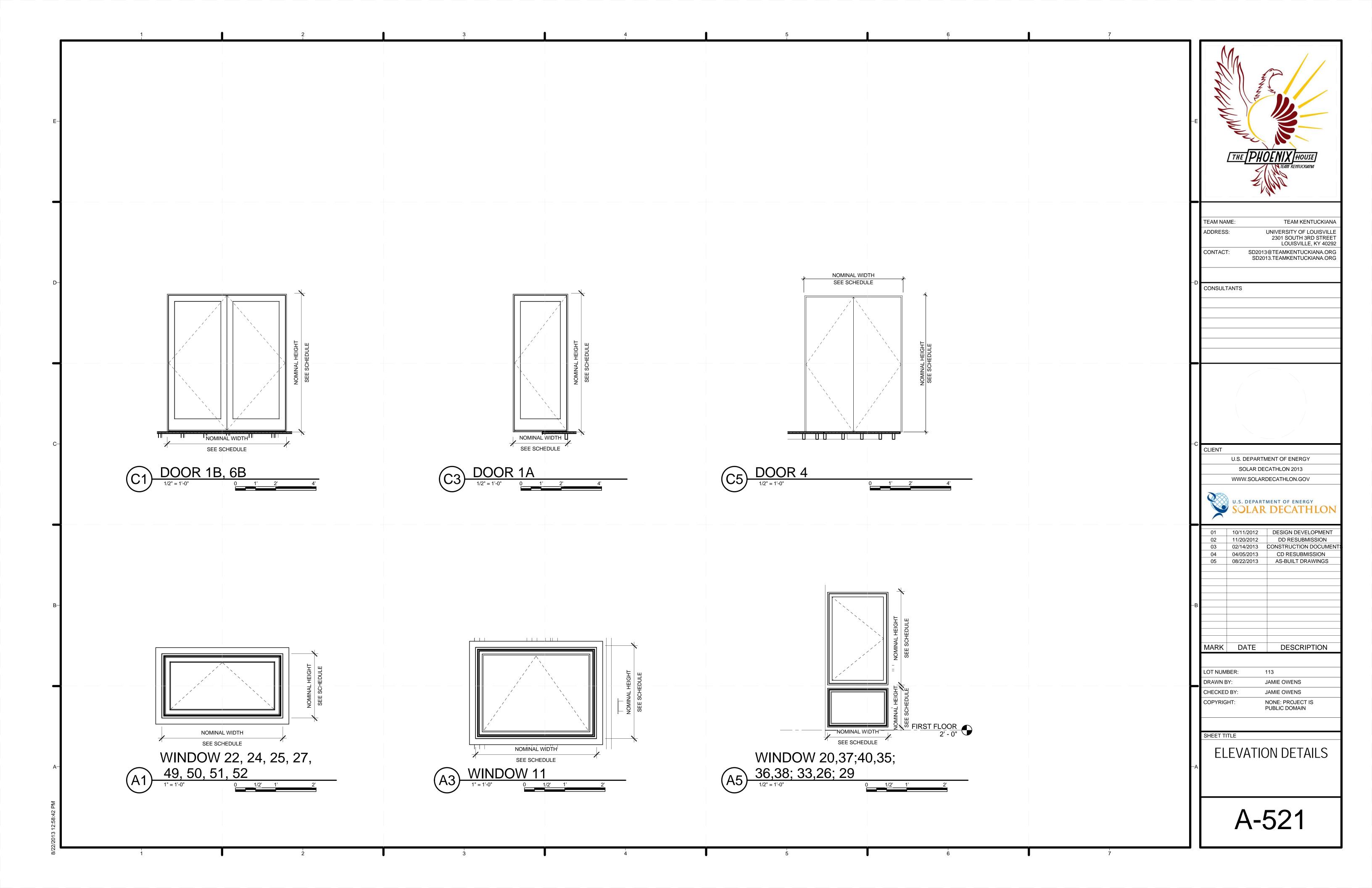


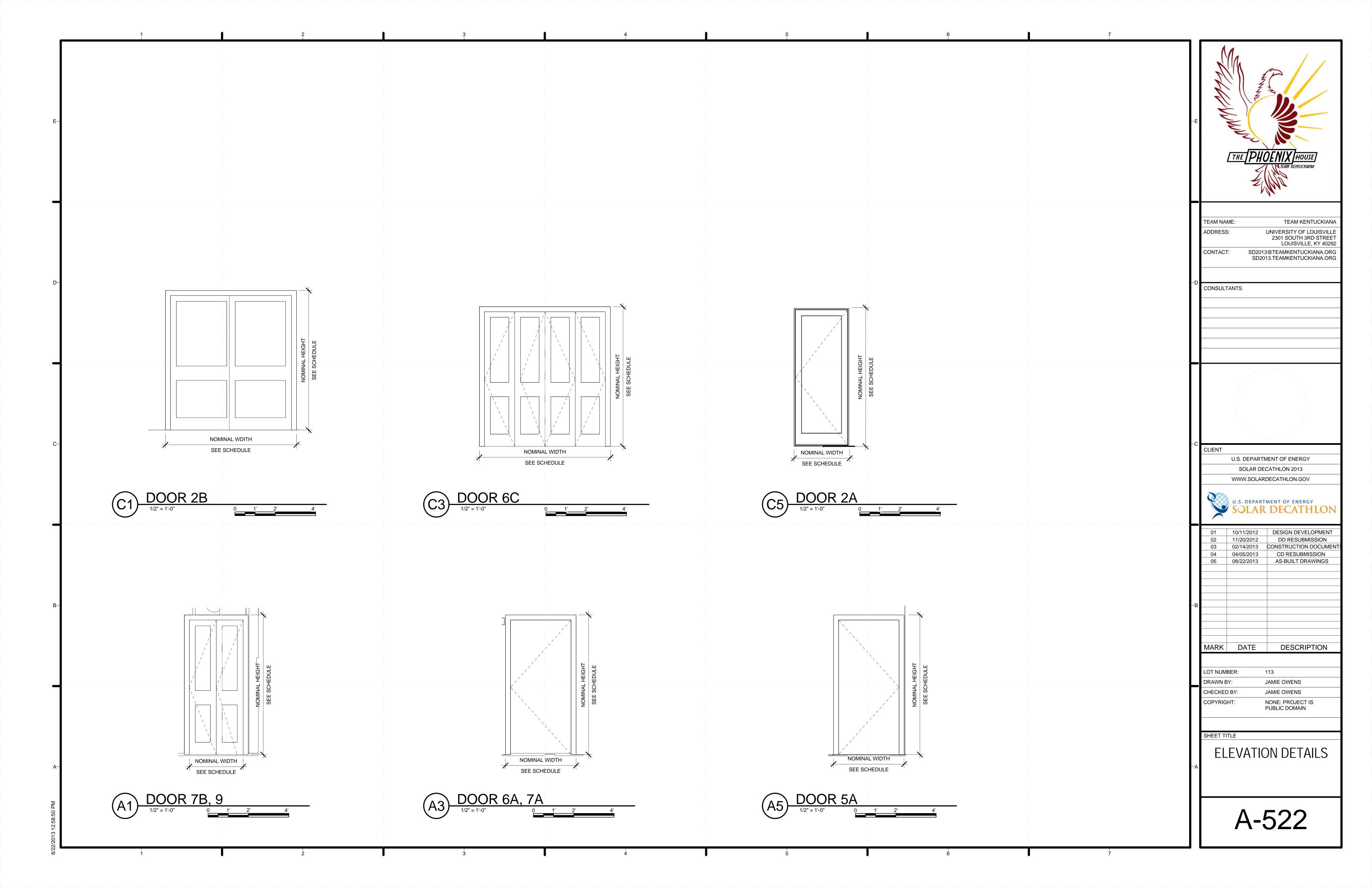


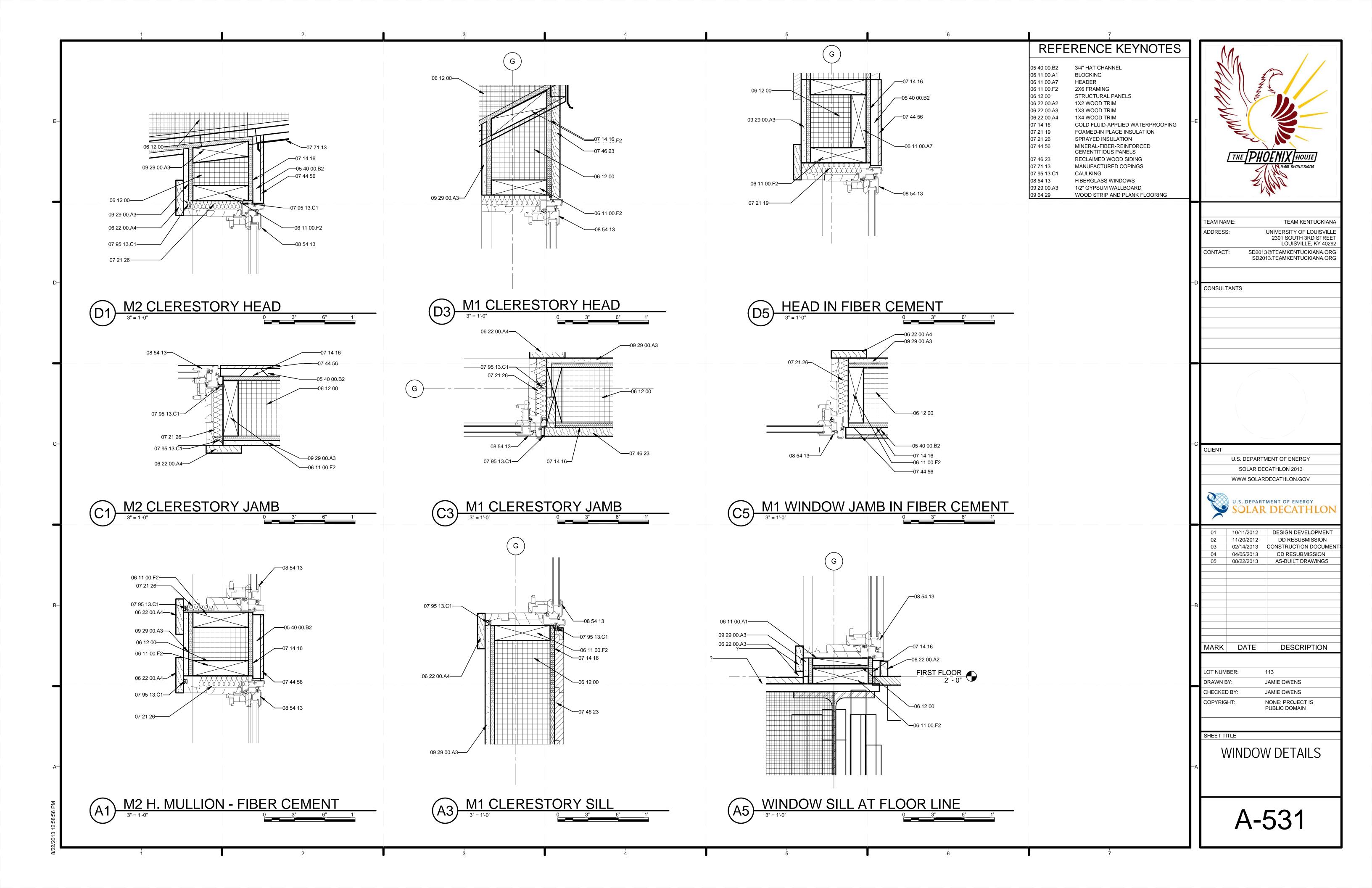


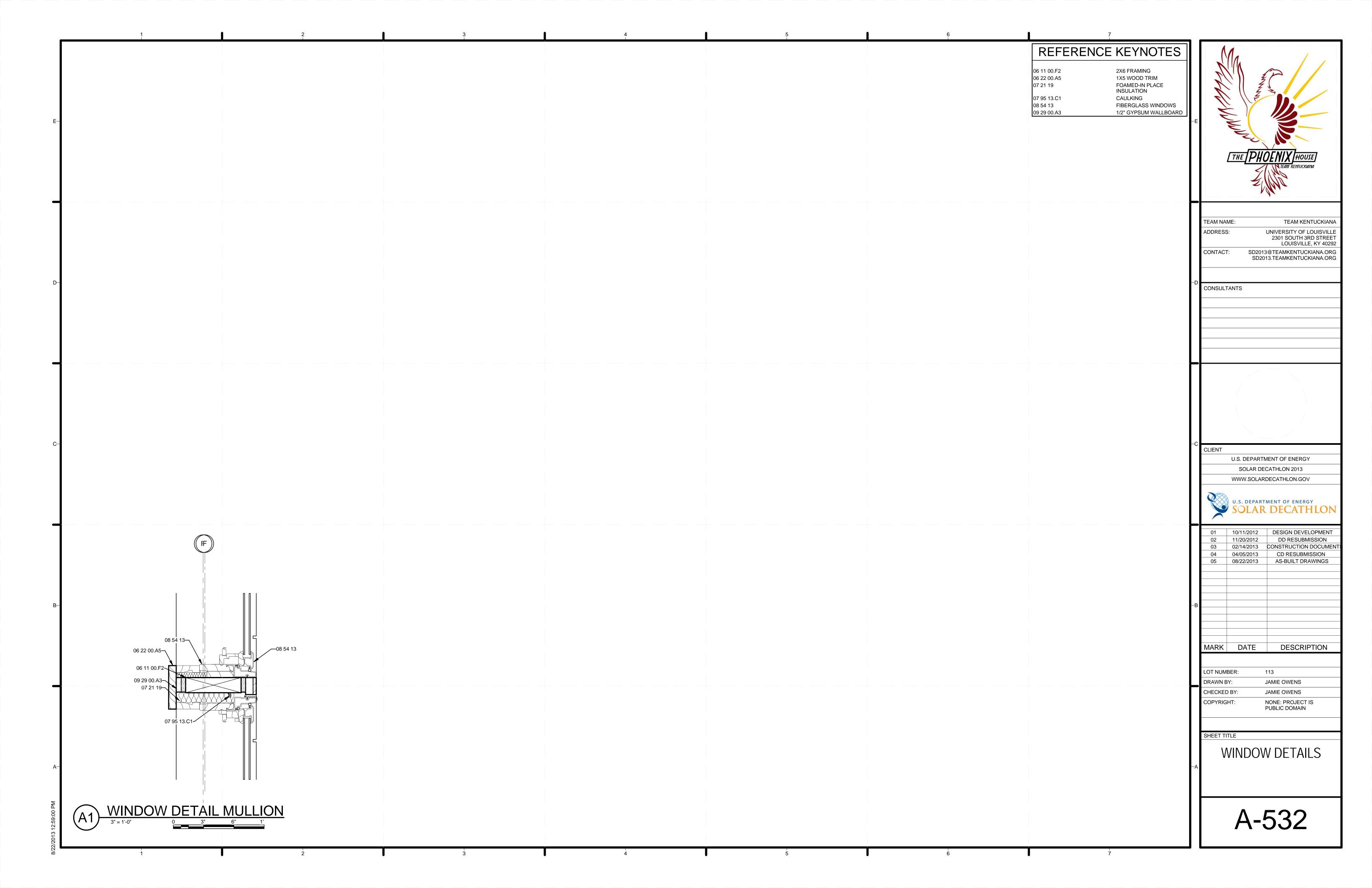


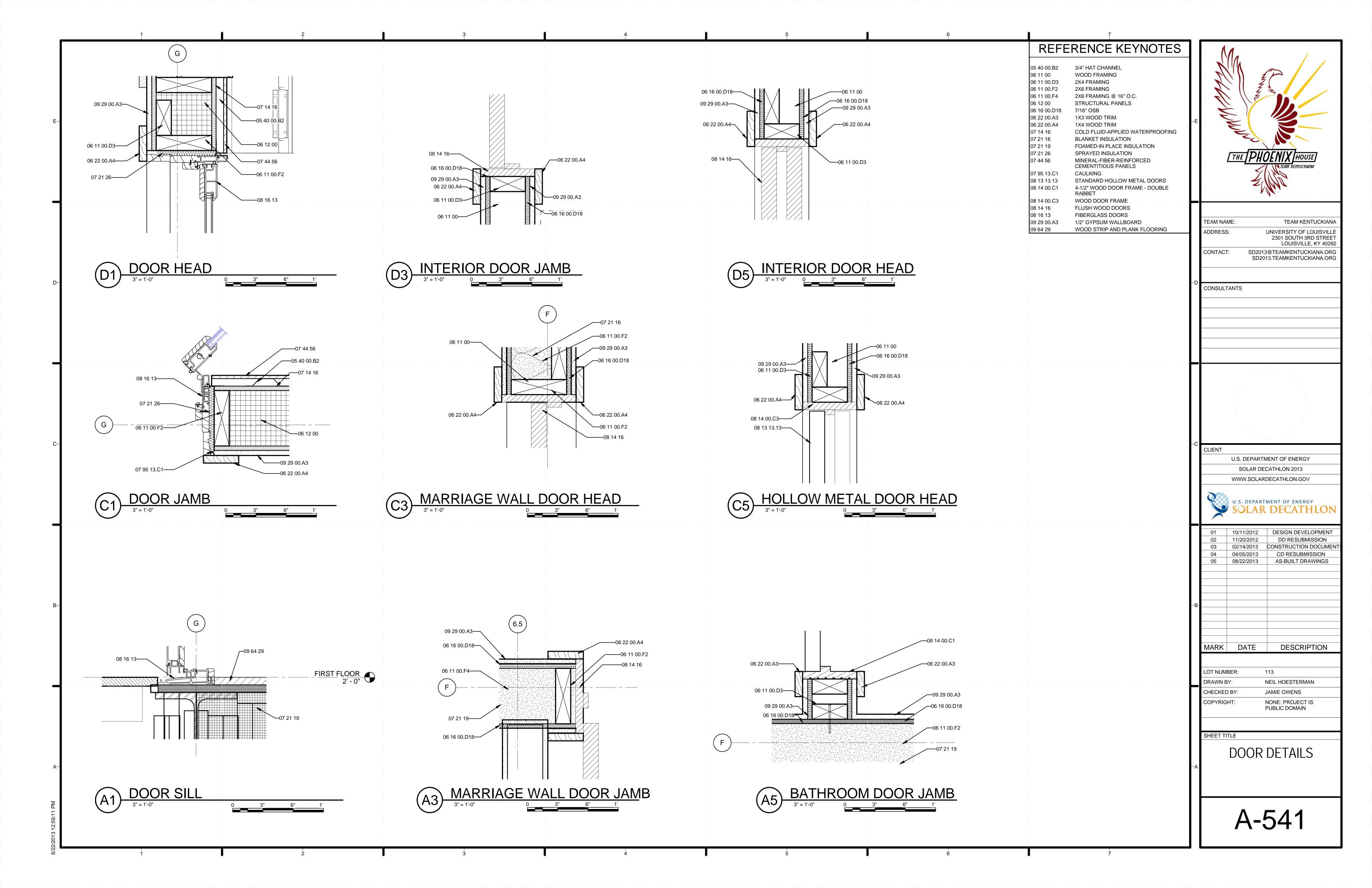


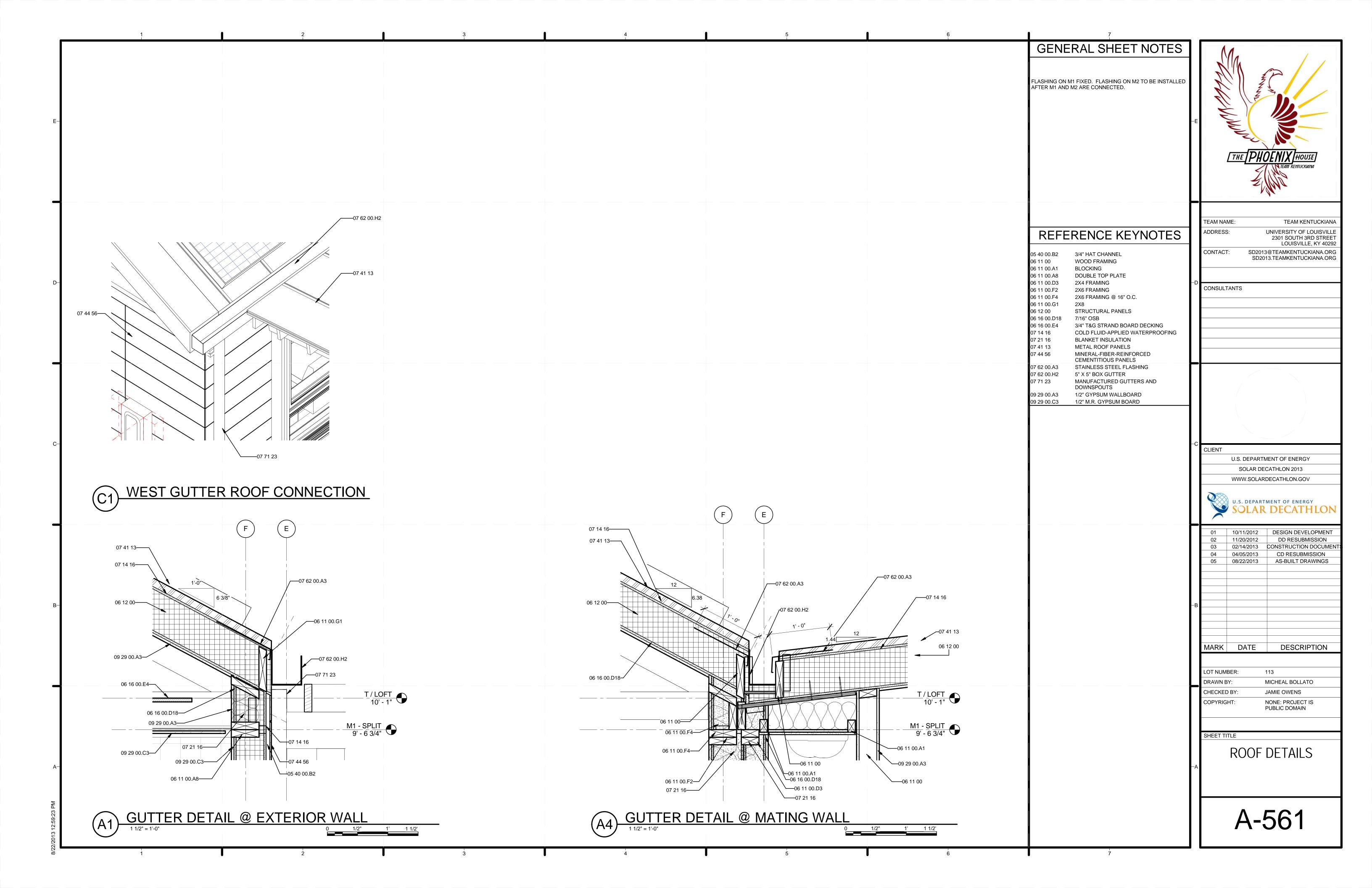


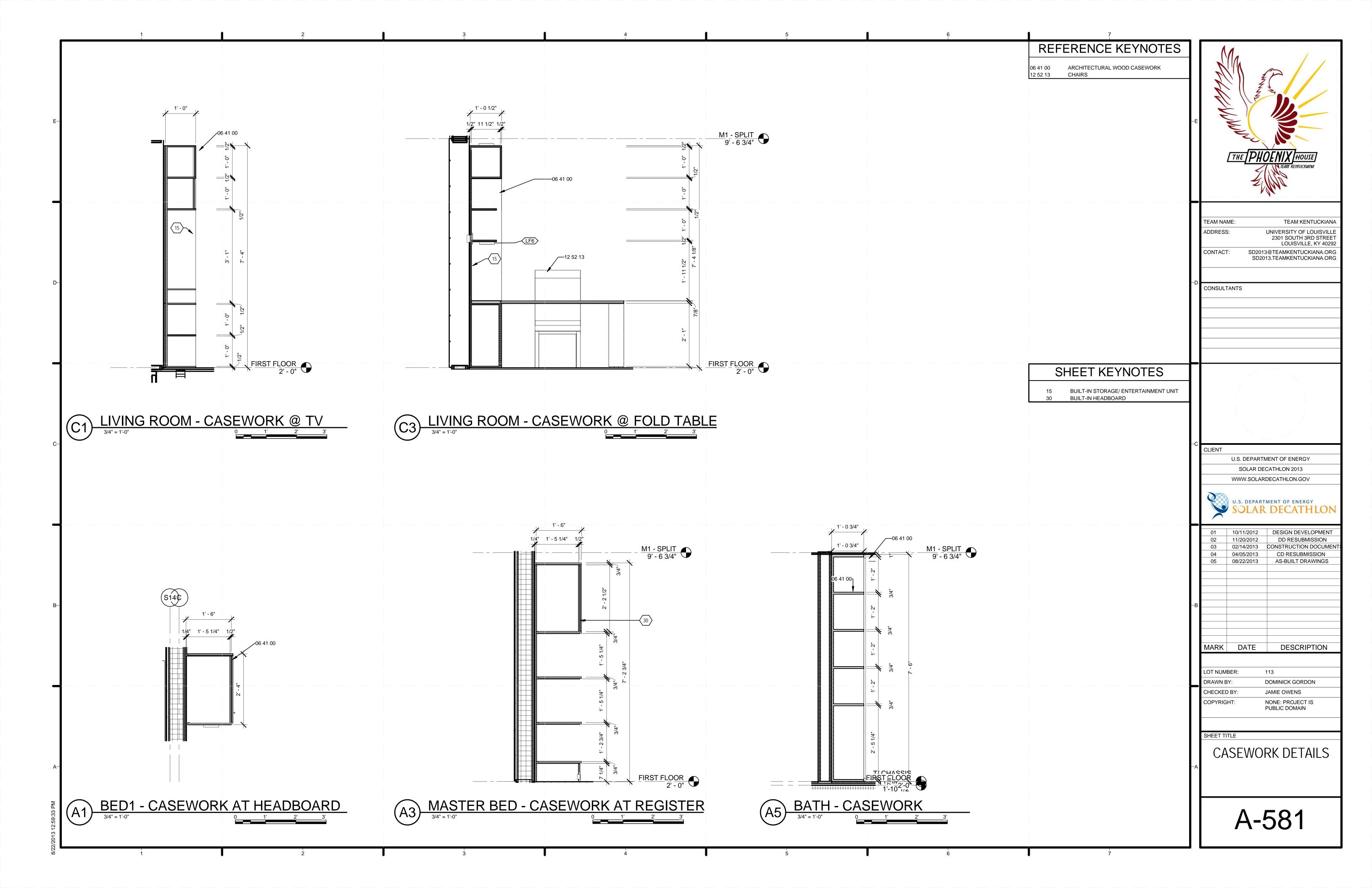













								DOOR SCHEDUL	E						
	NOM	IINAL	ROUGI	H OPEING					DETA	ILS (SHEET A	A-541)		FINISH		FINISH
MARK	HEIGHT	WIDTH	HEIGHT	WIDTH	ELEVATION	MANUFACTURER	MODEL	FRAME TYPE	HEAD	JAMB	SILL	ROOM	DOOR	FRAME	COMPONENTS
1A	6' - 8"	3' - 1 1/8"	6' - 10 1/2"	3' - 2 1/2"	C3 (A-521)	MARVIN - CLAD ULTIMATE	CN3068	WOOD-ULTREX	D1	C1	A1	LIVING ROOM	WOOD-ULTREX	WHITE	
1B	6' - 8"	6' - 0"	6' - 10 1/2"	6' - 0"	C1 (A-521)	MARVIN - INTEGRITY	IOFD6068	WOOD-ULTREX	D1	C1	A1	LIVING ROOM	WOOD-ULTREX	WHITE	N/A
2A	6' - 8"	2' - 8 1/4"	6' - 10 1/2"	2' - 9 5/8"	C5 (A-522)	MARVIN - CLAD ULTIMATE	CN2868	WOOD-ULTREX	D1	C1	A1	KITCHEN	WOOD-ULTREX	WHITE	N/A
2B	6' - 8"	6' - 0"	6' - 8"	6' - 0"	C1 (A-522)	MENDARDS (SLIMFOLD)	MD-6-CR	STEEL	D5	D3	N/A	LAUNDRY	STEEL	WHITE	N/A
4	6' - 8"	5' - 0"	6' - 9 1/2"	4' - 11 1/8"				HOLLOW METAL	D1	C1	A1	MECH.	INSULATED HOLLOW METAL	WHITE	N/A
5A	6' - 8"	3' - 0"	6' - 10 1/2"	3' - 0"	A5 (A-522)	LOWES (RELIABILT)	16799	STEEL	C5	A5	N/A	BATHROOM	SOLID WOOD	WHITE	N/A
6A	6' - 8"	3' - 0"	6' - 10 1/2"	3' - 0"	A3 (A-522)	LOWES (RELIABILT)	90173	WOOD	C3	J3	N/A	MASTER BEDROOM	SOLID WOOD	WHITE	N/A
6B	6' - 8"	6' - 0"	6' - 10 1/2"	6' - 0"		MARVIN - CLAD ULTIMATE	CN60R68	WOOD-ULTREX	D1	C1	A1	MASTER BEDROOM	WOOD-ULTREX	WHITE	N/A
6C	6' - 8"	5' - 4"	6' - 8"	5' - 4"	C3 (A-522)	LOWES (RELIABILT)	10759	WOOD	D5	D3	N/A	MASTER BEDROOM	SOLID WOOD	WHITE	N/A
7A	6' - 8"	3' - 0"	6' - 10 1/2"	3' - 0"	A3 (A-522)	LOWES (RELIABILT)	90173	WOOD	D1	C3	A1	BEDROOM 1	SOLID WOOD	WHITE	N/A
7B	6' - 8"	2' - 8"	6' - 8"	2' - 8"	A1 (A-522)	LOWES (RELIABILT)	10759	WOOD	D5	D3	N/A	BEDROOM 1	SOLID WOOD	WHITE	N/A
9	6' - 8"	2' - 8"	6' - 8"	2' - 8"	A1 (A-522)	LOWES (RELIABILT)	10759	WOOD	D5	D3	N/A	CLOSET	SOLID WOOD	WHITE	N/A

								\\\\\\\\\\\\\\\\\\\\\\\\\\\\\\\\\\\\\\	/ COLIEDINE								
WINDOW SCHEDULE																	
	NON	ΛΙΝΑL	ROUGH	OPENING	ELEVATIO				FRAME	FRAME	DETAIL	S (SHEET	Г А-531)	GLAZING	GLAZING	HEAD	
Mark	HEIGHT	WIDTH	HEIGHT	WIDTH	N	TYPE	MANUFACTURER	MODEL	MATERIAL	FINISH	HEAD	JAMB	SILL	THICKNESS	TYPE	HEIGHT	COMMENTS
FIRST FLOOR																1	
11	2' - 3"	3' - 1"	2' - 3 5/8"	3' - 1"	A3	INTERGRITY WOOD ULTREX AWNING	MARVIN - INTERGRITY	IAWN3727	WOOD-ULTREX	WHITE	D5	C5	A1	1"	LOW-E INSULATED	5' - 11 1/8"	
20	4' - 7"	3' - 1"	4' - 7 5/8"	3' - 1"	A5	INTERGRITY WOOD ULTREX CASEMENT	MARVIN - INTERGRITY	ICA3755	WOOD-ULTREX	WHITE	D5	C5	A1	1"	LOW-E INSULATED	6' - 7 5/8"	
22	1' - 7"	3' - 1"	1' - 7 5/8"	3' - 1"	A1	INTERGRITY WOOD ULTREX AWNING	MARVIN - INTERGRITY	IAWN3719	WOOD-ULTREX	WHITE	D1	C5	A1	1"	LOW-E INSULATED	8' - 10 1/8"	3RD PARTY ACTUATER
24	1' - 7"	3' - 1"	1' - 7 5/8"	3' - 1"	A1	INTERGRITY WOOD ULTREX AWNING	MARVIN - INTERGRITY	IAWN3719	WOOD-ULTREX	WHITE	D1	C1	A1	1"	LOW-E INSULATED	8' - 10 1/8"	3RD PARTY ACTUATER
25	1' - 7"	3' - 1"	1' - 7 5/8"	3' - 1"	A1	INTERGRITY WOOD ULTREX AWNING	MARVIN - INTERGRITY	IAWN3719	WOOD-ULTREX	WHITE	D1	C1	A1	1"	LOW-E INSULATED	8' - 10 1/8"	3RD PARTY ACTUATER
26	4' - 7"	3' - 1"	4' - 7 5/8"	3' - 1"	A5	INTERGRITY WOOD ULTREX CASEMENT	MARVIN - INTERGRITY	ICA3755	WOOD-ULTREX	WHITE	A1	C1	A1/A532	1"	LOW-E INSULATED	6' - 7 5/8"	
27	1' - 7"	3' - 1"	1' - 7 5/8"	3' - 1"	A1	INTERGRITY WOOD ULTREX AWNING	MARVIN - INTERGRITY	IAWN3719	WOOD-ULTREX	WHITE	D1	C1	A1	1"	LOW-E INSULATED	8' - 10 1/8"	3RD PARTY ACTUATER
29	1' - 11"	3' - 1"	1' - 11 5/8"	3' - 1"	A5	INTERGRITY WOOD ULTREX AWNING	MARVIN - INTERGRITY	IAWN3723	WOOD-ULTREX	WHITE	D1	C1	A1	1"	LOW-E INSULATED LAMINATE	6' - 8 1/4"	
33	1' - 11"	3' - 1"	1' - 11 5/8"	3' - 1"	A5	INTERGRITY WOOD ULTREX AWNING	MARVIN - INTERGRITY	IAWN3723	WOOD-ULTREX	WHITE	A1/A532	C1	A5	1"	LOW-E INSULATED TEMPERED	1' - 11 1/8"	
35	4' - 7"	3' - 1"	4' - 7 5/8"	3' - 1"	A5	INTERGRITY WOOD ULTREX CASEMENT		ICA3755	WOOD-ULTREX	WHITE	D5	C5	A1/A532	1"	LOW-E INSULATED	6' - 7 5/8"	
36	1' - 11"	3' - 1"	1' - 11 5/8"	3' - 1"	A5	INTERGRITY WOOD ULTREX AWNING	MARVIN - INTERGRITY	IAWN3723	WOOD-ULTREX	WHITE	A1/A532	C5	A5	1"	LOW-E INSULATED TEMPERED	1' - 11 1/8"	
37	1' - 11"	3' - 1"	1' - 11 5/8"	3' - 1"	A5	INTERGRITY WOOD ULTREX AWNING	MARVIN - INTERGRITY	IAWN3723	WOOD-ULTREX	WHITE	A1	C5	A5	1"	LOW-E INSULATED TEMPERED	1' - 11 1/8"	
38	4' - 7"	3' - 1"	4' - 7 5/8"	3' - 1"	A5	INTERGRITY WOOD ULTREX CASEMENT		ICA3755	WOOD-ULTREX	WHITE	D5	C5	A1/A532	1"	LOW-E INSULATED	6' - 7 5/8"	
40	1' - 11"	3' - 1"	1' - 11 5/8"	3' - 1"	A5	INTERGRITY WOOD ULTREX AWNING	MARVIN - INTERGRITY	IAWN3723	WOOD-ULTREX	WHITE	A1/A532	C5	A5	1"	LOW-E INSULATED TEMPERED	1' - 11 1/8"	
T / LOFT																	
49	1' - 7"	3' - 1"	1' - 7 5/8"	3' - 1"	A1	INTERGRITY WOOD ULTREX AWNING	MARVIN - INTERGRITY	IAWN3719	WOOD-ULTREX	WHITE	D3	C3	A3	1"	LOW-E INSULATED	5' - 9 1/8"	3RD PARTY ACTUATER
50	1' - 7"	3' - 1"	1' - 7 5/8"	3' - 1"	A1	INTERGRITY WOOD ULTREX AWNING	MARVIN - INTERGRITY	IAWN3719	WOOD-ULTREX	WHITE	D3	C3	A3	1"	LOW-E INSULATED	5' - 9 1/8"	3RD PARTY ACTUATER
51	1' - 7"	3' - 1"	1' - 7 5/8"	3' - 1"	A1	INTERGRITY WOOD ULTREX AWNING	MARVIN - INTERGRITY	IAWN3719	WOOD-ULTREX	WHITE	D3	C3	A3	1"	LOW-E INSULATED	5' - 9 1/8"	3RD PARTY ACTUATER
52	1' - 7"	3' - 1"	1' - 7 5/8"	3' - 1"	A1	INTERGRITY WOOD ULTREX AWNING	MARVIN - INTERGRITY	IAWN3719	WOOD-ULTREX	WHITE	D3	C3	A3	1"	LOW-E INSULATED	5' - 9 1/8"	3RD PARTY ACTUATER

	ROOM FINISH SCHEDULE										
	FINISH										
ROOM NO	ROOM NAME	FLOOR	BASE	WALL	CEILING	COMMENTS					
1	LIVING ROOM	RECLAIMED HARDWOOD FLOORING	5 1/4" WIDE BY 19/32" THK MAPLE	GYPSUM BOARD	GYPSUM BOARD						
2	KITCHEN	RECLAIMED HARDWOOD FLOORING	5 1/4" WIDE BY 19/32" THK MAPLE	GYPSUM BOARD	GYPSUM BOARD						
3	LAUNDRY	RECLAIMED HARDWOOD FLOORING	5 1/4" WIDE BY 19/32" THK MAPLE	GYPSUM BOARD	GYPSUM BOARD						
4	MECH.	3/4" T&G SHEATHING	5 1/4" WIDE BY 19/32" THK MAPLE	GYPSUM BOARD	GYPSUM BOARD						
5	BATHROOM	RECLAIMED HARDWOOD FLOORING	5 1/4" WIDE BY 19/32" THK MAPLE	GYPSUM BOARD	GYPSUM BOARD						
6	MASTER BEDROOM	RECLAIMED HARDWOOD FLOORING	5 1/4" WIDE BY 19/32" THK MAPLE	GYPSUM BOARD	GYPSUM BOARD						
7	BEDROOM 1	RECLAIMED HARDWOOD FLOORING	5 1/4" WIDE BY 19/32" THK MAPLE	GYPSUM BOARD	GYPSUM BOARD						
8	PANTRY	RECLAIMED HARDWOOD FLOORING	5 1/4" WIDE BY 19/32" THK MAPLE	GYPSUM BOARD	GYPSUM BOARD						
9	CLOSET	RECLAIMED HARDWOOD FLOORING	5 1/4" WIDE BY 19/32" THK MAPLE	GYPSUM BOARD	GYPSUM BOARD						
10	LOFT	3/4" T&G SHEATHING	5 1/4" WIDE BY 19/32" THK MAPLE	GYPSUM BOARD	GYPSUM BOARD						

	CASEWORK SCHEDULE										
			SIZE								
MARK	COUNT	WIDTH	HEIGHT	DEPTH	FINISH	<b>FABRICATOR</b>	COMMENTS				
B3034	1	2' - 6"	2' - 10 1/2"	2' - 0"	STAINED	BUFFALO CONSTRUCTIONS					
B3634	1	3' - 0"	2' - 10 1/2"	2' - 0"	STAINED	BUFFALO CONSTRUCTIONS					
B3672	1	3' - 0"	6' - 0"	2' - 0"	STAINED	BUFFALO CONSTRUCTIONS					
D2434	3	2' - 0"	2' - 10 1/2"	2' - 0"	STAINED	BUFFALO CONSTRUCTIONS					
D3034	1	2' - 6"	2' - 10 1/2"	2' - 0"	STAINED	BUFFALO CONSTRUCTIONS					
13634	1	3' - 0"	2' - 10 1/2"	2' - 6"	STAINED	BUFFALO CONSTRUCTIONS	ISLAND UNIT FOR RANGE AND DOWNDRAFT				
V2630	1	3' - 0"	2' - 6"	2' - 0"	WHITE	BUFFALO CONSTRUCTIONS					
W2412	2	2' - 0"	1' - 0"	1' - 0"	STAINED	BUFFALO CONSTRUCTIONS					
W2424	1	2' - 0"	2' - 0"	1' - 0"	STAINED	BUFFALO CONSTRUCTIONS					
W3018	1	2' - 6"	1' - 6"	2' - 0"	STAINED	BUFFALO CONSTRUCTIONS					
W3112	1	2' - 7"	1' - 0"	1' - 0"	STAINED	BUFFALO CONSTRUCTIONS					
W3612	1	3' - 0"	1' - 0"	1' - 0"	STAINED	BUFFALO CONSTRUCTIONS					
W3617	1	3' - 1 1/2"	1' - 5"	2' - 0"	STAINED	BUFFALO CONSTRUCTIONS					



TEAM NAME:	TEAM KENTUCKIANA
ADDRESS:	UNIVERSITY OF LOUISVILLE 2301 SOUTH 3RD STREET LOUISVILLE, KY 40292
CONTACT:	SD2013@TEAMKENTUCKIANA.ORG SD2013.TEAMKENTUCKIANA.ORG

CONSULTANTS
-------------

$\sim$			
Ĭ	CLIENT		
		U.S. DEPARTMENT OF ENERGY	
		SOLAR DECATHLON 2013	

U.S. DEPARTMENT OF ENERGY
SOLAR DECATHLON

WWW.SOLARDECATHLON.GOV

	01	10/11/2012	DESIGN DEVELOPMENT
	02	11/20/2012	DD RESUBMISSION
	03	02/14/2013	CONSTRUCTION DOCUMENTS
	04	04/05/2013	CD RESUBMISSION
	05	08/22/2013	AS-BUILT DRAWINGS
-В			
ادا			
	MARK	DATE	DESCRIPTION

ı	LOT NUMBER:	113
L	DRAWN BY:	JAMIE OWENS
I	CHECKED BY:	JAMIE OWENS
	COPYRIGHT:	NONE: PROJECT IS PUBLIC DOMAIN

SHEET TITLE


SCHEDULES

A-601

	INTERIOR FURNITURE									
MARK	TYPE	MANUFACTURE	R	MODEL	DESCRIPTION	COUNT				
	•									
						3				
1	KIVIK SOFA	IKEA		199.040.32	DANSBO	1				
					MEDIUM RED					
3	KIVIK	IKEA		499.040.16	DANSBO	3				
	FOOTSTOOL				MEDIUM RED					
4	GLENN BAR	IKEA		402.032.27	BLACK/CHROME	4				
	STOOLS									
5	LOLLISOFT	RESOURCE				1				
	BUNK BED	FURNITURE								
6	OPPDAL BED	IKEA		198.894.56	53" X 74"	1				

	E	XTERIOR FURNITURE			
Type Mark	Family	Туре	Manufacturer	Description	Count
				,	
Α	Chair - BernhardtD Edge	Chair - BernhardtD Edge	Bernhardt		4
В	Dining_Table_w_Chairs_11374	762 mm x 1525 mm			1

		LIGHTIN	NG FIXTURE SCHEDULE		
MARK	MANUFACTURER	MODEL	TYPE	LAMP	COUNT
LF1	PHILIPS	190236836	BATHROOM VANITY LIGHT	LED	4
LF2	JUNO LIGHTING BY SCHNEIDER ELECTRIC	T271L3HCFSL		LED	9
LF3	PAULMANN	99834-99843	LIVING-ROOM FLOOR LAMP	CFL	1
LF4	JUNO LIGHTING BY SCHNEIDER ELECTRIC	DL112-4-F	CLOSET FIXTURE - CEILING MOUNTED	LED	9
LF5	ALLEN + ROTH	5SZR52PND	BEDROOM FIXTURE - CEILING FAN WITH LIGHT	CFL	2
LF6			UPLIGHT 6" PUCK		8
LF7	COOPER INDUSTRIES, INC	EXTERIOR TOP POST	1LAMP-32W-CFL-120V	CFL	2
LF9	COOPER INDUSTRIES, INC	STEP LIGHT	5.9"-1LAMP-7.5W-LED-120V	LED	11
LF10	JUNO LIGHTING BY SCHNEIDER ELECTRIC	TQJPL2	TRACK LIGHT - PENDANT	LED	3
LF11	JUNO LIGHTING BY SCHNEIDER ELECTRIC	T256LED-27K-SL	TRACK FIXTURE - WALL WASH	LED	3
LF20	COOPER INDUSTRIES, INC	ARCHITECTURAL	WALL_MOUNT_COOPER_INVUE_ENT ENTRI LED	Lamp	6



TE	AM NAME:	TEAM KENTUCKIANA
AD	DRESS:	UNIVERSITY OF LOUISVILLE 2301 SOUTH 3RD STREET LOUISVILLE, KY 40292
CC	NTACT:	SD2013@TEAMKENTUCKIANA.ORG SD2013.TEAMKENTUCKIANA.ORG

CONSULTANTS

CLIENT		
	U.S. DEPARTMENT OF ENERGY	
	SOLAR DECATHLON 2013	
	CLIENT	U.S. DEPARTMENT OF ENERGY



WWW.SOLARDECATHLON.GOV

	01	10/11/2012	DESIGN DEVELOPMENT
	02	11/20/2012	DD RESUBMISSION
	03	02/14/2013	CONSTRUCTION DOCUMENTS
	04	04/05/2013	CD RESUBMISSION
	05	08/22/2013	AS-BUILT DRAWINGS
-в			

ı				
	MARK	DATE		DESCRIPTION
	LOT NUM	BER:	1	13
L	DRAWN B	SY:	J	IAMIE OWENS
	CHECKED	BY:	J	IAMIE OWENS

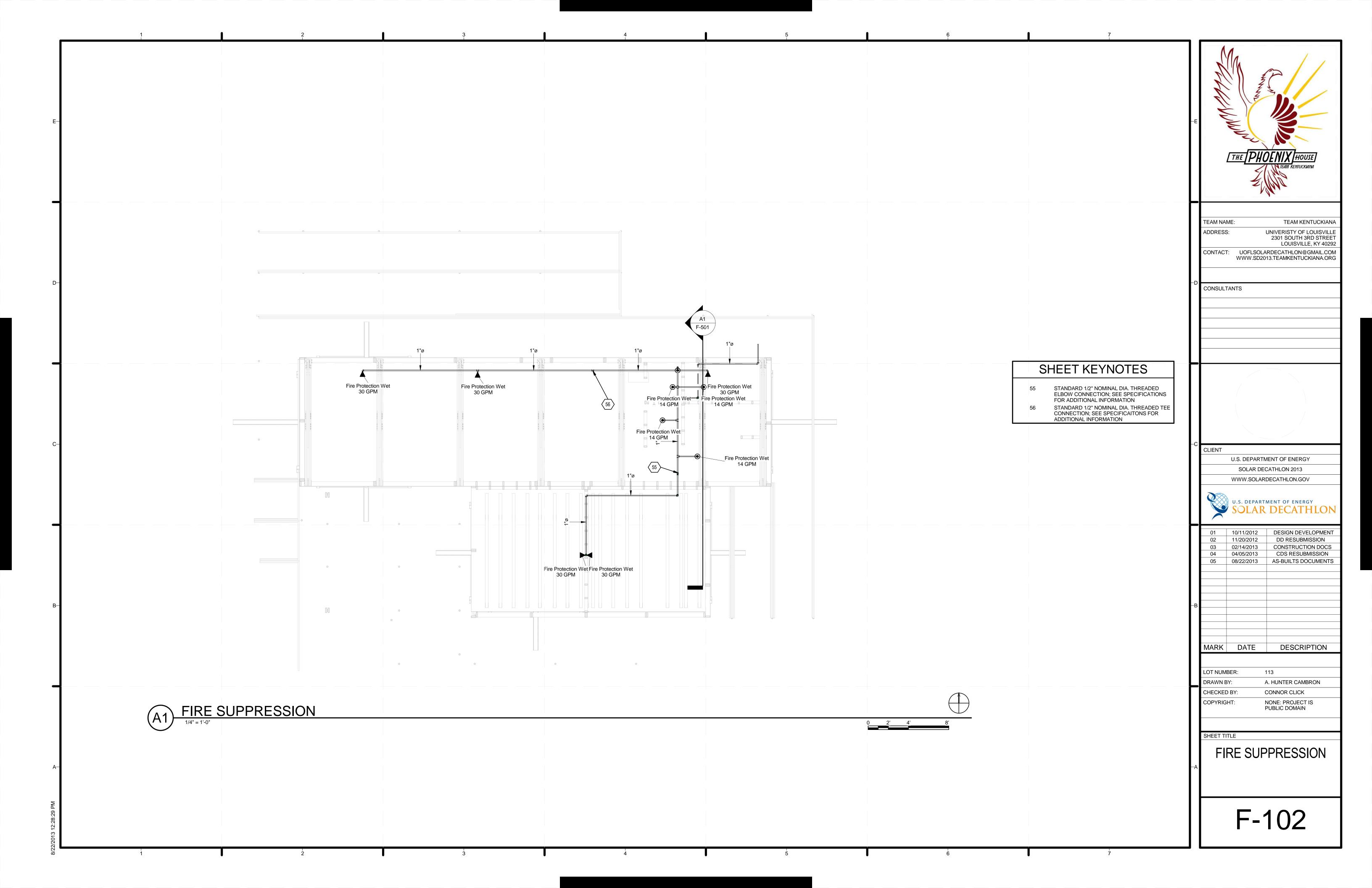
NONE: PROJECT IS PUBLIC DOMAIN

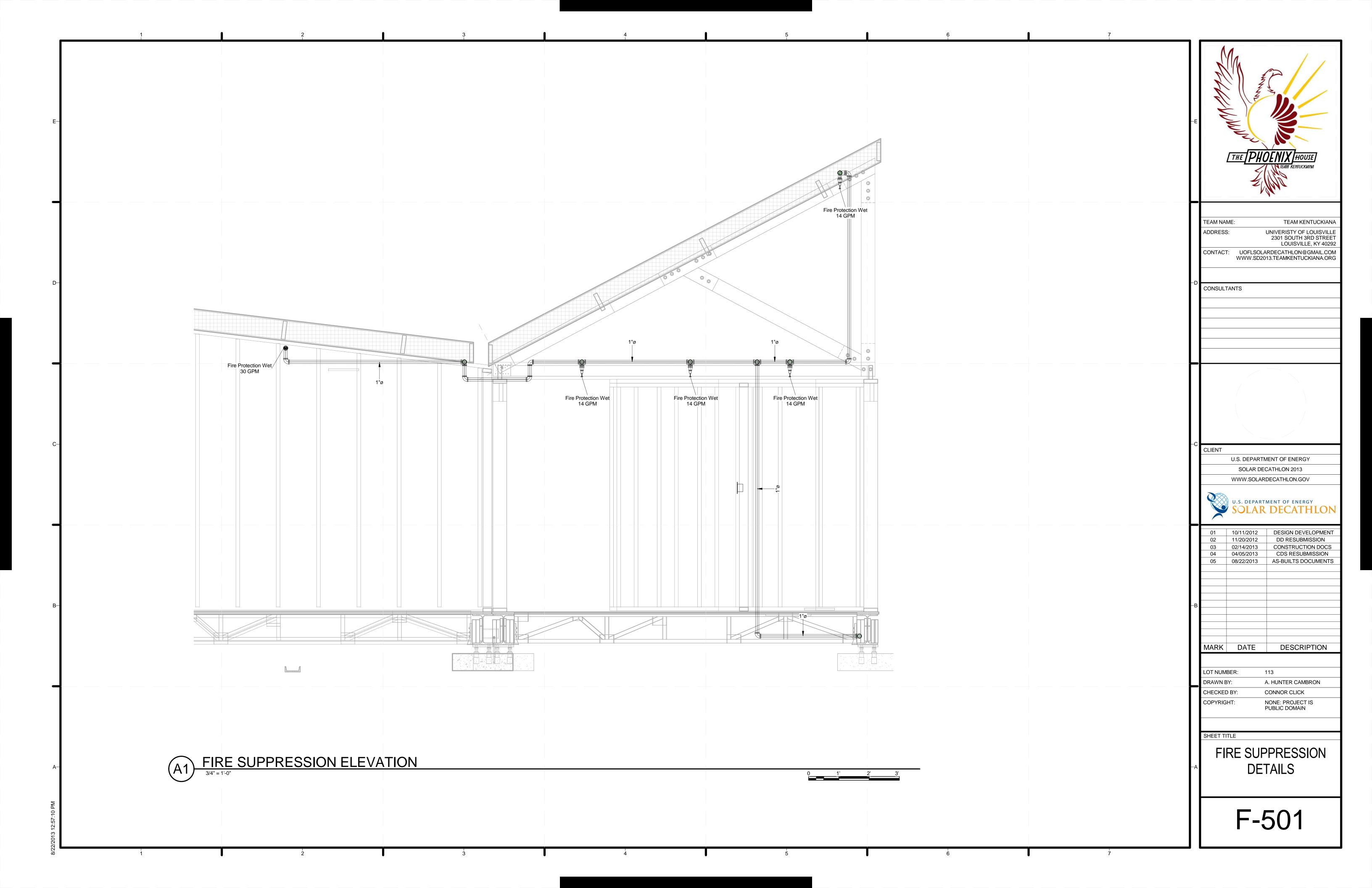
ı
ŀ

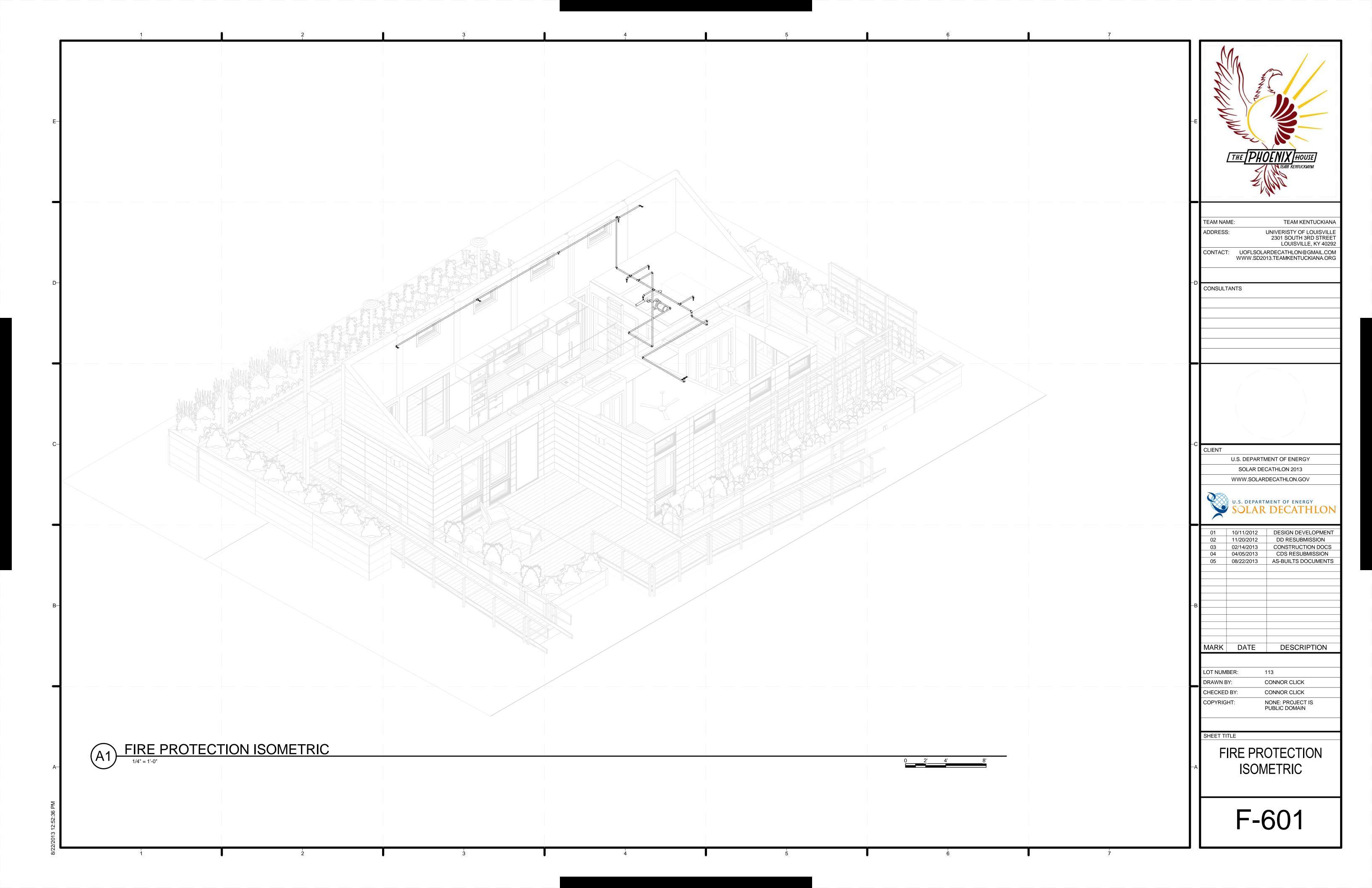
COPYRIGHT:

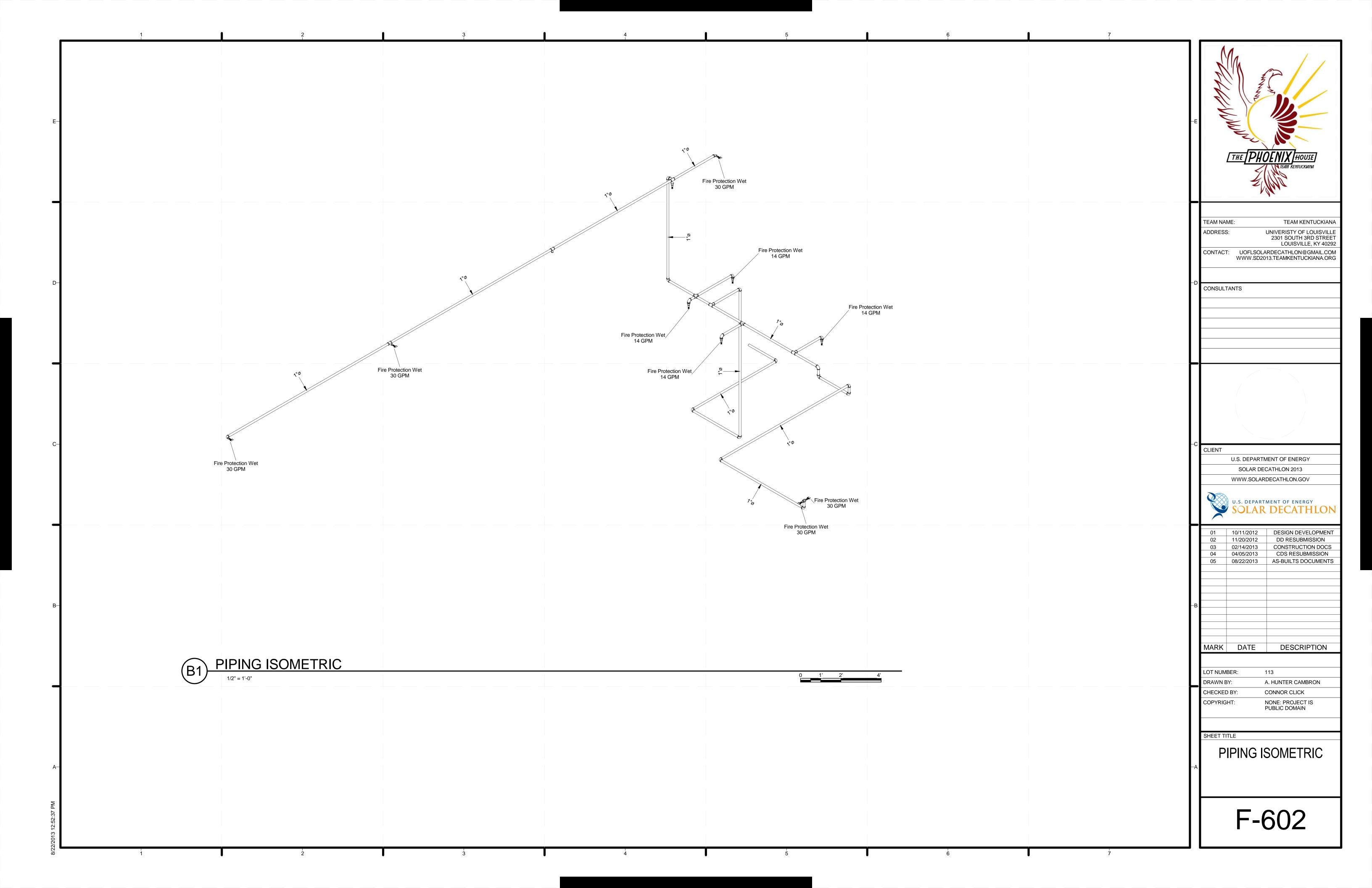
# SCHEDULES

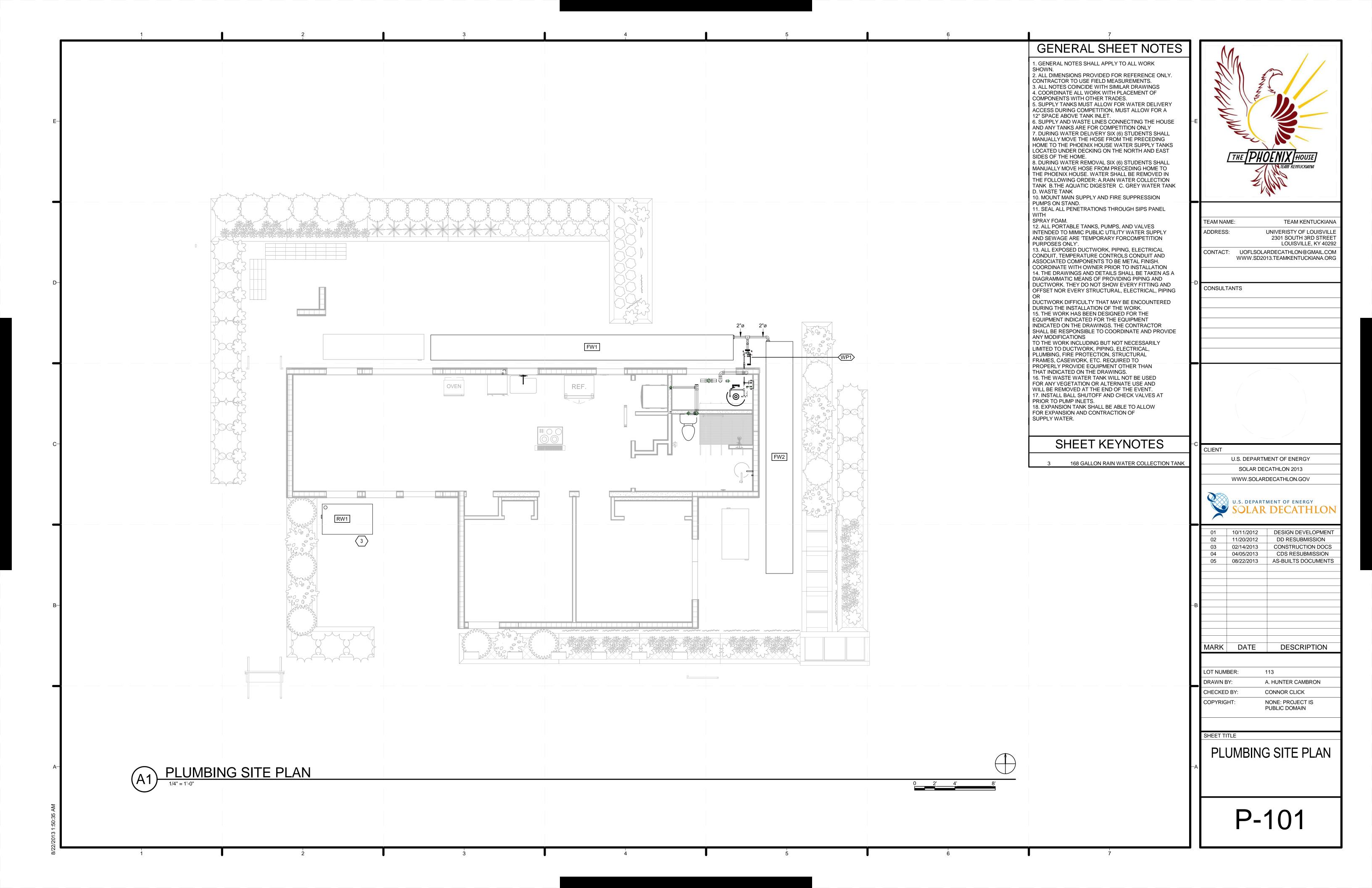
A-602

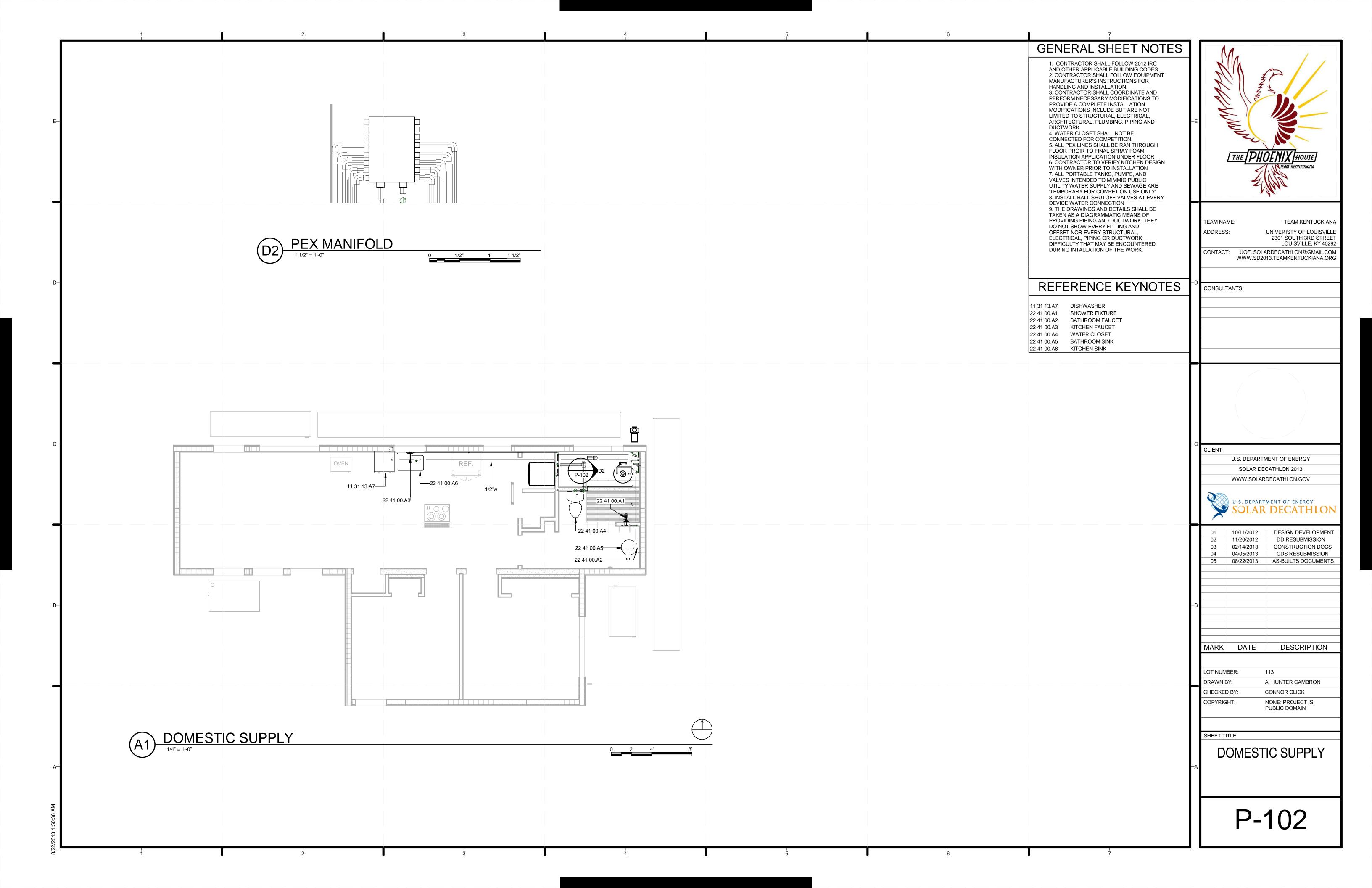


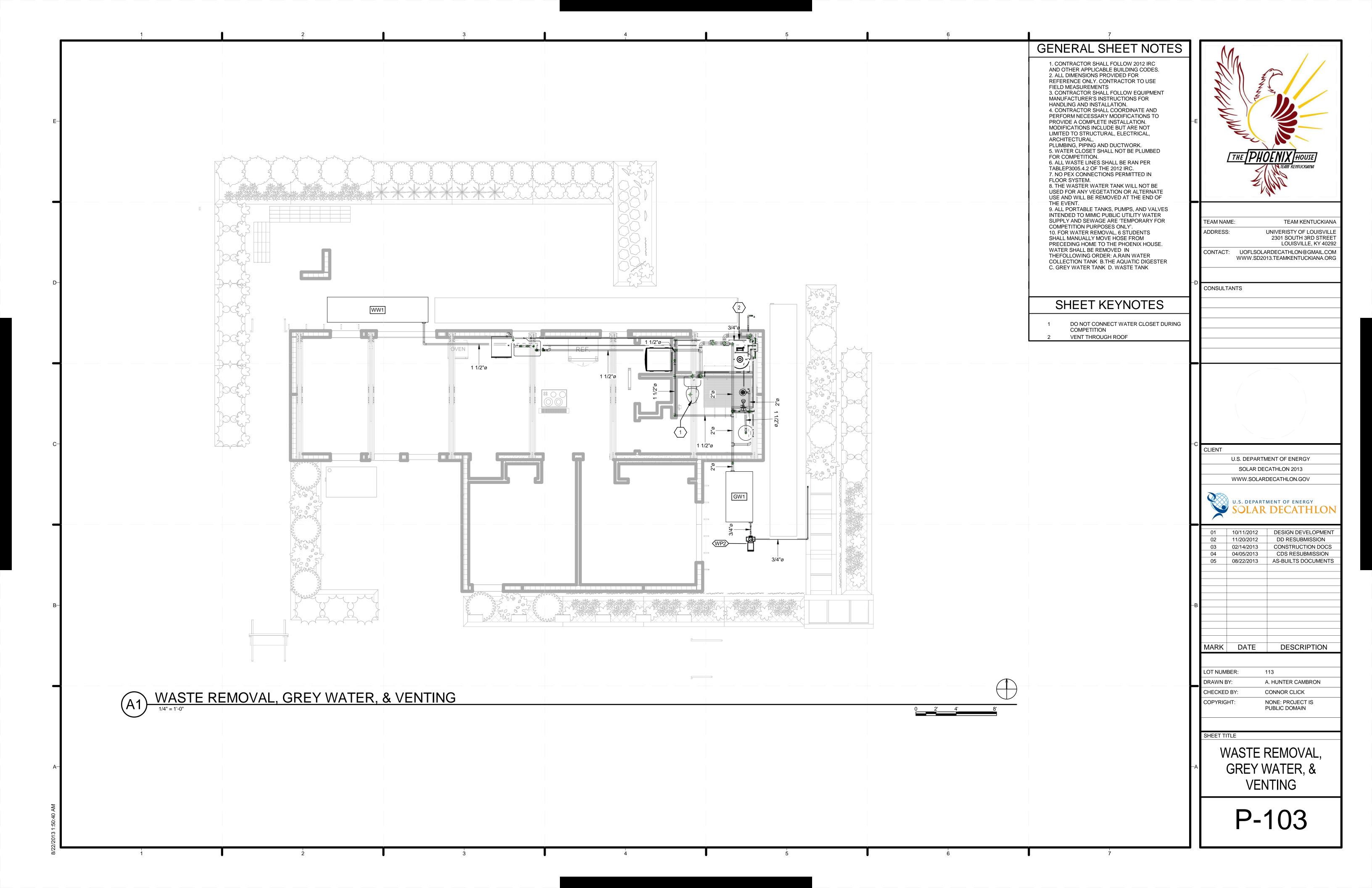


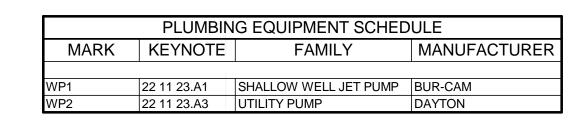












				1		
	TANK SCHEDULE					
Type Mark	Keynote	LENGTH	WIDTH	DEPTH	VOLUME	Description
W1	22 12 00.A1	30'-0"	2'-6"	1'-6"	842 gal	1530 GALLONS COMBINED
N2	22 12 00.A1	23'-0"	2'-8"	1'-6"	688 gal	1530 GALLONS COMBINED
W1	22 12 00.A1	5'-0"	2'-8"	1'-6"	150 gal	150 GALLON
W1	22 12 00.A1	5'-0"	3'-0"	1'-6"	168 gal	168 GALLONS
W1	22 12 00.A1	10'-0"	2'-6"	1'-6"	281 gal	280.5 GALLONS

PLUMBING FIXTURE SCHEDULE						
MARK	DESCRIPTION	MANUFACTURER	MODEL			
PF1	16 PORT MANIFOLD	1	APOLLO	6907984CP		
PF2	DUAL FLUSH WATER CLOSET	1	AMERICAN STANDARD	3381.216		
PF3	Monitor® Scald-Guard® Tub & Shower Trim	1	Delta Faucet	T14485		
PF4	SHOWER DRAIN	1	SCHLUTER	KD2/E/6RE		
PF5	BATHROOM SINK FAUCET	1	PIONEER	121200-H50		
PF6	BATHROOM SINK VANITY	1	ELEMENTS OF DESIGN	ECV1616RCC		
PF7	KITCHEN SINK FAUCET	1	DELTA	9978-DST		
PF8	KITCHEN SINK BASIN	1	GENERAL ELECTRIC	VG2920BLK1		
PF9	DISHWASHER WITH TOP CONTROL	1	GENERAL ELECTRIC	PDWT180VSS		



	TEAM NAME	: TEAM KENTUCKIANA
	ADDRESS:	UNIVERISTY OF LOUISVILLE 2301 SOUTH 3RD STREET LOUISVILLE, KY 40292
	CONTACT:	UOFLSOLARDECATHLON@GMAIL.COM WWW.SD2013.TEAMKENTUCKIANA.ORG

00110	
CONS	ULTANTS

-c		
C	CLIENT	
		U.S. DEPARTMENT OF ENERGY
		SOLAR DECATHLON 2013



WWW.SOLARDECATHLON.GOV

	01	10/11/2012	DESIGN DEVELOPMENT
	02	11/20/2012	DD RESUBMISSION
	03	02/14/2013	CONSTRUCTION DOCS
	04	04/05/2013	CDS RESUBMISSION
	05	08/22/2013	AS-BUILTS DOCUMENTS
-В			

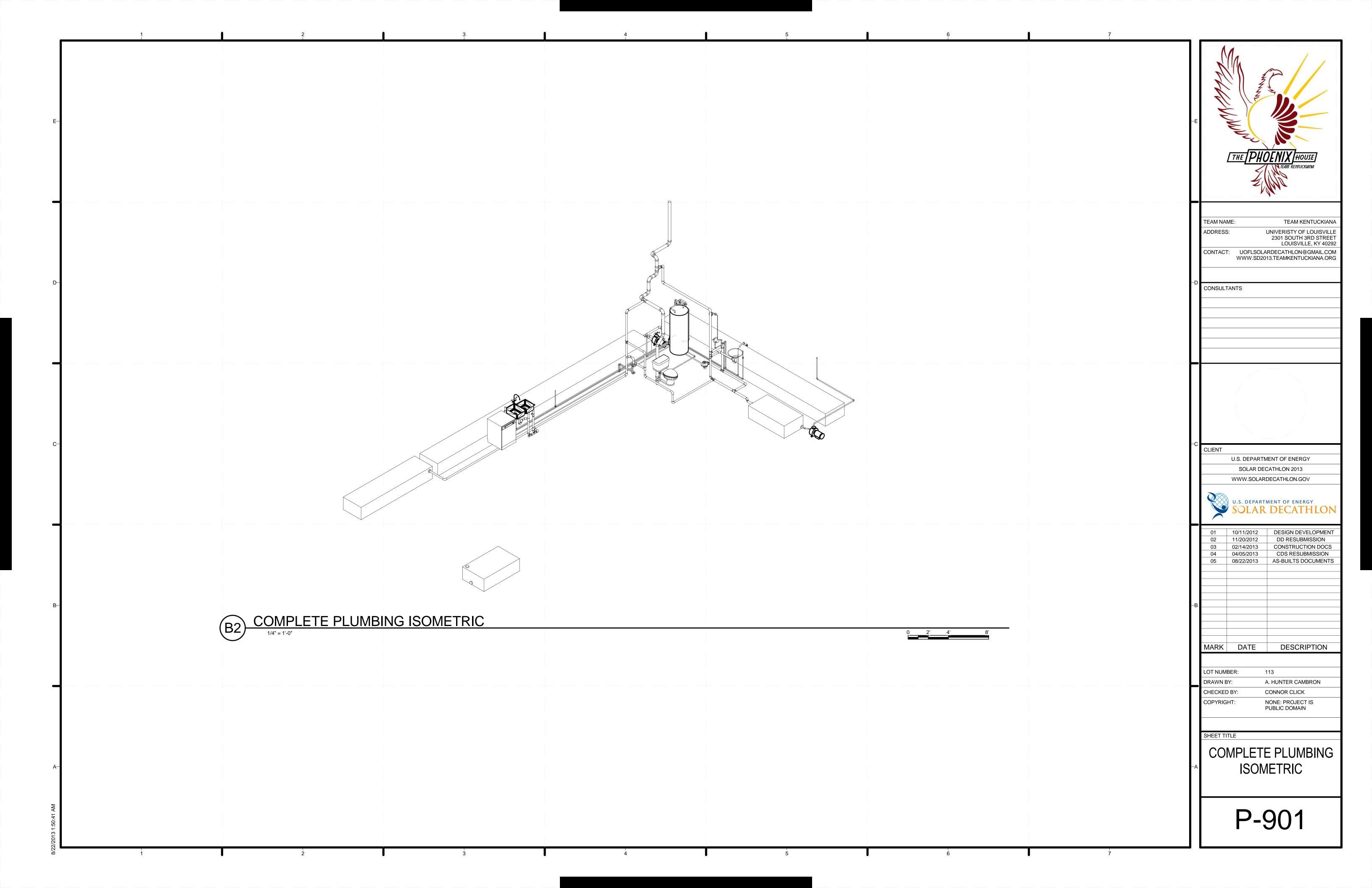
	MARK	DATE	DESCRIPTION		
	LOT NUMBER:		113		
	DRAWN E	BY:	A. HUNTER CAMBRON		
	CHECKED BY:		CONNOR CLICK		
	COPYRIGHT:		NONE: PROJECT IS		

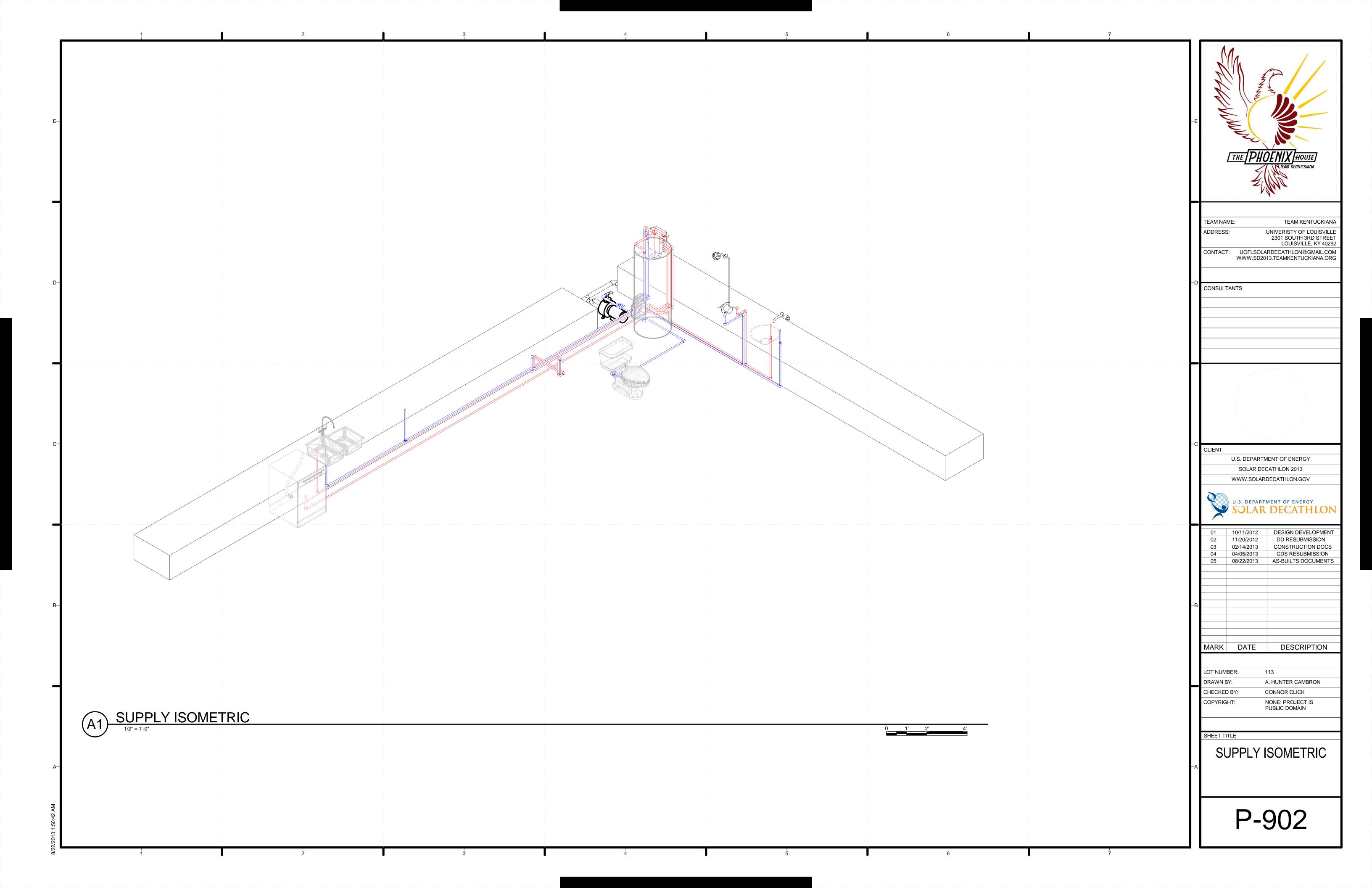
PUBLIC DOMAIN

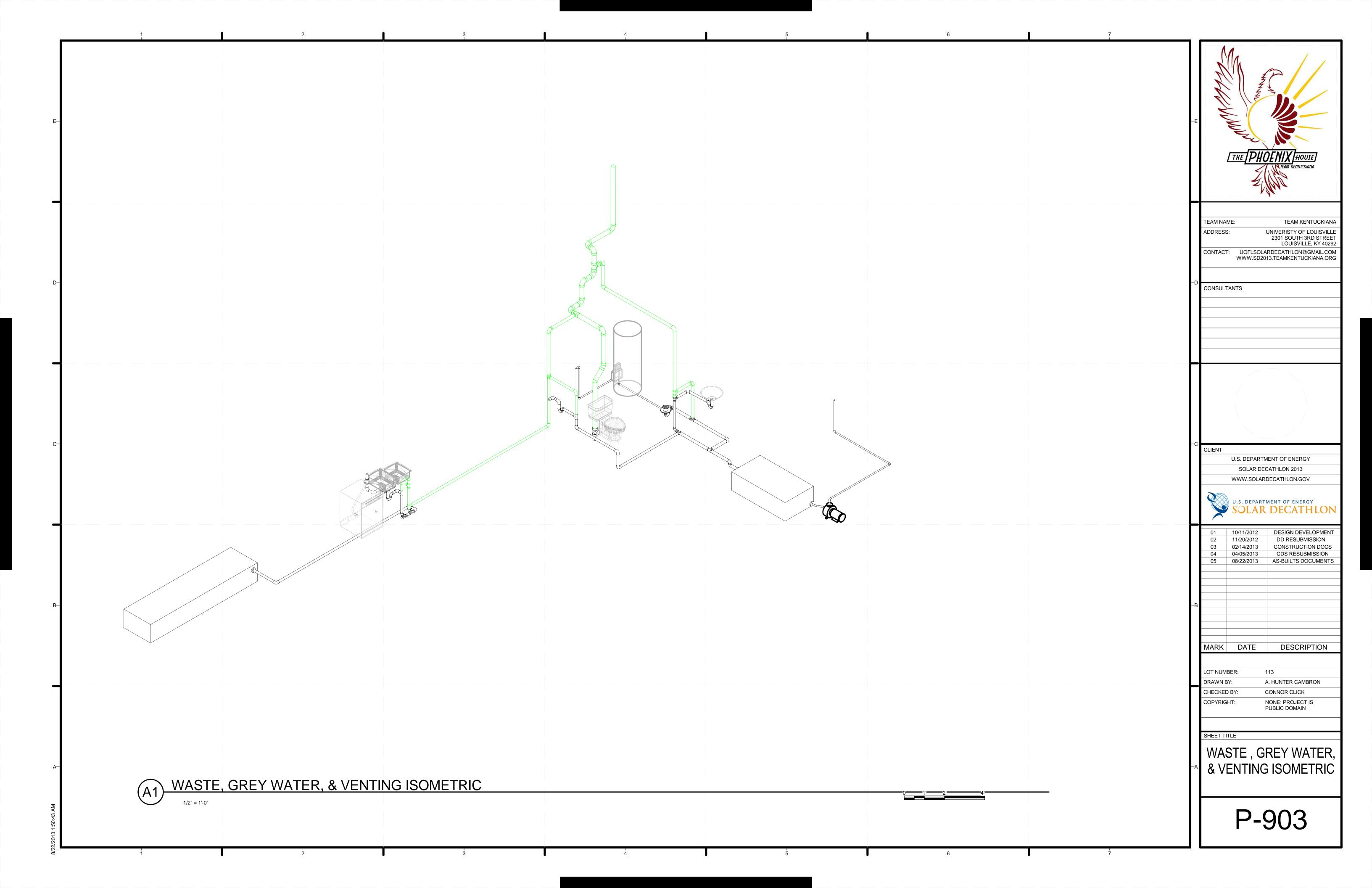
SHEET TITLE

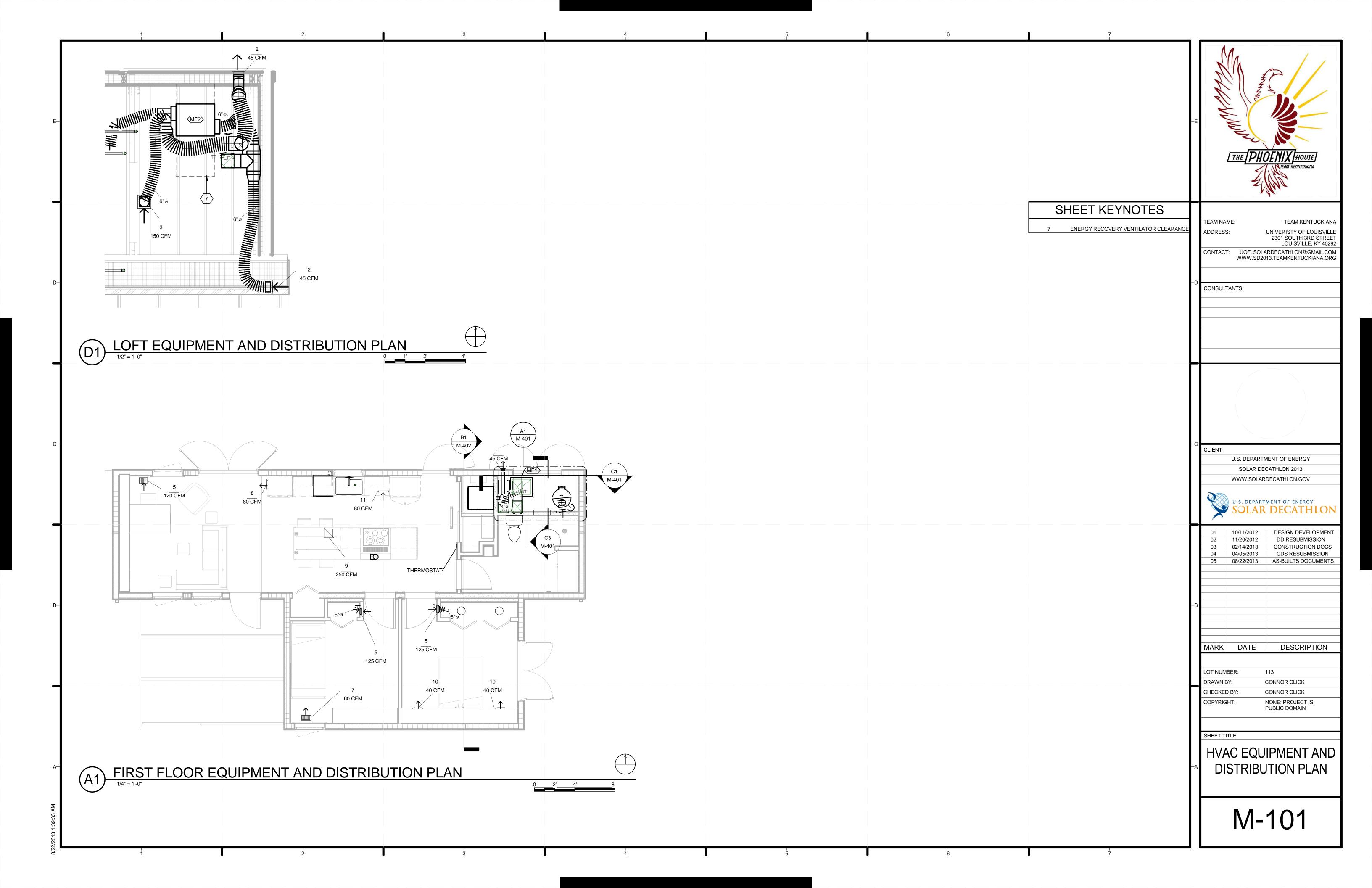
SCHEDULES

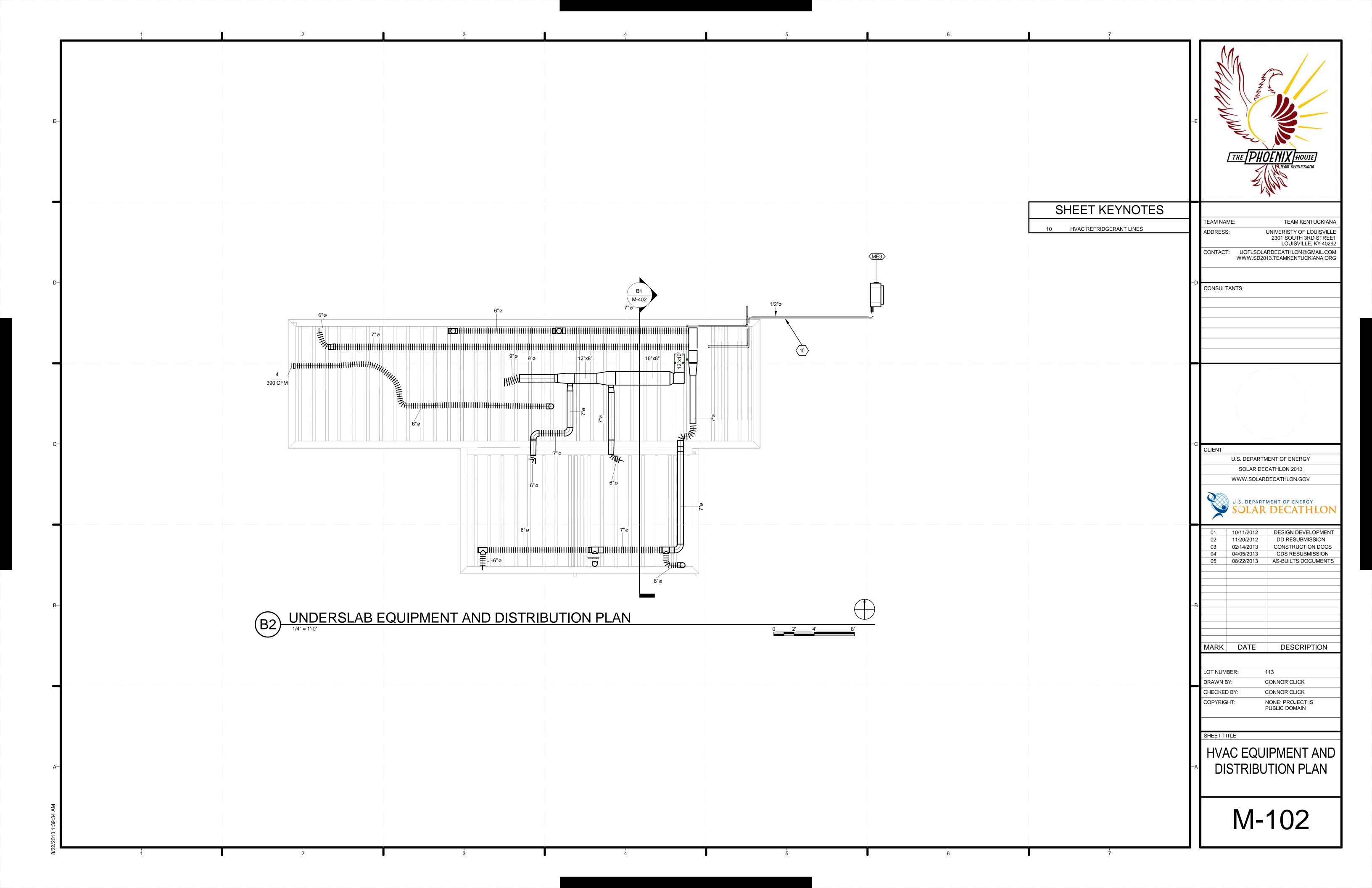
P-601

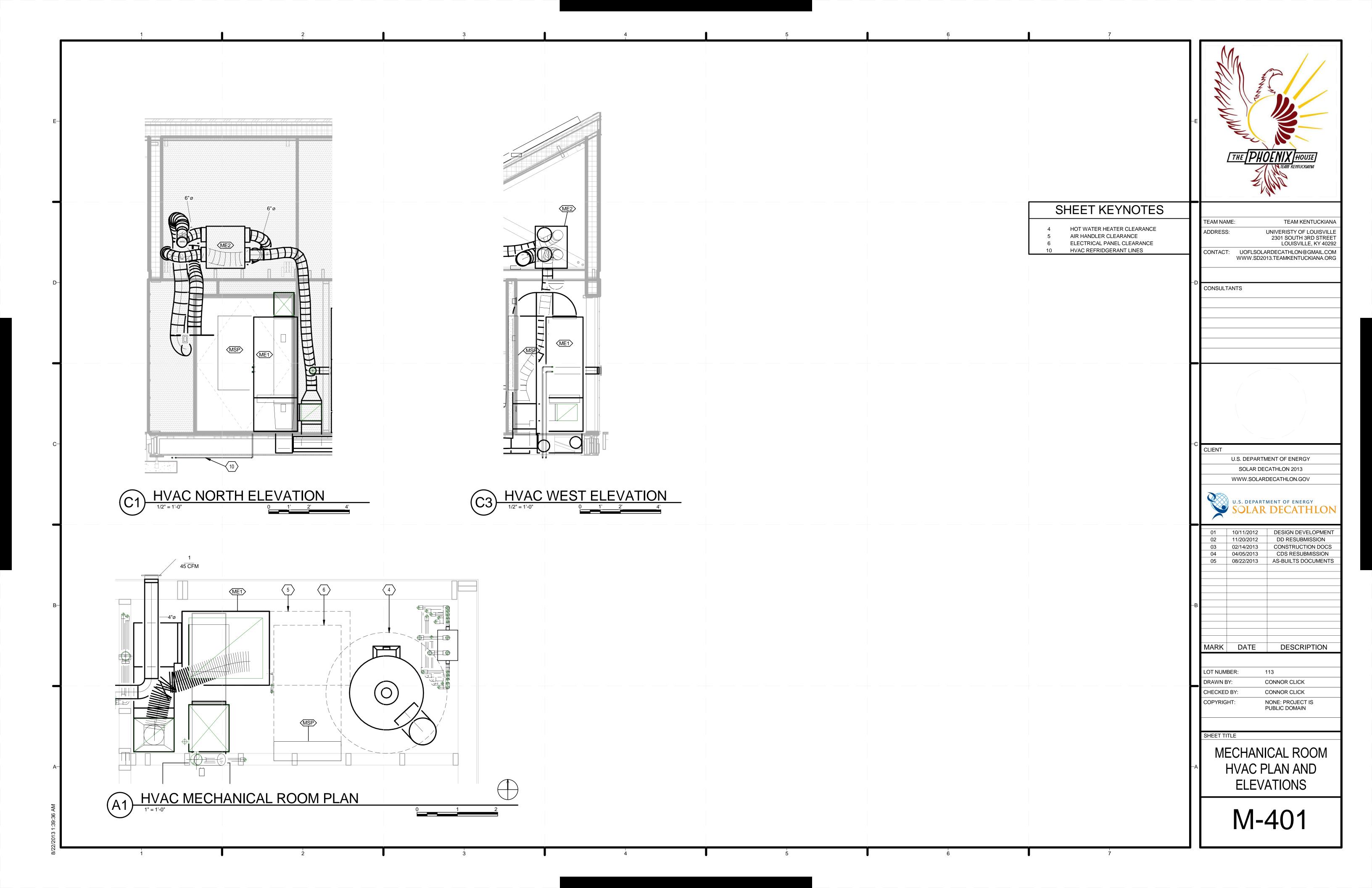
















	DIFFUSERS AND GRILLES						
MARK	COUNT	KEYNOTE	SIZE	FLOW	SYSTEM TYPE	MANUFACTURER	
1	1	23 37 13.A1	4"x4"	45 CFM	SUPPLY AIR	ACCORD	
2	2	23 37 13.A1	6"x6"	45 CFM	SUPPLY AIR	ACCORD	
3	1	23 37 13.A1	6"x6"	150 CFM	SUPPLY AIR	BROAN	
4	1	23 37 13.A1	6"x6"	390 CFM	EXHAUST AIR	ACCORD	
5	1	23 37 13.A1	8"x6"	120 CFM	SUPPLY AIR	ACCORD	
5	2	23 37 13.A1	8"x6"	125 CFM	RETURN AIR	ACCORD	
6	1	23 37 13.A1	8"x8"	150 CFM	SUPPLY AIR	ACCORD	
7	1	23 37 13.A1	10"x4"	60 CFM	SUPPLY AIR	ACCORD	
8	1	23 37 13.A1	10"x4"	80 CFM	SUPPLY AIR	ACCORD	
9	1	23 37 13.A1	10"x10"	250 CFM	RETURN AIR	ACCORD	
10	2	23 37 13.A1	12"x2"	40 CFM	SUPPLY AIR	ACCORD	
11	1	23 37 13.A1	12"x2"	80 CFM	SUPPLY AIR	ACCORD	

DUCT FITTING SCHEDULE							
MARK	COUNT	KEYNOTE	FAMILY	SIZE	MANUFACTURER		
1	1	23 31 13.19	RECTANGLULAR TO ROUND TRANSITION - ANGLE	4"x4"-4"ø	SNAP-RITE		
2	1	23 31 13.19	ROUND ELBOW	4"ø-4"ø	SNAP-RITE		
3	5	23 31 13.19	ROUND TO RECTANGULAR TRANSITION - LENGTH	6"x6"-6"ø	SNAP-RITE		
4	2	23 37 13.A1	ROUND ENDCAP	6"ø	SNAP-RITE		
5	3	23 31 13.19	ROUND ELBOW	6"ø-6"ø	SNAP-RITE		
6	2	23 31 13.19	ROUND TEE - STRAIGHT1	6"ø-6"ø	SNAP-RITE		
7	2	23 31 13.19	Round Wye - Single Lateral	6"ø-6"ø	SNAP-RITE		
8	2	23 31 13.19	ROUND TO RECTANGULAR TRANSITION - LENGTH	7"ø-6"x6"	SNAP-RITE		
9	1	23 31 13.19	Round Transition - DTL	7"ø-6"ø	SNAP-RITE		
10	2	23 31 13.19	Round Transition - Length	7"ø-6"ø	SNAP-RITE		
11	2	23 31 13.19	Round Transition Straight Tee - DTL	7"ø-6"ø-6"ø	SNAP-RITE		
12	3	23 31 13.19	ROUND ELBOW	7"ø-7"ø	SNAP-RITE		
13	1	23 31 13.19	Round Union	7"ø-7"ø	SNAP-RITE		
14	1	23 31 13.19	Round Transition Straight Tee - DTL	7"ø-7"ø-6"ø	SNAP-RITE		
15	3	23 31 13.19	RECTANGLULAR TO ROUND TRANSITION - ANGLE	8"x6"-6"ø	SNAP-RITE		
16	1	23 31 13.19	ROUND TO RECTANGULAR TRANSITION - LENGTH	8"x8"-8"ø	SNAP-RITE		
17	1	23 31 13.19	GeoSpring Fitting	8"ø	SNAP-RITE		
18	4	23 31 13.19	Round Transition - DTL	8"ø-6"ø	SNAP-RITE		
19	1	23 31 13.19	ROUND ELBOW	8"ø-8"ø	SNAP-RITE		
20	3	23 31 13.19	Round Wye - Single Lateral	8"ø-8"ø-8"ø	SNAP-RITE		
21	1	23 31 13.19	ROUND TO RECTANGULAR TRANSITION - LENGTH	10"x4"-6"ø	SNAP-RITE		
22	1	23 31 13.19	ROUND TO RECTANGULAR TRANSITION - LENGTH	10"x6"-7"ø	SNAP-RITE		
23	1	23 31 13.19	ROUND TO RECTANGULAR TRANSITION - LENGTH	10"x8"-9"ø	SNAP-RITE		
24	1	23 31 13.19	ROUND TO RECTANGULAR TRANSITION - LENGTH	10"x10"-9"ø	SNAP-RITE		
25	1	23 31 13.19	RECTANGULAR SHARP THROAT RADIUS HEEL ELBOW - DTL	10"x12"-10"x12"	SNAP-RITE		
26	1	23 31 13.19	RECTANGULAR TEE WITH TRANSITION - BEVELED	10"x12"-10"x12"-6"x6"	SNAP-RITE		
27	1	23 31 13.19	RECTANGULAR TEE WITH TRANSITION - BEVELED	12"x8"-10"x8"-6"x6"	SNAP-RITE		
28	2	23 31 13.19	RECTANGULAR SHARP THROAT RADIUS HEEL ELBOW - DTL	12"x10"-12"x10"	SNAP-RITE		
29	1	23 31 13.19	RECTANGULAR TRANSITION - LENGTH	12"x14"-10"x14"	SNAP-RITE		
30	1	23 31 13.19	RECTANGULAR TEE - REDUCING	14"x10"-8"x10"-6"x10"	SNAP-RITE		
31	2	23 31 13.19	Rectangular Elbow - Sharp Throat - Radius Heel	14"x12"-14"x12"	SNAP-RITE		
32	1	23 31 13.19	RECTANGULAR TEE WITH TRANSITION - BEVELED	16"x8"-12"x8"-6"x6"	SNAP-RITE		
33	1	23 31 13.19	RECTANGULAR TRANSITION - LENGTH	16"x8"-12"x10"	SNAP-RITE		

			DUCT SCHEDULE		
MARK	SIZE	KEYNOTE	TYPE	LENGTH	MANUFACTURER
1	4"ø	23 31 13.16	ROUND DUCT	2'-11 1/2"	SNAP-RITE
	7"ø	23 31 13.16	ROUND DUCT	23'-0"	SNAP-RITE
20	8"ø	23 31 13.16	ROUND DUCT	7 1/4"	SNAP-RITE
5	9"ø	23 31 13.16	ROUND DUCT	3'-6"	SNAP-RITE
8	12"x8"	23 31 13.13	RECTANGULAR DUCT	2'-3"	SNAP-RITE
	12"x10"	23 31 13.13	RECTANGULAR DUCT	2'-6 3/4"	SNAP-RITE
10	12"x14"	23 31 13.13	RECTANGULAR DUCT	5'-1 3/4"	SNAP-RITE
11	14"x12"	23 31 13.13	RECTANGULAR DUCT	1 1/2"	SNAP-RITE
12	16"x8"	23 31 13.13	RECTANGULAR DUCT	5'-5"	SNAP-RITE
13	18"x22"	23 31 13.13	RECTANGULAR DUCT	4 1/2"	SNAP-RITE

		MECHANICAL EQUIPMENT SCHEDULE	
MARK	KEYNOTE	FAMILY	MANUFACTURER
	•		·
ME1	23 81 26	AIR HANDLING UNIT - SPLIT SYSTEM - VERTICAL - UOFL	DAIKIN
ME2	23 72 13	ECONOMIZER MODULE - UOFL	ULTIMATEAIR
ME3	23 62 13	CONDENSER - AIR COOLED - HORIZONTAL - 17-265 MBH - UOFL	DAIKIN



TEAM NAME:	TEAM KENTUCKIANA
ADDRESS:	UNIVERISTY OF LOUISVILLE 2301 SOUTH 3RD STREET LOUISVILLE, KY 40292
CONTACT:	UOFLSOLARDECATHLON@GMAIL.COM WWW.SD2013.TEAMKENTUCKIANA.ORG

CONSULTANTS	

 CLIENT	
	U.S. DEPARTMENT OF ENERGY
	SOLAR DECATHLON 2013

	U.S. DEPARTMENT OF ENERGY SOLAR DECATHLON

WWW.SOLARDECATHLON.GOV

	01	10/11/2012	DESIGN DEVELOPMENT
	02	11/20/2012	DD RESUBMISSION
	03	02/14/2013	CONSTRUCTION DOCS
	04	04/05/2013	CDS RESUBMISSION
	05	08/22/2013	AS-BUILTS DOCUMENTS
-В			

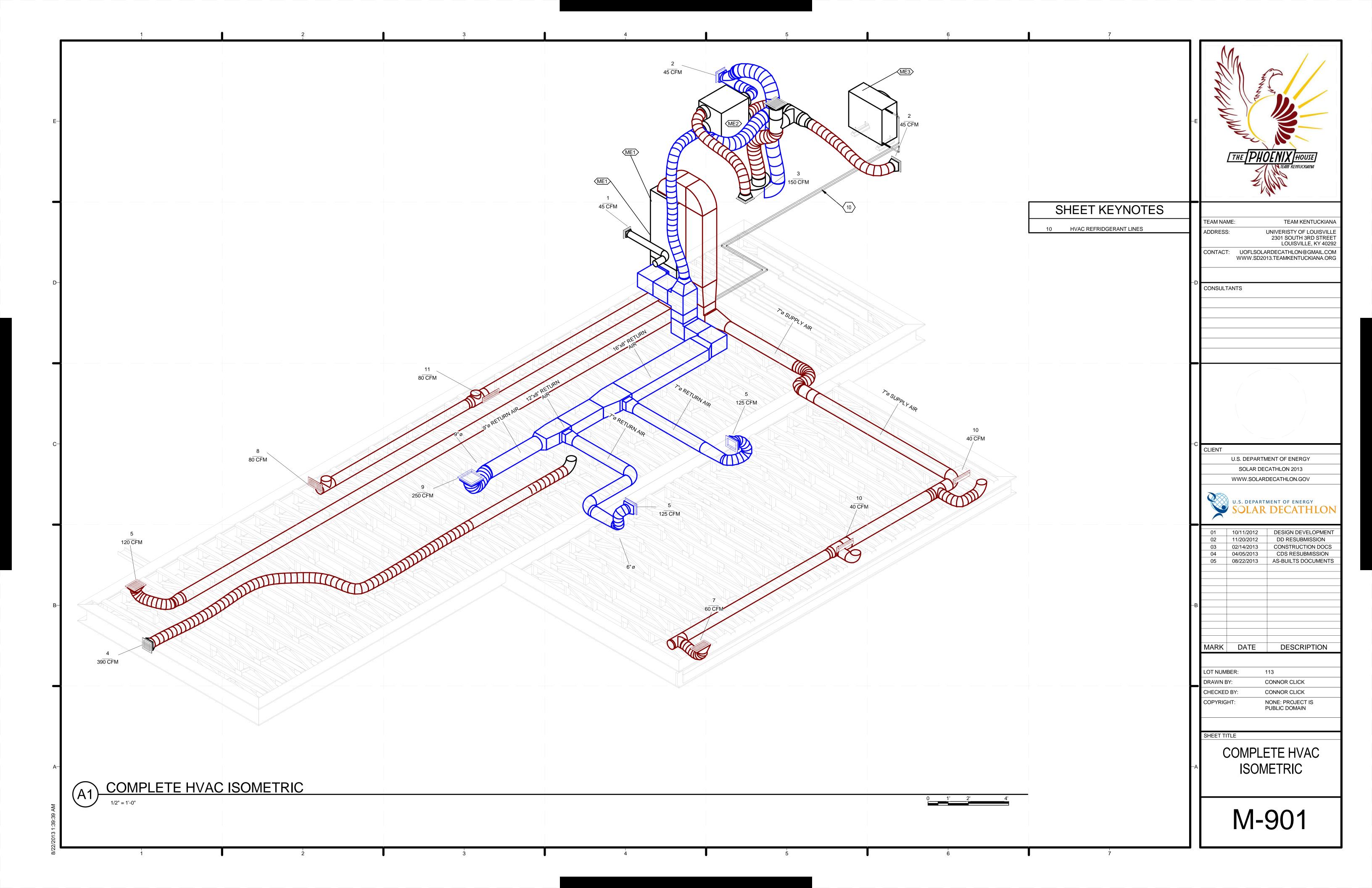
	MARK	DATE	DESCRIPTION		
	LOT NUM	BER:	113		
	DRAWN BY:		CONNOR CLICK		
	CHECKED BY:		CONNOR CLICK		

COPYRIGHT: NONE: PROJEC PUBLIC DOMAIN	

SHEET TITLE

**HVAC SCHEDULES** 


M-601



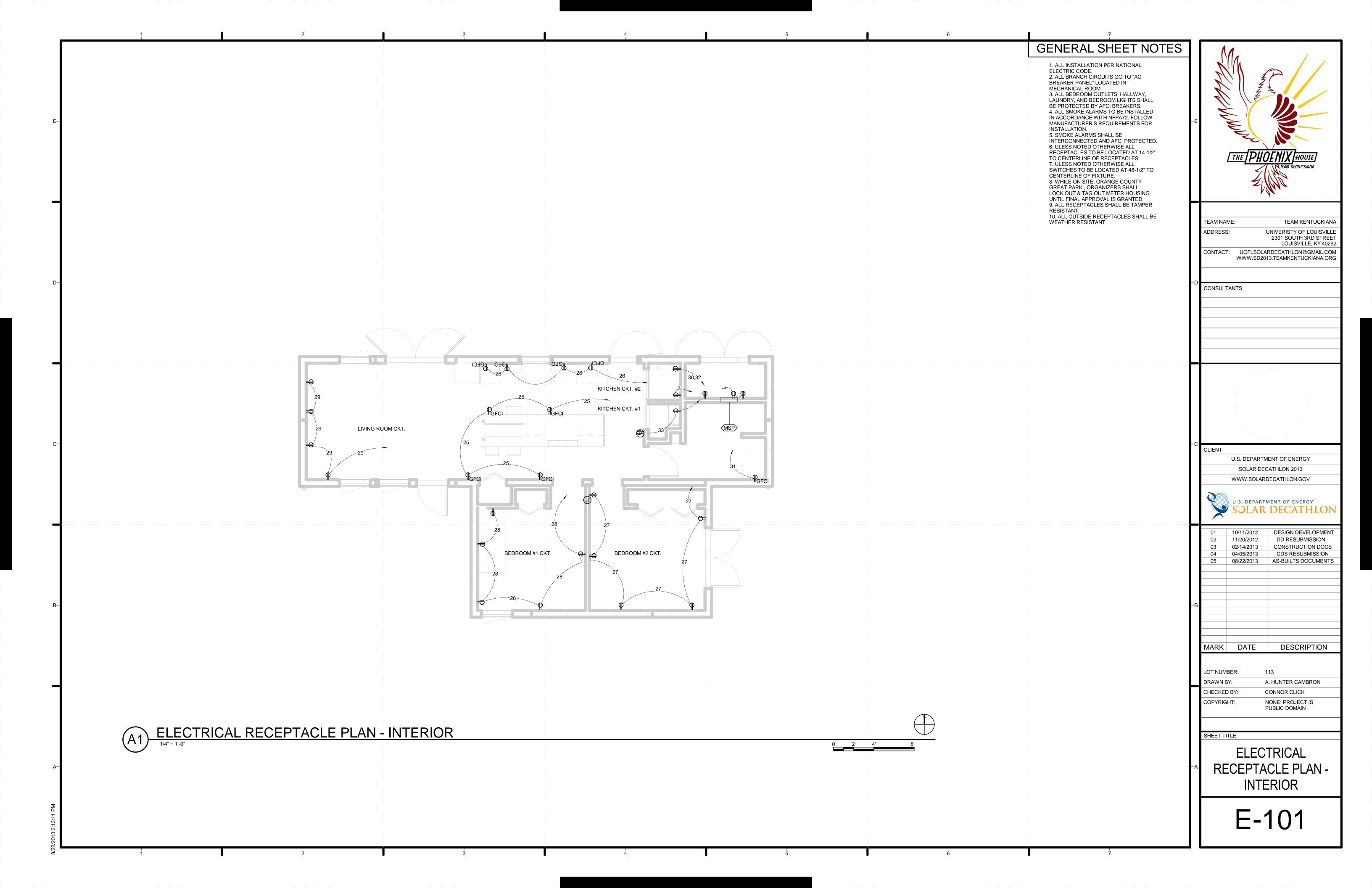
1	2	3	4	5 -	6	7	
					SYMBOLS		£ C
				MARK	DESCRIPTION		
E-					220V RECEPTACLE		
					DUPLEX RECEPTACLE		THE PHOENIX HOUSE
				GFCI	DUPLEX RECEPTACLE GFCI		TEAM NAME: TEAM KENTUCKIANA  ADDRESS: UNIVERISTY OF LOUISVILLE 2301 SOUTH 3RD STREET LOUISVILLE, KY 40292  CONTACT: UOFLSOLARDECATHLON@GMAIL.COM WWW.SD2013.TEAMKENTUCKIANA.ORG
D-				WP	WEATHER PROOF RECEPTACLE		-D CONSULTANTS
					TOGGLE LIGHTING SWITCH		
					VOICE/DATA (TIA 568A)		
C-					COAX CABLE		-c
				J	JUNCTION BOX		CLIENT  U.S. DEPARTMENT OF ENERGY  SOLAR DECATHLON 2013  WWW.SOLARDECATHLON.GOV
				S	SMOKE DETECTOR		01 10/11/2012 DESIGN DEVELOPMENT 02 11/20/2012 DD RESUBMISSION
					CIRCUIT BREAKER PANEL CONNECTION LEADER		03         02/14/2013         CONSTRUCTION DOCS           04         04/05/2013         CDS RESUBMISSION           05         08/22/2013         AS-BUILTS DOCUMENTS
B				3	THREE-WAY TOGGLE LIGHTING SWTICH		-В
				4	FOUR-WAY TOGGLE LIGHTING SWITCH		MARK DATE DESCRIPTION  LOT NUMBER: 113  DRAWN BY: JASON GILL
							CHECKED BY: CONNOR CLICK  COPYRIGHT: NONE: PROJECT IS PUBLIC DOMAIN  SHEET TITLE
A							ELECTRICAL SYMBOLS AND NOTES
22/2013 2:06:37 PM							E-001

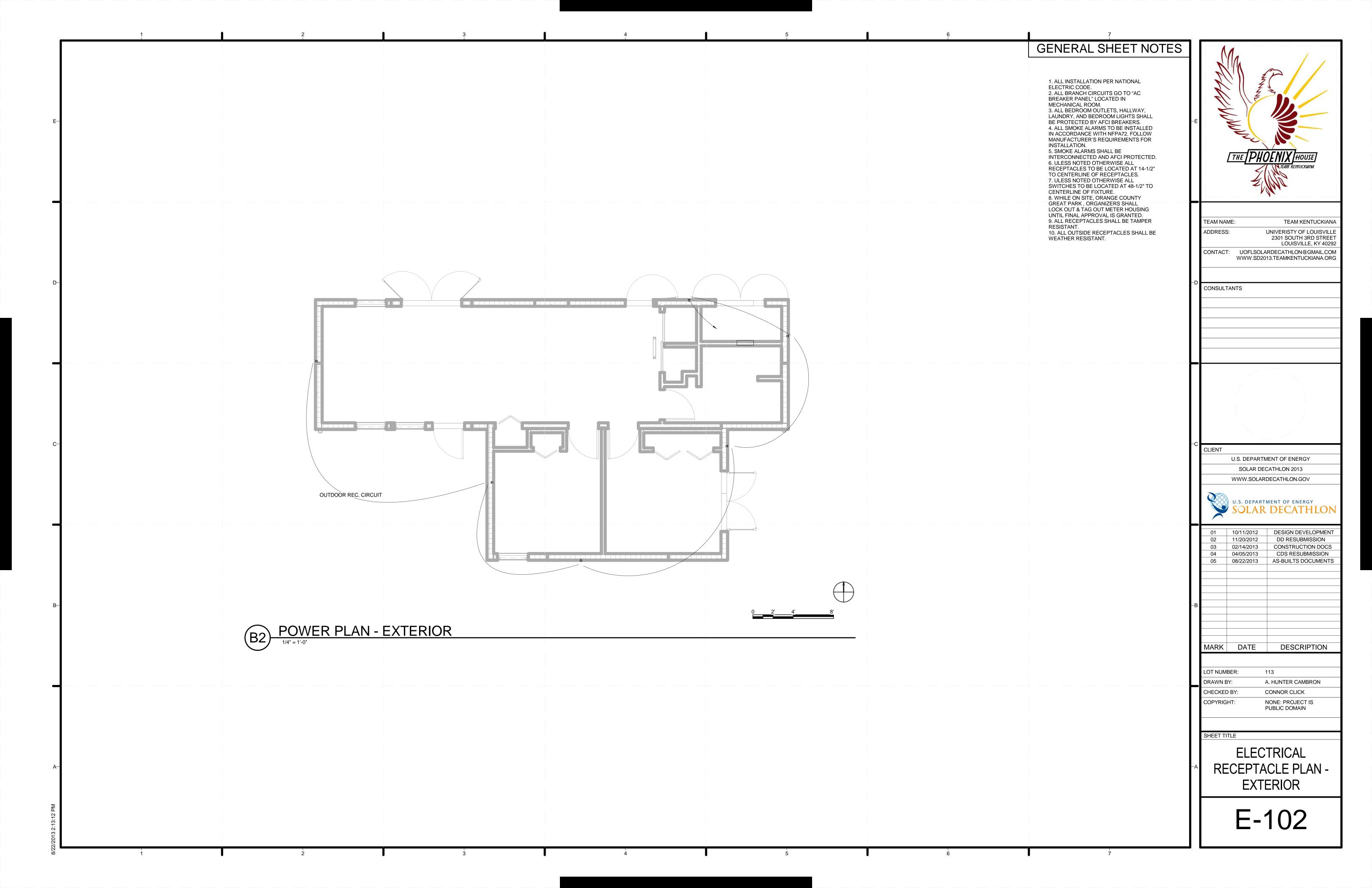
MODULE SPECIFICATIONS	
MANUFACTURER	SUNPREME
MODEL	GX 290 AR
P_MAX	290W
V_OC	49V
I_SC	8.2A
V_MP	37.9V
I_MP	7.7A
SERIES FUSE RATING	15A
MAX SYSTEM VOLTAGE	600V
LISTING ORGANIZATION	UL 1703
SOLAR ARRAY ASSUMPTIONS	
NUMBER OF MODULES IN SERIES/ARRAY	9
NUMBER OF ARRAYS	3
TOTAL NUMBER OF MODULES IN SYSTEM	27
AMB. TEMP	46 +/- 2OC
LOWEST TEMP.	-40C
HIGHEST TEMP.	85C
V TEMP ADJ	-0.20%/OC
I TEMP ADJ	+0.05%/OC
INVERTER SPECIFICATIONS	
MANUFACTURER	SCHNEIDER ELECTRIC
MODEL	CONEXT TX 2800 NA
MAX DC INPUT VOLTAGE	600 VDC
MAX INPUT I_SC	24A
MAX INPUT CURRENT	15.5A
OUTPUT POWER	2800W
NOMINAL OUTPUT CURRENT	11.8A
MAX OUTPUT CURRENT	15A
AC OPERATING VOLTAGE RANGE	212 - 263V
POWER FACTOR	>0.99
SOLAR POWER CALCULATIONS	
MAX DC WATTS/INVERTER	2,610 WATT
MAX TOTAL DC WATTS (3 INVERTERS)	7,830 WATT


	ELECTRICAL CIRCUIT SCHEDULE				
LOAD NAME	LOAD CLASSIFICATION	APPARENT LOAD	VOLTAGE	APPARENT CURRENT	RATING
			1		
OUTDOOR RECEPTACLES	Receptacle	1080 VA	120 V	9 A	20 A
TELEPHONE					
COOKTOP	Power	3700 VA	240 V	15 A	20 A
200 A, 120 V/240 V, Single Phase, 3 Wires	Other; Power; Lighting; Receptacle; Cooling; Appliance - Dwelling Unit	22206 VA	240 V	93 A	20 A
PV ARRAY 2	Other	0 VA	120 V	0 A	20 A
PV ARRAY 1	Other	0 VA	120 V	0 A	20 A
IGHTING	Lighting	0 VA	120 V	0 A	20 A
POWER	Power	4000 VA	220 V	18 A	20 A
POWER	Power	4000 VA	220 V	18 A	20 A
POWER	Power	4000 VA	220 V	18 A	20 A
POWER	Power	4000 VA	220 V	18 A	20 A
CONTROLS					
RYER	Receptacle	0 VA	240 V	0 A	20 A
OTHER	Other	1092 VA	120 V	9 A	20 A
(ITCHEN LIGHTING 1 OF 2	Other	0 VA	120 V	0 A	20 A
(ITCHEN LIGHTING 2 OF 2	Other	0 VA	120 V	0 A	20 A
OUTDOOR LIGHTING (FRONT)	Lighting	112 VA	120 V	1 A	20 A
OUTDOOR LIGHTING (BACK)	Other; Lighting	90 VA	120 V	1 A	20 A
COOLING	Cooling	10816 VA	240 V	45 A	20 A
PPLIANCE - DWELLING UNIT	Appliance - Dwelling Unit	373 VA	120 V	3 A	20 A
COOLING	Cooling	598 VA	240 V	2 A	20 A
PPLIANCE - DWELLING UNIT	Appliance - Dwelling Unit	75 VA	120 V	1 A	20 A
PPLIANCE - DWELLING UNIT	Appliance - Dwelling Unit	208 VA	240 V	1 A	20 A
POWER	Power	500 VA	220 V	2 A	20 A
RECEPTACLE	Receptacle	180 VA	120 V	2 A	20 A
ITCHEN #1	Receptacle	264 VA	120 V	2 A	20 A
ITCHEN #2	Receptacle	264 VA	120 V	2 A	20 A
RECEPTACLE	Receptacle	900 VA	120 V	8 A	20 A
BEDROOM #1 CKT.	Other; Receptacle	900 VA	120 V	8 A	20 A
RECEPTACLE	Receptacle	720 VA	120 V	6 A	20 A
RECEPTACLE	Receptacle	66 VA	120 V	1 A	20 A
RECEPTACLE	Receptacle	360 VA	120 V	3 A	20 A
RECEPTACLE	Receptacle	0 VA	240 V	0 A	20 A
POWER	Power	1200 VA	240 V	5 A	20 A
DATA	1 Owel	1200 VA	240 V	3 A	20 /
DATA					
DATA					
DATA					
CONTROLS					
OTHER	Other	0.1/4	120 V	0 A	20 A
		0 VA			
OTHER	Other	0 VA	120 V 120 V	0 A	20 A
OTHER	Other	0 VA		0 A	20 A
Other	Other	0 VA	120 V	0 A	20 A
Other	Other	0 VA	120 V	0 A	20 A
Receptacle	Receptacle	360 VA	120 V	3 A	20 A
Receptacle	Receptacle	180 VA	120 V	2 A	20 A
Other	Other	0 VA	120 V	0 A	20 A
Other	Other	0 VA	120 V	0 A	20 A

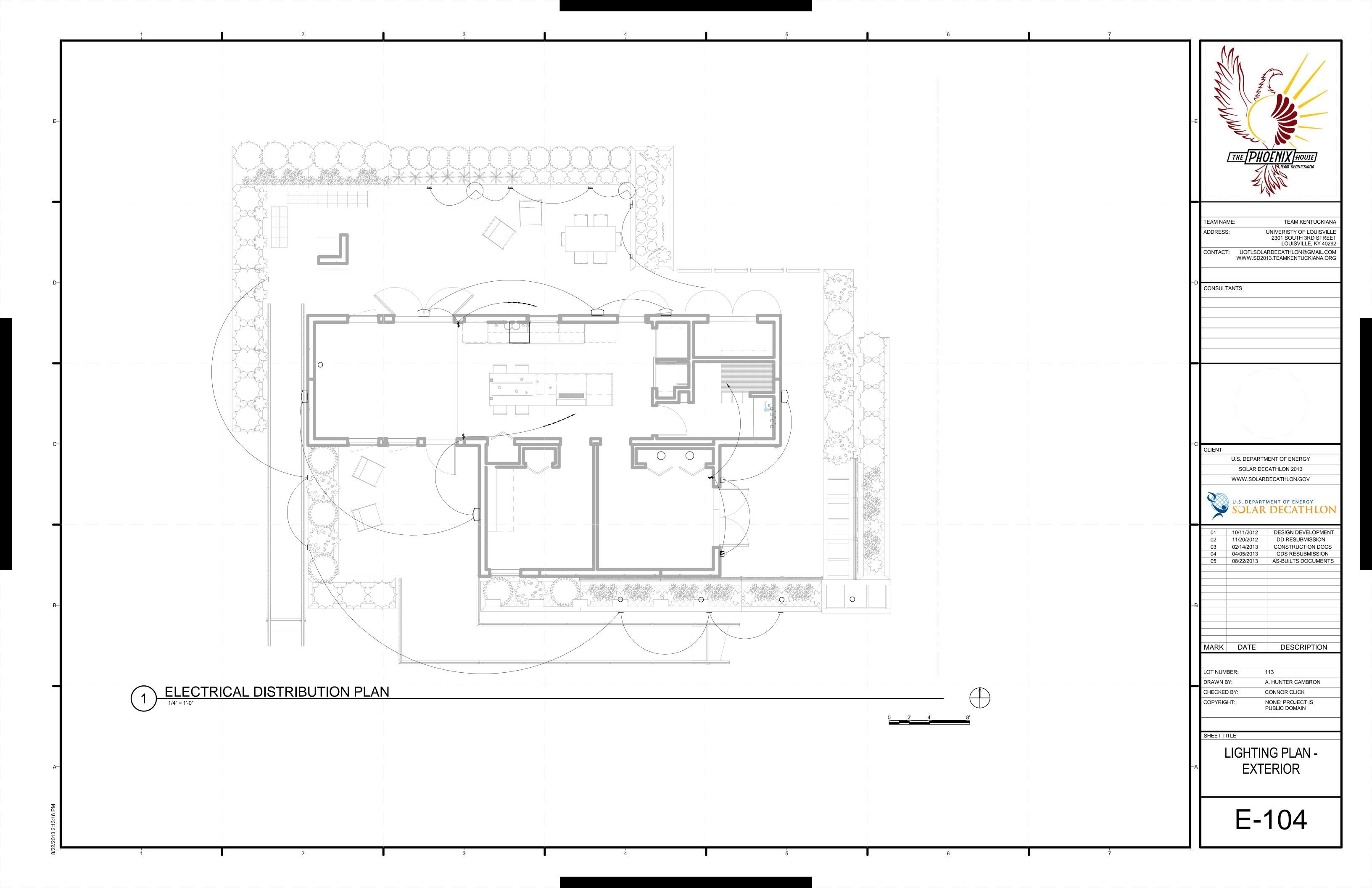


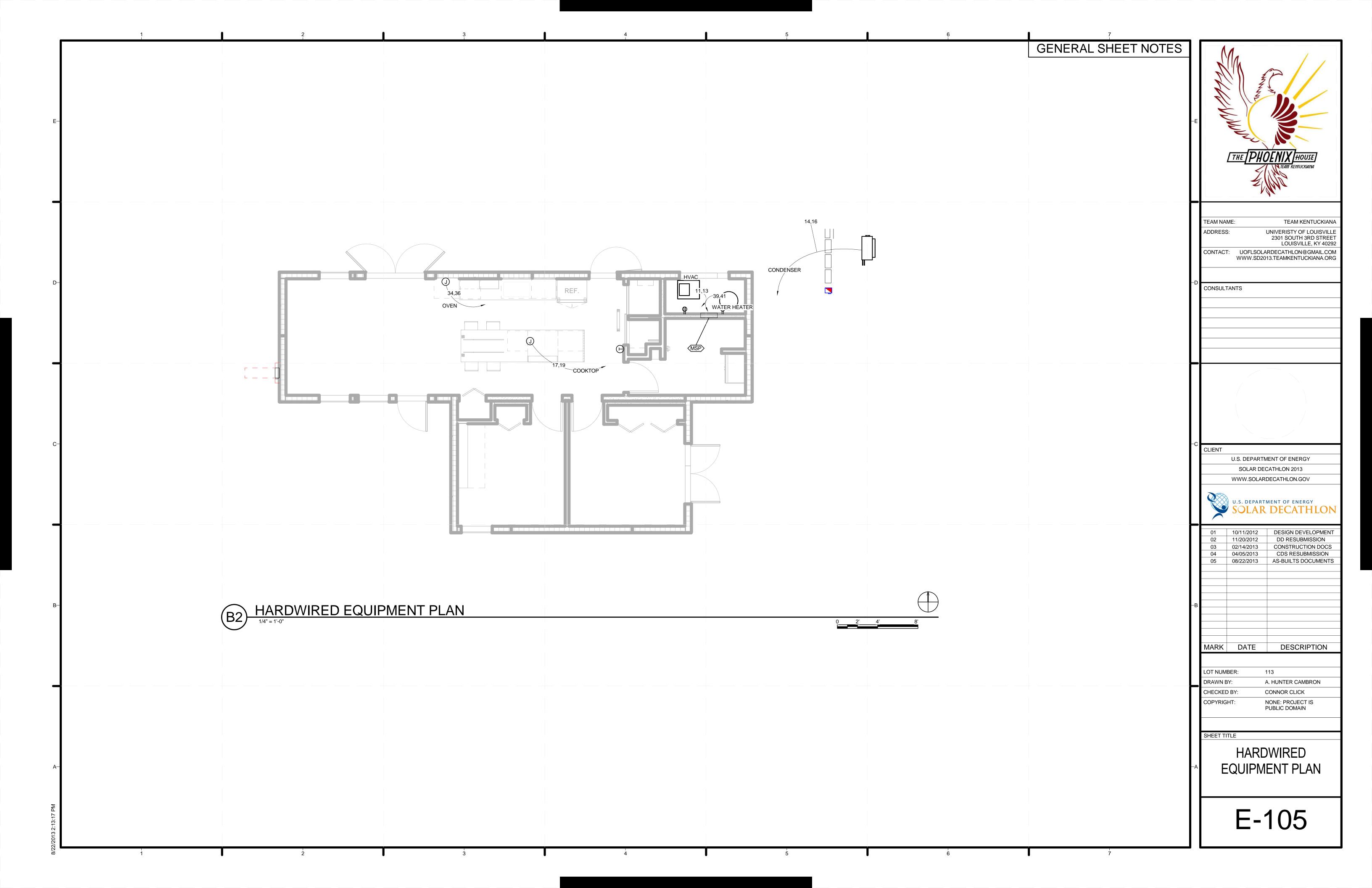
MAIN FEEDER AND PV SYSTEMS CALCULATIONS

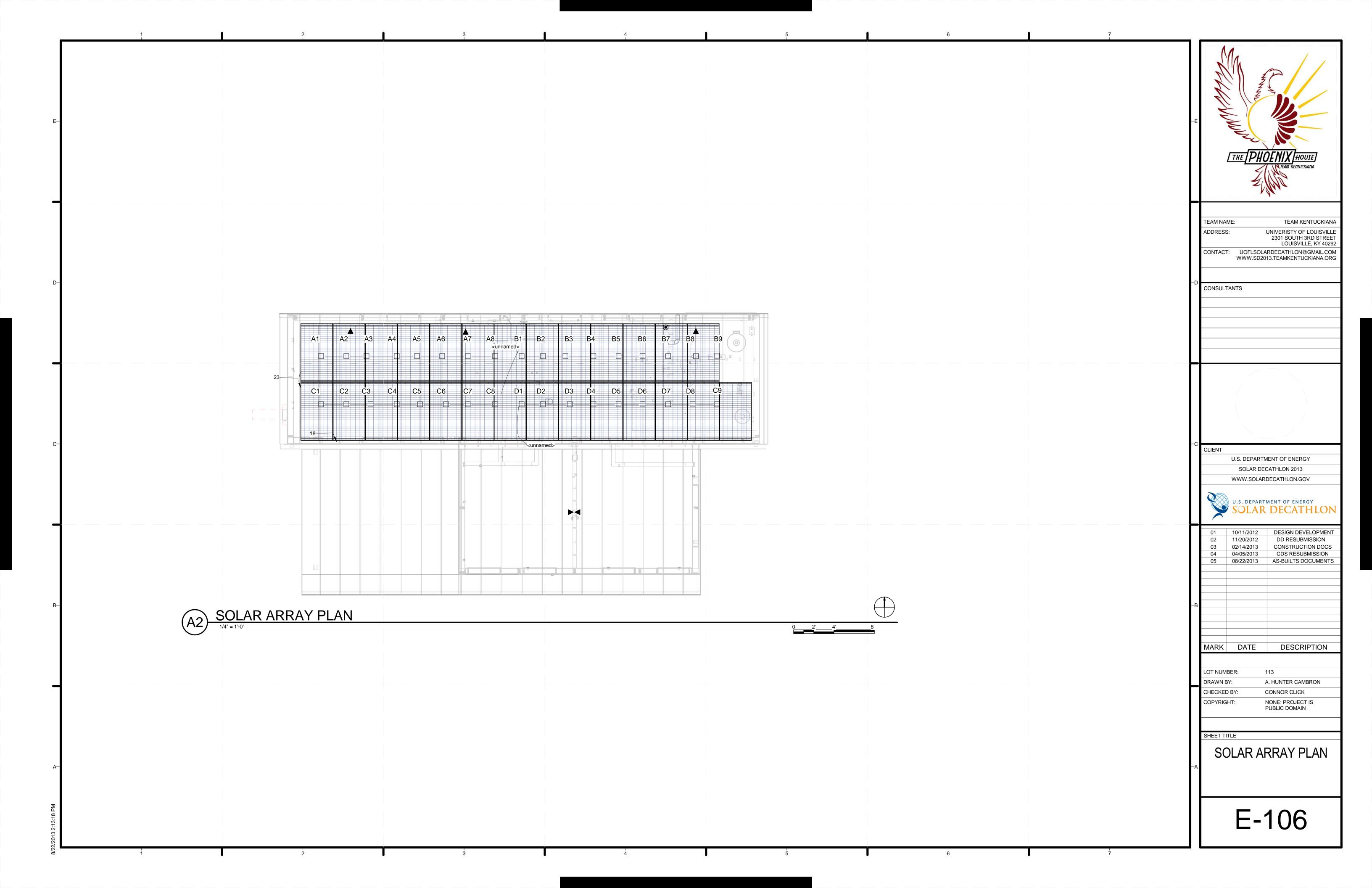


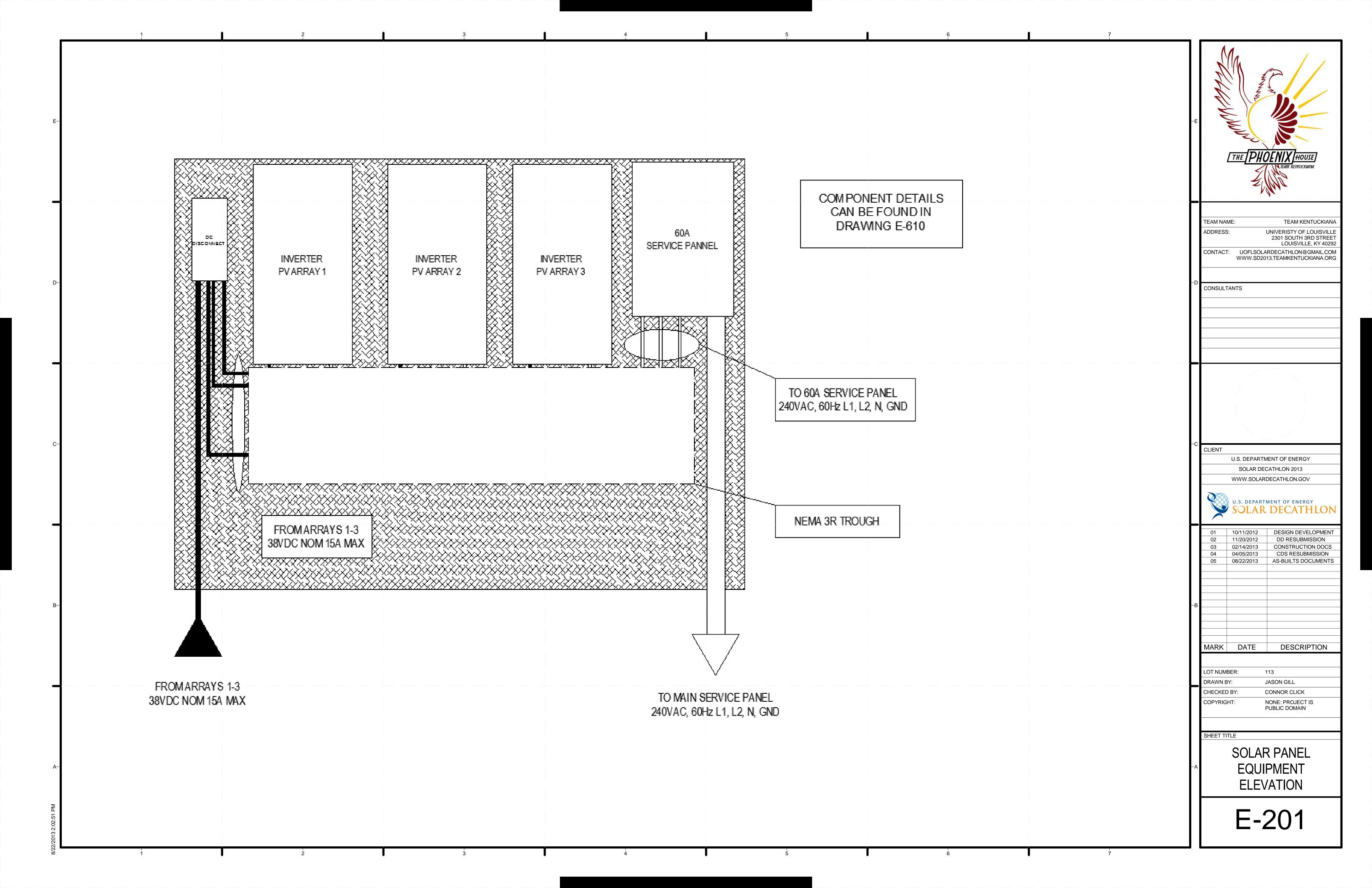


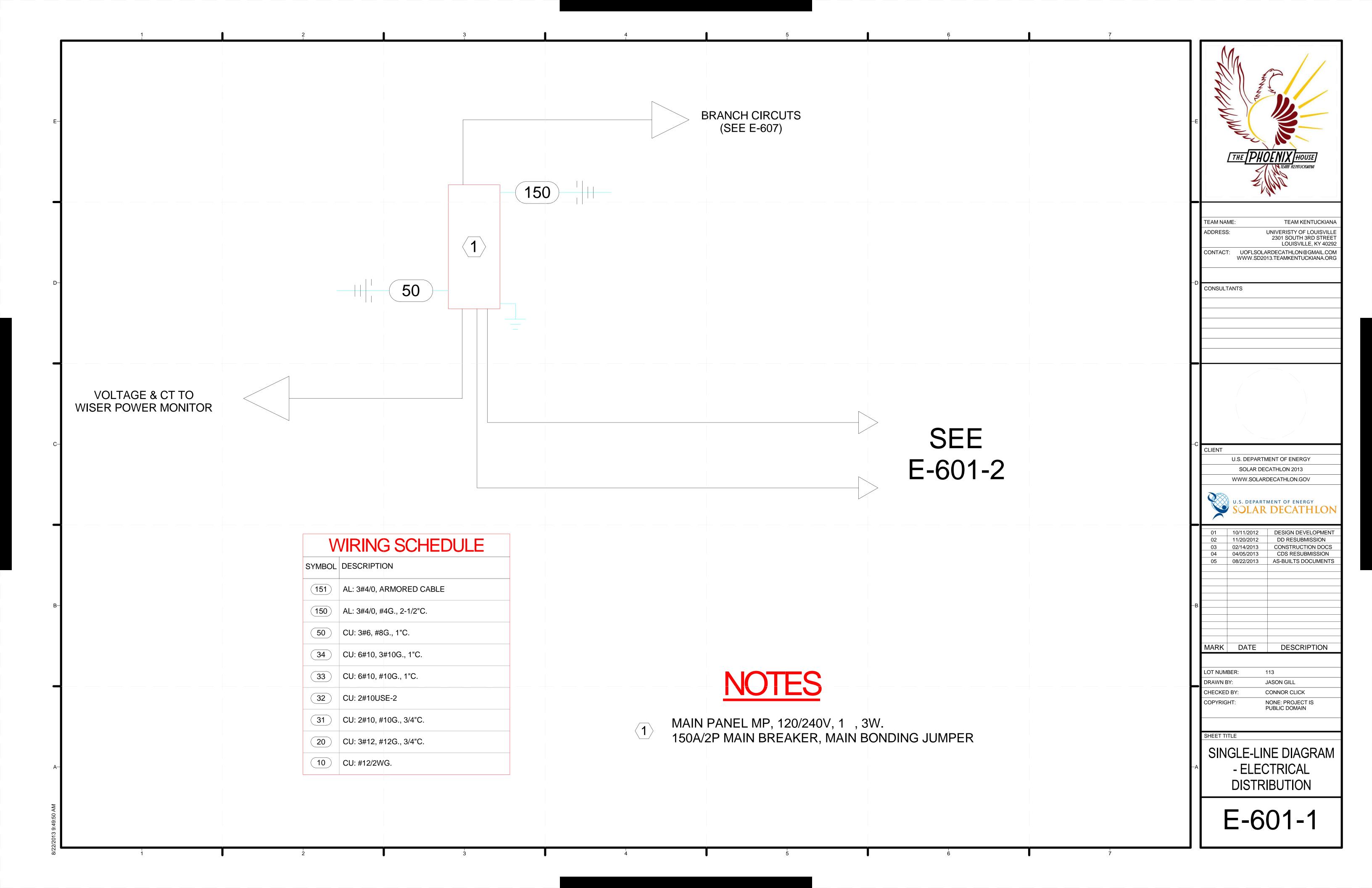


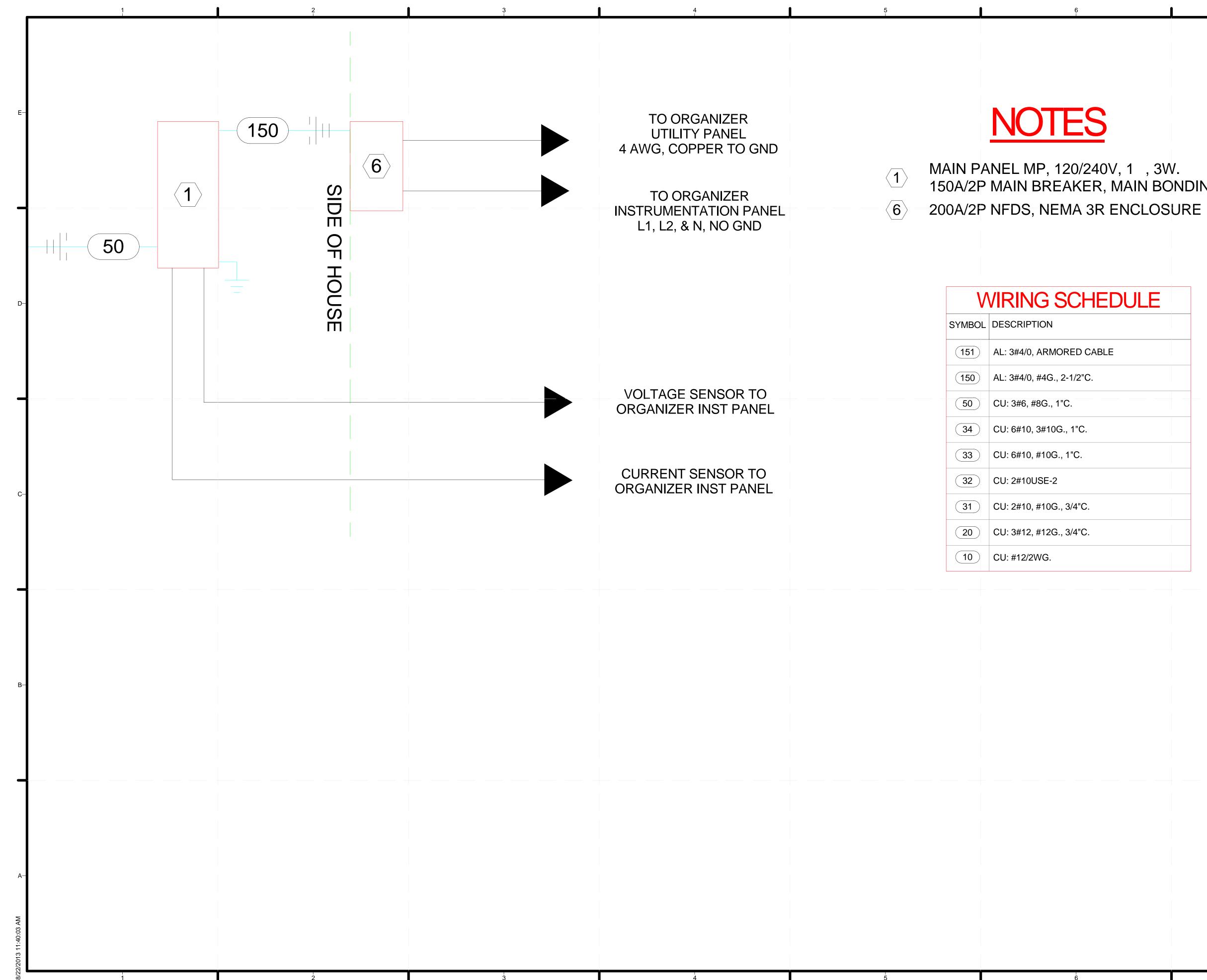












150A/2P MAIN BREAKER, MAIN BONDING JUMPER

		TEAM KENTUCKIANA
	TEAM NAME: ADDRESS: CONTACT:	TEAM KENTUCKIANA  UNIVERISTY OF LOUISVILLE 2301 SOUTH 3RD STREET LOUISVILLE, KY 40292  UOFLSOLARDECATHLON@GMAIL.COM WWW.SD2013.TEAMKENTUCKIANA.ORG
-D	CONSULTAN	ITS



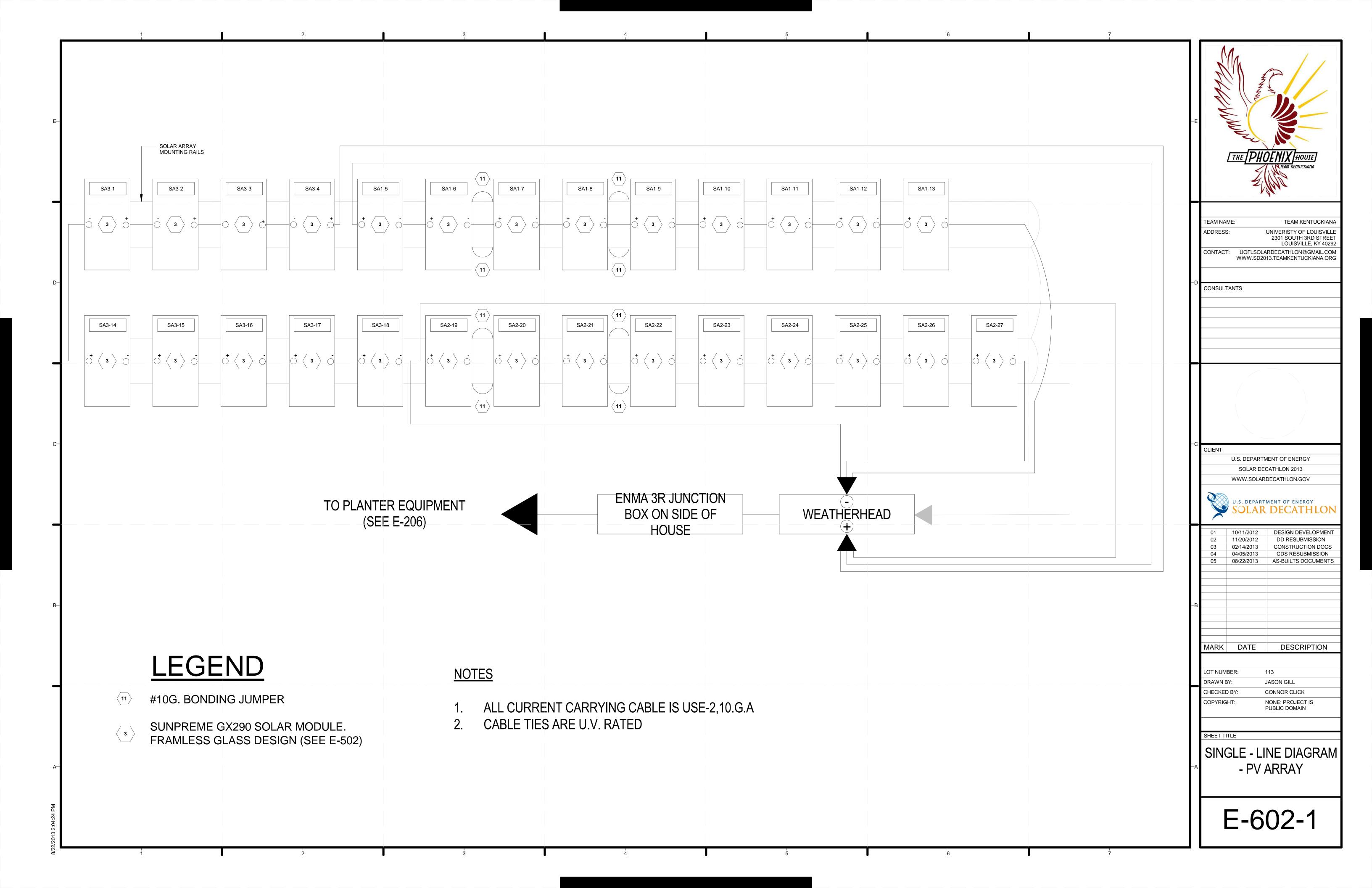
U.S. DEPARTMENT OF ENERGY SOLAR DECATHLON 2013

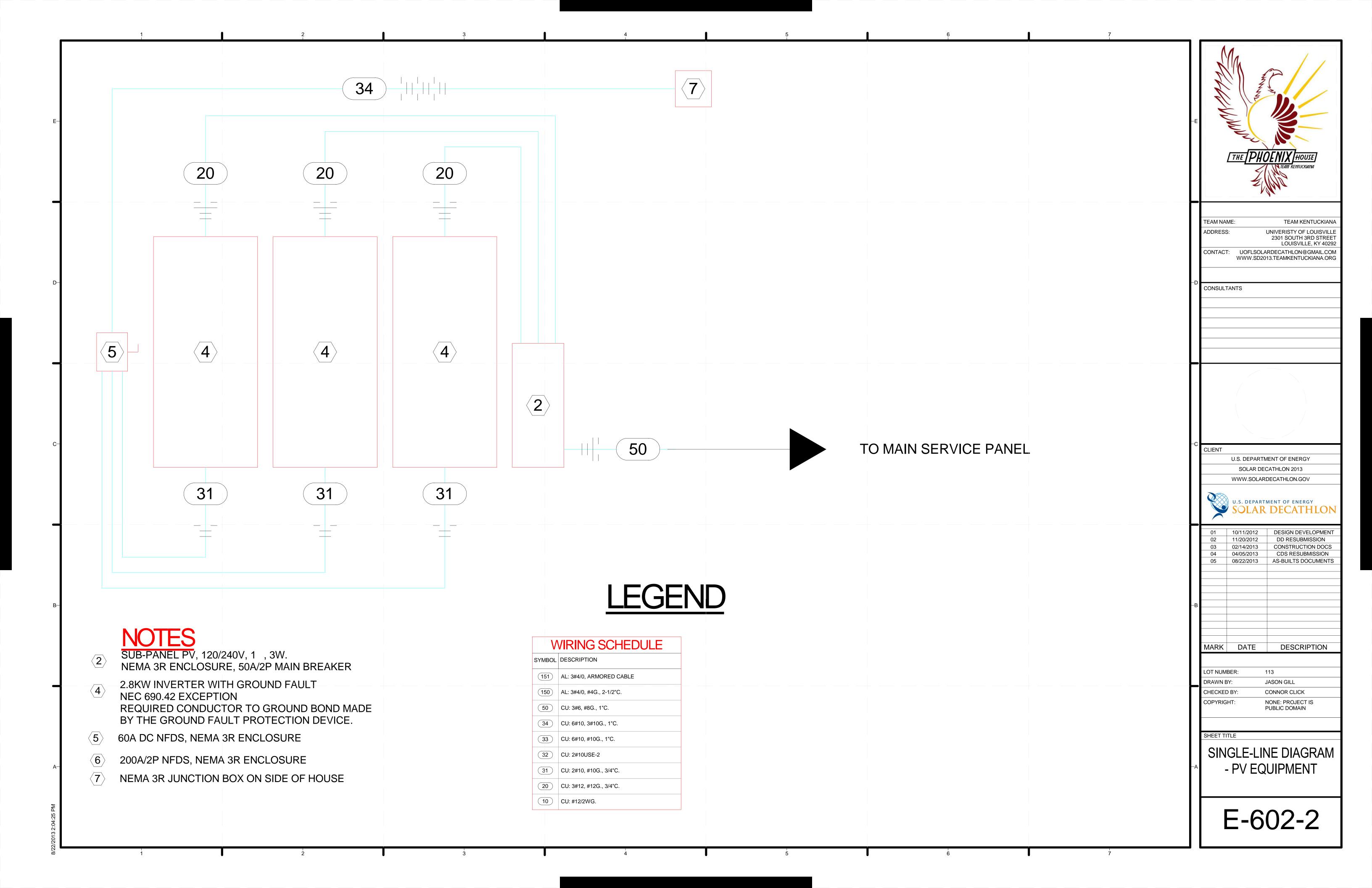
WWW.SOLARDECATHLON.GOV

01	10/11/2012	DESIGN DEVELOPMENT
02	11/20/2012	DD RESUBMISSION
03	02/14/2013	CONSTRUCTION DOCS
04	04/05/2013	CDS RESUBMISSION
05	08/22/2013	AS-BUILTS DOCUMENTS
NAADIC	DATE	DECODIBIION
MARK	DATE	DESCRIPTION
LOT NUM	BER:	113
DRAWN E	BY:	JASON GILL
CHECKE	D BY:	CONNOR CLICK
COPYRIG		NONE: PROJECT IS PUBLIC DOMAIN
SHEET TI	TLE	


SINGLE-LINE DIAGRAM - ORGANIZER INTERFACE

E-601-2





CIRCUIT DESCRIPTION	RATING	CIRCUIT	NUMBER	RATING	CIRCUIT DESCRIPTION
		MAIN BI	REAKER	150A	
HVAC FURNACE	15A	1	2	50A	COOKTOP
777.0 7 67.0 0.0	1071	3	4	33,1	
HVAC CONDESER	20A	5	6	20A	OVEN
		7	8		
DATA RACK, WISER CONTROL POWER	20A	9	10	20A	POTABLE WATER PUMP
REFRIGERATOR	20A	11	12	20A	GREY WATER PUMP
CLOTHES WASHER	20A	13	14	20A	KITCHEN RECEPTACLES N & E WALL
DISHWASHER	20A	15	16	20A	KITCHEN RECEPTACLES ISLAND, S WALL & SMOKE ALARM
MICROWAVE RECEPTACLE	20A	17	18	20A	OUTDOOR LIGHTING S WALL & WALL WASH LIGHTS
MASTER BEDROOM RECEPTACLES, LIGHTS & SMOKE ALARM	20A	19	20	20A	BATHROOM, PANTRY & LAUNDRY LIGHTS
GUEST BEDROOM RECEPTACLES, LIGHTS & SMOKE ALARM	20A	21	22	20A	SPARE
KITCHEN LIGHTING	20A	23	24	20A	SPARE
SHOWER LIGHT	20A	25	26	20A	OUTDOOR LIGHTING N WALL & DECK LIGHTING
LIVING ROOM RECEPTACLES	20A	27	28	20A	ERV RECT, MECH ROOM CONV. RECT. & LIGHT
BATHROOM RECEPTACLE	20A	29	30	30A	CLOTHES DRYER
WATER HEATER	30A	31	32	30/4	CLOTHES DRIER
WAILNILAIEN	30A	33	34	15A	WISER POWER METER (X2) VOLTAGE SENSING AND CONTROL POWER
OUTDOOR RECEPTACLES N & S SECTIONS	20A	35	36	15A	WISER FOWER WETER (AZ) VOLTAGE SENSING AND CONTROL FOWER
INVERTER FEED	50A	37	38	15A	ORGANIZER VOLTAGE MONITORING
INVENTED	SUA	39	40	1 15A	ONGANIZEN VOLTAGE IVIONITONING



TEAM NAME: TEAM KENTUCKIANA

ADDRESS: UNIVERISTY OF LOUISVILLE
2301 SOUTH 3RD STREET
LOUISVILLE, KY 40292

CONTACT: UOFLSOLARDECATHLON@GMAIL.COM
WWW.SD2013.TEAMKENTUCKIANA.ORG

CONSULTANTS

-C CLIENT

U.S. DEPARTMENT OF ENERGY

SOLAR DECATHLON 2013

WWW.SOLARDECATHLON.GOV



	01	10/11/2012	DESIGN DEVELOPMENT
	02	11/20/2012	DD RESUBMISSION
	03	02/14/2013	CONSTRUCTION DOCS
	04	04/05/2013	CDS RESUBMISSION
	05	08/22/2013	AS-BUILTS DOCUMENTS
_R			

ОΙ			
	MARK	DATE	DESCRIPTION

	LOT NUMBER:	113
L	DRAWN BY:	CONNOR CLICK
	CHECKED BY:	CONNOR CLICK
	COPYRIGHT:	NONE: PROJECT IS PUBLIC DOMAIN

SHEET TITLE

MAIN PANEL CIRCUIT
BREAKER SCHEDULE

DESCRIPTION	QTY.	MFR	PROD. LINE	PART#	BULB TYPE
KITCHEN AND LIVING ROOM TRACK LIGHTS	13	JUNO	JUNO	T252L-27K-F-SL	LED
ACK PENDANT LIGHTS KITCHEN ISLAND HANGING PENDANTS				TQJP-L-2-78-2-SN-BLANK-WH	LED
KITCHEN AND LIVING ROOM WALL WASH CEILING LIGHTS	4	JUNO	JUNO	T256LED-27K-SL	LED
CLOSET LIGHTING AND KITCHEN UNDERCABINET LIGHTS			UPLED09-WH	LED	
POWERED LIGHTING TRACK SECTIONS	9	JUNO	JUNO	R8SL	N/A
INTER TRACK CONNECTORS	6	JUNO	JUNO	R23SL	N/A
RACK POWER CONNECTIONS TRACK END CAP POWER CONNECTORS				R38SL	N/A
BATHROOM WALL VANITY LIGHT ABOVE MIRROR	1	MSL	SKYLANDS	V358NK03	LED
THROOM FLUSH MOUNT LIGHT ABOVE TOILET AND SHOWER IN BATHROOM					LED
CEILING LIGHT IN GUEST BEDROOM	1			HUI8011L-2/BN	LED
CEILING FAN	1		STRATFORD	52015	LED
	,				
FLUSH MOUNT EXTERIOR HOUSE LIGHTING	8	JUNO	ACCULITE	DT-A017-35K-UN-BL	LED
STEP LIGHTS ON DECK SPACE AND RAMPS	11	JUNO		LMSW-3K-L-WH	LED
	KITCHEN AND LIVING ROOM TRACK LIGHTS  KITCHEN ISLAND HANGING PENDANTS  KITCHEN AND LIVING ROOM WALL WASH CEILING LIGHTS  CLOSET LIGHTING AND KITCHEN UNDERCABINET LIGHTS  POWERED LIGHTING TRACK SECTIONS  INTER TRACK CONNECTORS  TRACK END CAP POWER CONNECTORS  BATHROOM WALL VANITY LIGHT ABOVE MIRROR  LIGHT ABOVE TOILET AND SHOWER IN BATHROOM  CEILING LIGHT IN GUEST BEDROOM  CEILING FAN  FLUSH MOUNT EXTERIOR HOUSE LIGHTING	KITCHEN AND LIVING ROOM TRACK LIGHTS  KITCHEN ISLAND HANGING PENDANTS  4  KITCHEN AND LIVING ROOM WALL WASH CEILING LIGHTS  4  CLOSET LIGHTING AND KITCHEN UNDERCABINET LIGHTS  8  POWERED LIGHTING TRACK SECTIONS  9  INTER TRACK CONNECTORS  6  TRACK END CAP POWER CONNECTORS  3  BATHROOM WALL VANITY LIGHT ABOVE MIRROR  1  LIGHT ABOVE TOILET AND SHOWER IN BATHROOM  1  CEILING LIGHT IN GUEST BEDROOM  1  FLUSH MOUNT EXTERIOR HOUSE LIGHTING  8	KITCHEN AND LIVING ROOM TRACK LIGHTS  KITCHEN ISLAND HANGING PENDANTS  KITCHEN ISLAND HANGING PENDANTS  KITCHEN AND LIVING ROOM WALL WASH CEILING LIGHTS  CLOSET LIGHTING AND KITCHEN UNDERCABINET LIGHTS  POWERED LIGHTING TRACK SECTIONS  INTER TRACK CONNECTORS  TRACK END CAP POWER CONNECTORS  BATHROOM WALL VANITY LIGHT ABOVE MIRROR  LIGHT ABOVE TOILET AND SHOWER IN BATHROOM  CEILING LIGHT IN GUEST BEDROOM  TCEILING FAN  FLUSH MOUNT EXTERIOR HOUSE LIGHTING  8 JUNO  8 JUNO  FLUSH MOUNT EXTERIOR HOUSE LIGHTING	KITCHEN AND LIVING ROOM TRACK LIGHTS  KITCHEN ISLAND HANGING PENDANTS  KITCHEN AND LIVING ROOM WALL WASH CEILING LIGHTS  CLOSET LIGHTING AND KITCHEN UNDERCABINET LIGHTS  POWERED LIGHTING TRACK SECTIONS  INTER TRACK CONNECTORS  TRACK END CAP POWER CONNECTORS  BATHROOM WALL VANITY LIGHT ABOVE MIRROR  LIGHT ABOVE TOILET AND SHOWER IN BATHROOM  CEILING LIGHT IN GUEST BEDROOM  TRACK END CAP POWER CONNECTORS  1 MSL SKYLANDS  LIGHT ABOVE TOILET AND SHOWER IN BATHROOM  CEILING FAN  1 STRATFORD  FLUSH MOUNT EXTERIOR HOUSE LIGHTING  8 JUNO ACCULITE	KITCHEN AND LIVING ROOM TRACK LIGHTS  KITCHEN ISLAND HANGING PENDANTS  KITCHEN ISLAND HANGING PENDANTS  KITCHEN ISLAND HANGING PENDANTS  KITCHEN AND LIVING ROOM WALL WASH CEILING LIGHTS  KITCHEN AND LIVING ROOM WALL WASH CEILING LIGHTS  CLOSET LIGHTING AND KITCHEN UNDERCABINET LIGHTS  BY JUNO JUNO UPLED09-WH  POWERED LIGHTING TRACK SECTIONS  JUNO JUNO R8SL  INTER TRACK CONNECTORS  GOUND JUNO R23SL  TRACK END CAP POWER CONNECTORS  JUNO JUNO R38SL  BATHROOM WALL VANITY LIGHT ABOVE MIRROR  LIGHT ABOVE TOILET AND SHOWER IN BATHROOM  CEILING LIGHT IN GUEST BEDROOM  CEILING FAN  LIGHT ABOVE TOILET AND SHOWER IN BATHROOM  CEILING FAN  LIGHT ABOVE TOILET AND SHOWER IN BATHROOM  THUISO11L-2/BN  STRATFORD  S2015



TEAM NAME: TEAM KENTUCKIANA

ADDRESS: UNIVERISTY OF LOUISVILLE
2301 SOUTH 3RD STREET
LOUISVILLE, KY 40292

CONTACT: UOFLSOLARDECATHLON@GMAIL.COM
WWW.SD2013.TEAMKENTUCKIANA.ORG

CONSULTANTS

CLIENT

U.S. DEPARTMENT OF ENERGY

SOLAR DECATHLON 2013

WWW.SOLARDECATHLON.GOV

U.S. DEPARTMENT OF ENERGY
SOLAR DECATHLON

	01	10/11/2012	DESIGN DEVELOPMENT
	02	11/20/2012	DD RESUBMISSION
	03	02/14/2013	CONSTRUCTION DOCS
	04	04/05/2013	CDS RESUBMISSION
	05	08/22/2013	AS-BUILTS DOCUMENTS

MARK DATE DESCRIPTION

LOT NUMBER: 113

DRAWN BY: CONNOR CLICK

CHECKED BY: CONNOR CLICK


COPYRIGHT: NONE: PROJECT IS PUBLIC DOMAIN

SHEET TITLE

LIGHTING SCHEDULE

ITEM	QTY.	MFR.	MODEL	MODEL NO.	ELECTRICAL SERVICE
RACK	1	HOFFMAN	PENTAIR, 19 IN. FIXED WALL-MOUNT RACK, 12U	E19FWM12U20	N/A
PATCH PANEL	1	ALLENTEL	VERSA-TAP, 19 IN. 12 PORT PATCH PANEL - RG CONNECTORS, 1U	ATPNL-12	N/A
PATCH PANEL	1	ALLENTEL	19 IN, 12 PORT CAT 5E PATCH PANEL, RJ 45 PLUGS, 1 U	AT55B-12PT	N/A
SHELF	2	ORTRONICS	19 IN. EQUIPMENT SHELF	OR-60400405	N/A
ETHERNET SWITCH	1	ADRAN	NETVANTA 1224ST, 24 PORT ETHERNET SWITCH	1200504L1	120 VAC, 15 AMP
CELLULAR ROUTER	1	CRADLE POINT	WIRELESS 3G/4G ROUTER	MBR 95	120 VAC, 15 AMP
CELLULAR MODEM	1	FRANKLIN WIRELESS	3G/4G CELLULAR MODEM	U600	120 VAC, 15 AMP
POWER STRIP	1	GEIST	19 IN RACK MOUNT SURGE PROTECTOR W/ 12 NEMA 5-15 R	SP064-10	120 VAC, 20 AMP

APPLIANCE	MFR.	MODEL	MODEL NO.	ELECTRICAL SERVICE	PRICE
REFRIGERATOR	GE	PROFILE - FRENCH DOOR	PYE23KSDSS	120 VAC, SINGLE PHASE, 15 A	2086.35
WALL OVEN	GE	PROFILE 30" BUILT-IN SINGLE CONVECTION WALL OVEN	PT9050SFSS	208V/240V; 2200W MAX	1740
MICROWAVE OVEN	GE	PROFILE ADVANTIUM BUILT-IN WALL OVEN	PT925SNSS	208V/240V; 2200W MAX	1334.52
COOKTOP	GE	PROFILE 36" ELECTRIC INDUCTION COOKTOP	PHP960SM	208V/240V; 2200W MAX	1999
HOOD	GE	36" DOWNDRAFT ISLAND HOOD	PV977NSS	120 VAC, SINGLE PHASE, 15 A	1599
DISHWASHER	GE	PROFILE HYBRID INTERIOR BUILT-IN DISHWASHER	GDT550HSDSS	120 VAC, SINGLE PHASE, 15 A	493
WASHER	GE	3.6 CU. FT. CAPACITY FRONTLOAD WASHER	GFWH1200DWW	120 VAC, SINGLE PHASE, 15 A	1099
DRYER	GE	7.0 CU. FT. CAPACITY FRONTLOAD ELECTRIC DRYER	GFDN120EDWW	240VAC, 5600W, 24A, 60HZ	1099
WATER HEATER	GE	GEOSPRING	GEH50DEEDSR		



	TEAM NAME:	TEAM KENTUCKIANA
	ADDRESS:	UNIVERISTY OF LOUISVILLE 2301 SOUTH 3RD STREET LOUISVILLE, KY 40292
	CONTACT:	UOFLSOLARDECATHLON@GMAIL.COM WWW.SD2013.TEAMKENTUCKIANA.ORG

- ■	
ı	CONSULTANTS

CLIENT

U.S. DEPARTMENT OF ENERGY

SOLAR DECATHLON 2013



WWW.SOLARDECATHLON.GOV

	01	10/11/2012	DESIGN DEVELOPMENT
	02	11/20/2012	DD RESUBMISSION
	03	02/14/2013	CONSTRUCTION DOCS
	04	04/05/2013	CDS RESUBMISSION
	05	08/22/2013	AS-BUILTS DOCUMENTS
-В			


	LOT NUMBER:	113
	DRAWN BY:	CONNOR CLICK
	CHECKED BY:	CONNOR CLICK
	COPYRIGHT:	NONE: PROJECT IS PUBLIC DOMAIN

MARK DATE DESCRIPTION

SHEET TITLE

NETWORK EQUIPMENT
AND APPLIANCE
SCHEDULES

ITEM	QTY.	MFR.	PART NO.	DESCRIPTION
SOLAR PANEL MOUNTING EQUIPMENT				
1	4	SCHLETTER	120002-06150	RAIL, SOLO05, L = 6150 MM (20' 5")
2	4	SCHLETTER	120002-01900	RAIL, SOLO05, L = 1900 MM (6' 4")
3	4	SCHLETTER	120002-06050	RAIL, SOLO05, L = 6050 MM (20' 2")
4	8	SCHLETTER	129060-001	SPLICE, SOLO05-PROFI05, INTERNAL, KIT
	16	SCHLETTER	NPN	SLIDEIN CONNECTOR SOLO/PROFI 05
	36	SCHLETTER	NPN	SCREW, STS 1/4" -14 TPI X 1 IN. LONG
	56	SCHLETTER	NPN	PROKLIP C
5	16	SCHLETTER	133160-268	END CLAMP, ECO6, KIT WITH KLICKIN
	17	SCHLETTER	NPN	END CLAMP W/ ECO6 LAMINATE - 6.8 MM
	17	SCHLETTER	NPN	M8 SQUARE NUT
	17	SCHLETTER	NPN	M8 X 20 HEX SCREW, INTERNAL HEAD
	18	SCHLETTER	NPN	M8 KLICKIN
6	48	SCHLETTER	133260-268	MID CLAMP, ECO6 KIT, WITH KLICKIN
	50	SCHLETTER	NPN	MID CLAMP W/ ECO6 LAMINATE - 6.8 MM
	50	SCHLETTER	NPN	M8 SQUARE NUT
	50	SCHLETTER	NPN	M8 X 20 HEX SCREW, INTERNAL HEAD
	52	SCHLETTER	NPN	M8 KLICKIN
7	48	SCHLETTER	113009-102	SINGLEFIX-V, 144MM X 36MM, 2X KIT
	98	SCHLETTER	NPN	SINGLEFIX-V, 144MM X 36MM
	198	SCHLETTER	NPN	STS 1/4" -14 TPI X 1 IN. LONG W/ WASHER
8	34	SCHLETTER	119008-004	HOOK, SAFETY, ECO6.8
SOLAR PANEL CABLES AND GROUNDING CLIPS				
9	12	TE CONNECTIVETY	1954381-1	GROUNDING CLIP ASSEMBLY, SOLID WIRE
10	3	TE CONNECTIVETY	7-1394461-5	PV CONNECTOR, POSITIVE TERMINAL
11	3	TE CONNECTIVETY	6-1394462-4	PV CONNECTOR, NEGATIVE TERMINAL
12	AS REQ'D.	SOUTHWIRE	USE-2	600 VDC, OUTDOOR RATED, WET OR DRY
13	AS REQ'D.			10 GA STRANDED GROUND WIRE, NO INSULATION
PLANTER BOX EQUIPMENT				
9	3	CONEXT	878-2801	INVERTER - 2800 WATT
10	1	SQUARE D	HU361RB	3-POLE, 3P, 600 VDC, 30 AMP DISCONNECT
11	1	SQUARE D	NQ18L1C	PANELBOARD - 100 AMP, 18 POLE, NEMA 3R
12	3	SQUARE D	QOB115	120/240 V, 15 AMP CIRCUIT BREAKERS
13	1	SQUARE D		120/240 V, 60 AMP CIRCUIT BREAKERS
14	1	DIVERSIFIED	NPN	TROUGH
EAST WALL EQUIPMENT				
15	1			WEATHERHEAD
16	2			JUNCTION BOXES
	-			•



ADDRESS: UNIVERISTY OF LOUISVILLE
2301 SOUTH 3RD STREET
LOUISVILLE, KY 40292

CONTACT: UOFLSOLARDECATHLON@GMAIL.COM
WWW.SD2013.TEAMKENTUCKIANA.ORG

CONSULTANTS

CLIENT

U.S. DEPARTMENT OF ENERGY

U.S. DEPARTMENT OF ENERGY
SOLAR DECATHLON

 01
 10/11/2012
 DESIGN DEVELOPMENT

 02
 11/20/2012
 DD RESUBMISSION

SOLAR DECATHLON 2013
WWW.SOLARDECATHLON.GOV

 03
 02/14/2013
 CONSTRUCTION DOCS

 04
 04/05/2013
 CDS RESUBMISSION

 05
 08/22/2013
 AS-BUILTS DOCUMENTS

LOT NUMBER: 113

DRAWN BY: CONNOR CLICK

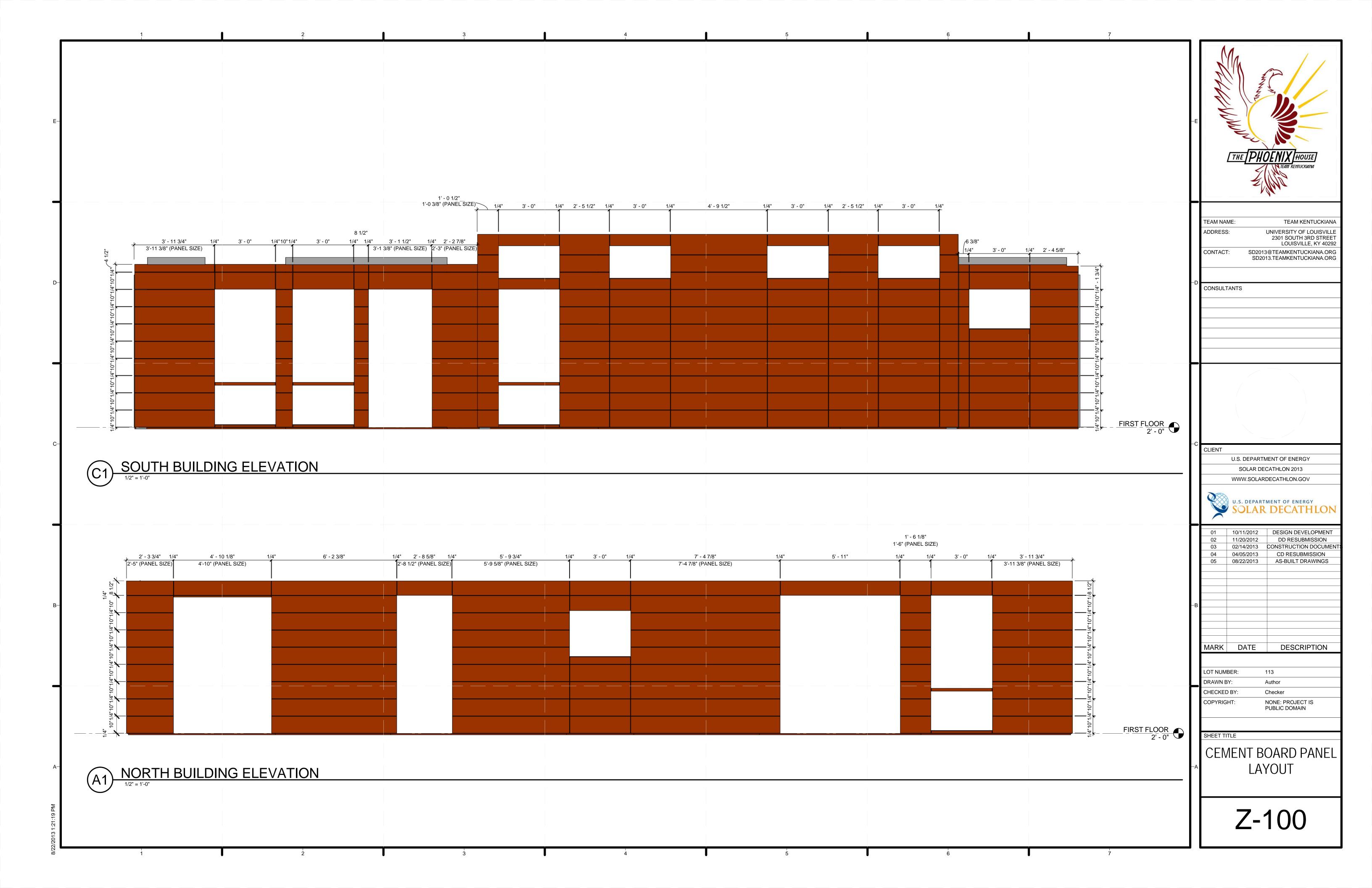
CHECKED BY: CONNOR CLICK

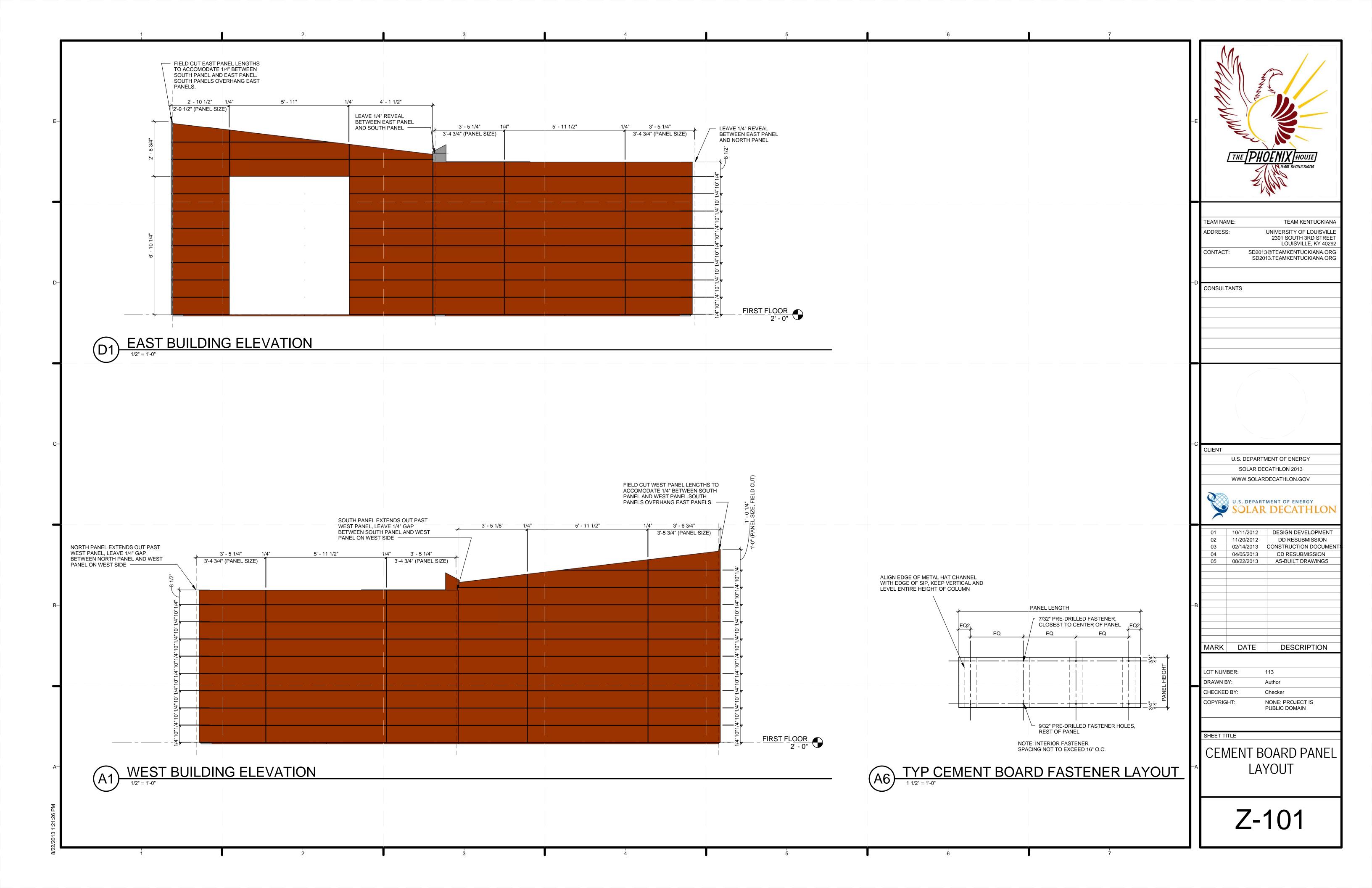
COPYRIGHT: NONE: PROJECT IS PUBLIC DOMAIN

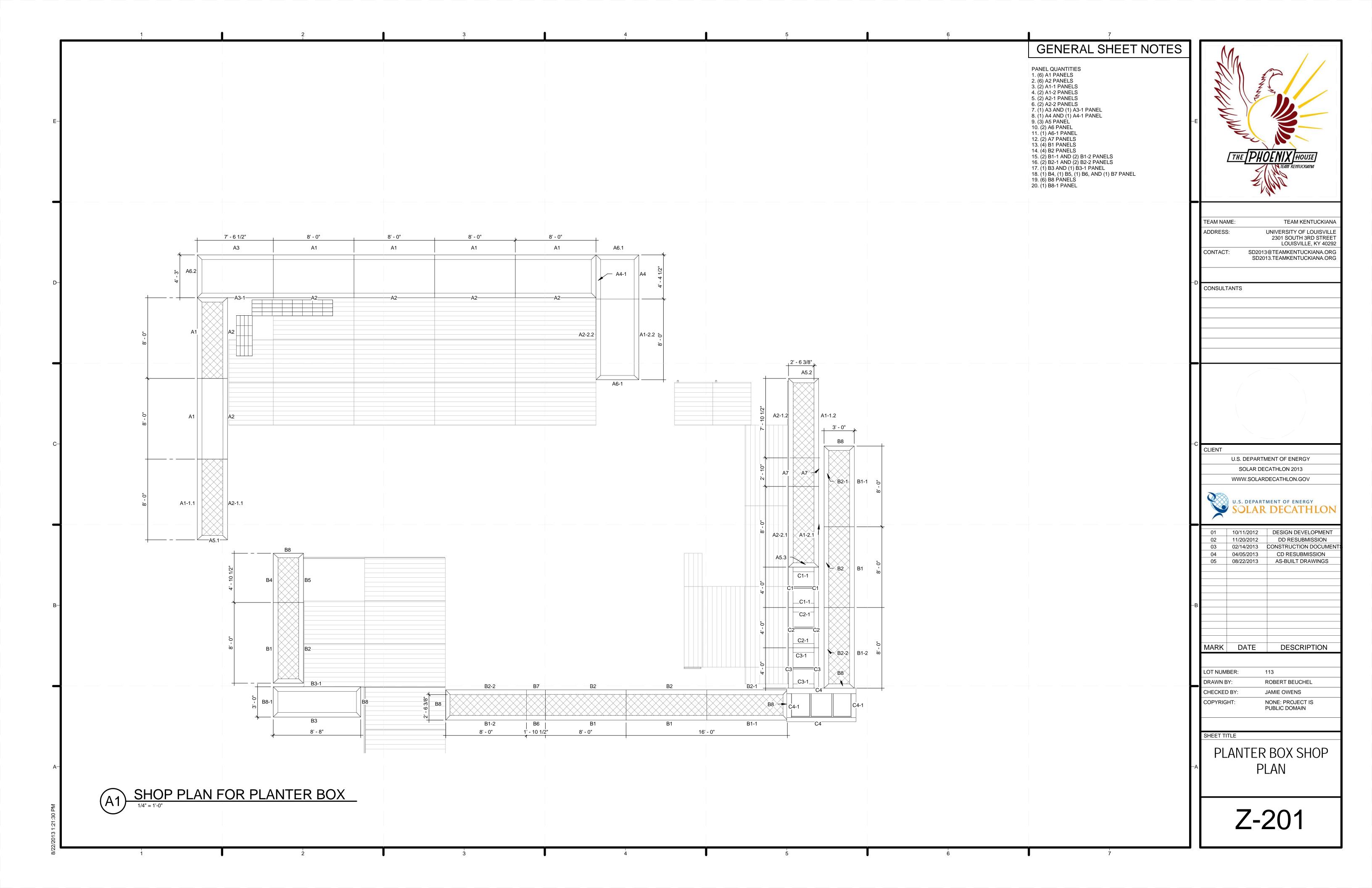
SHEET TITLE


SOLAR POWER
EQUIPMENTN
SCHEDULE

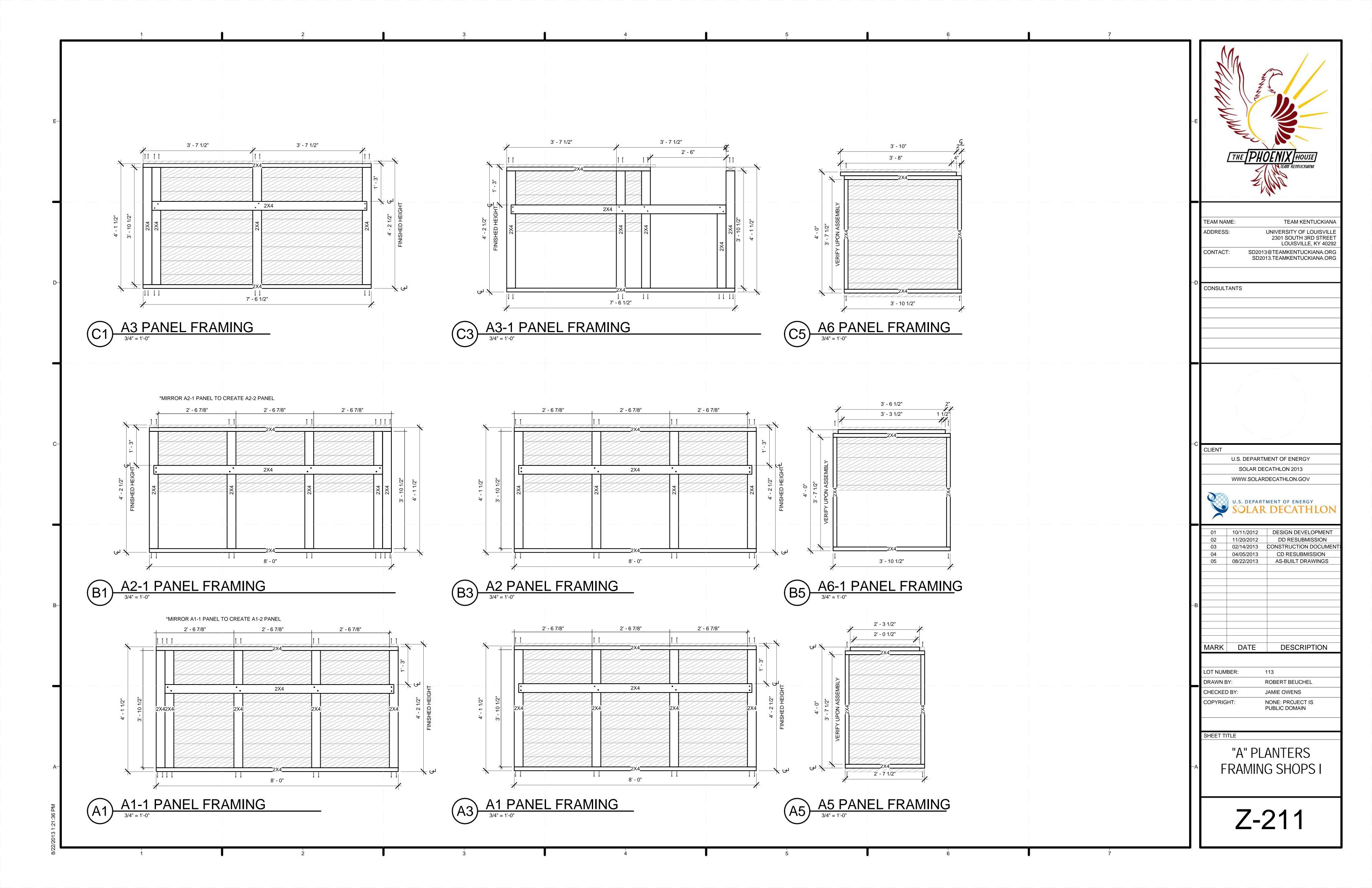


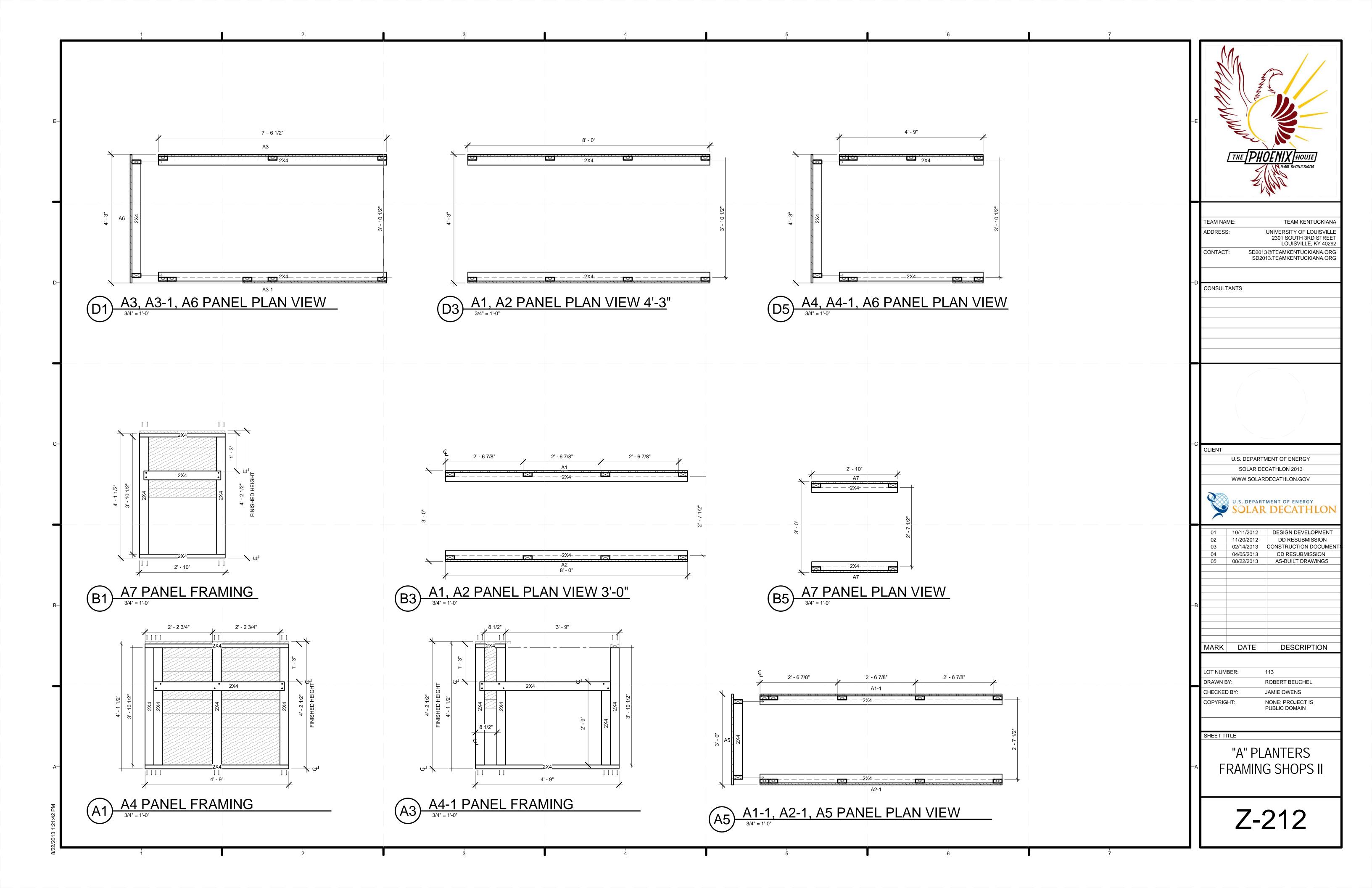


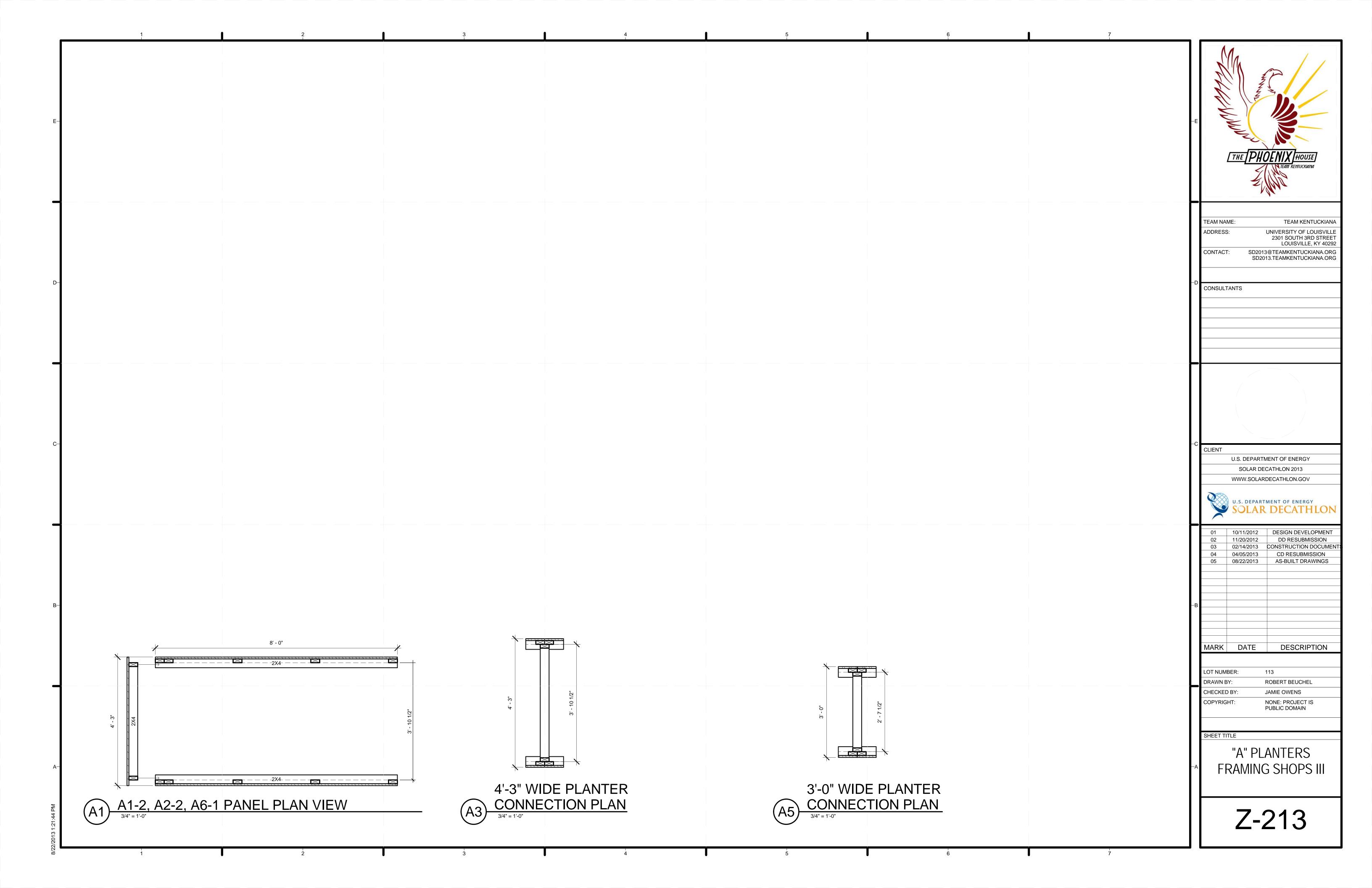


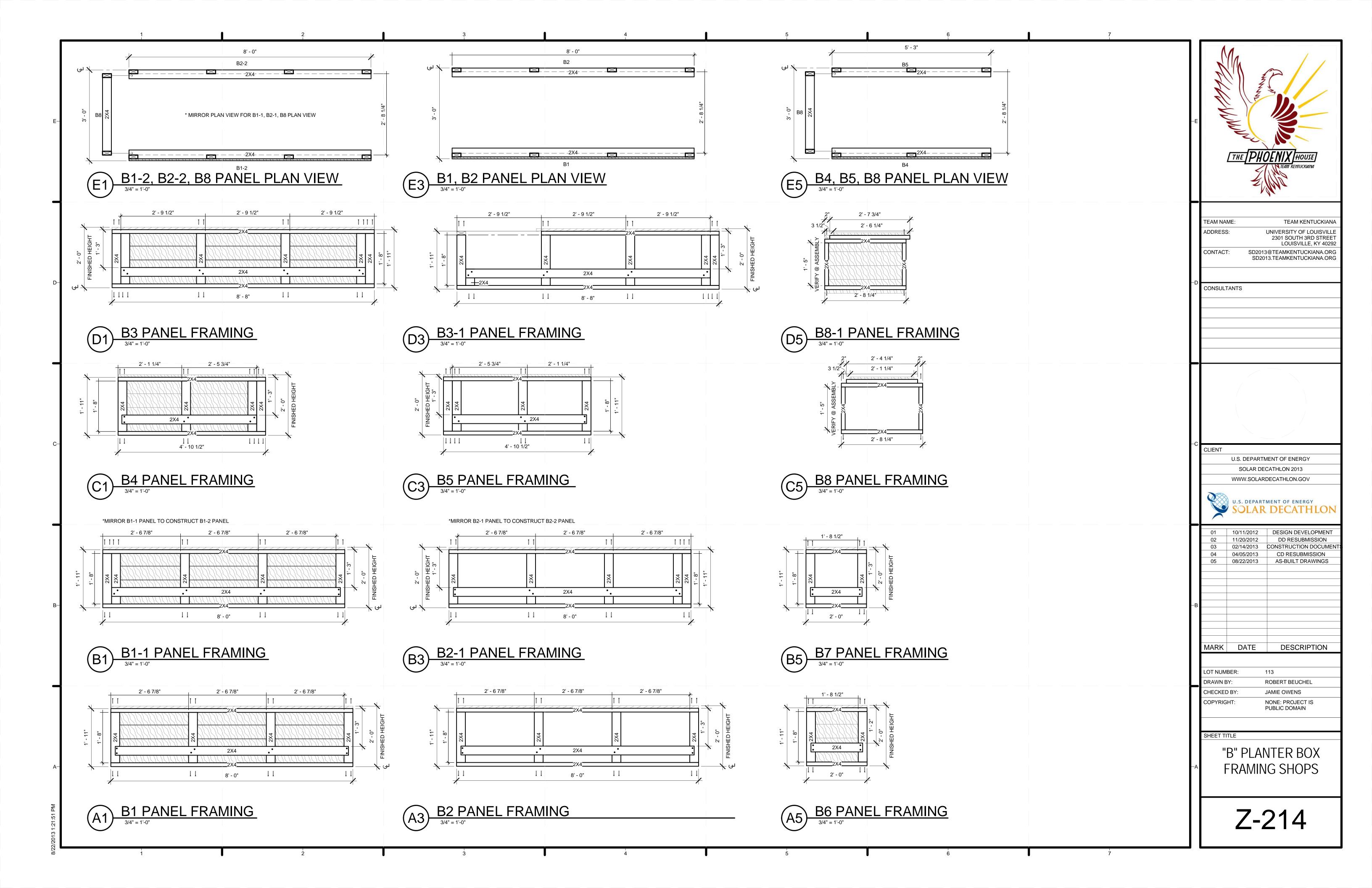


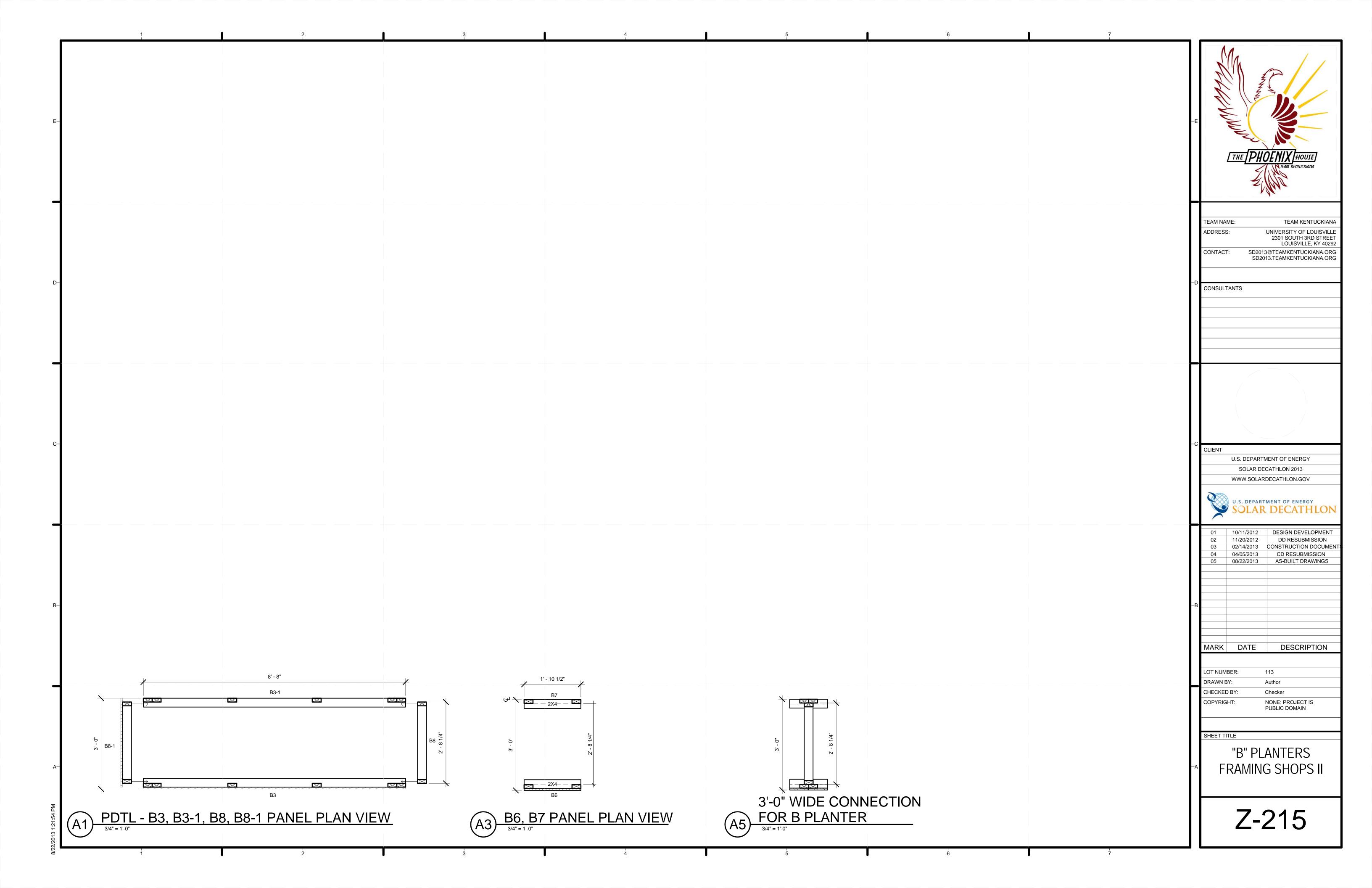


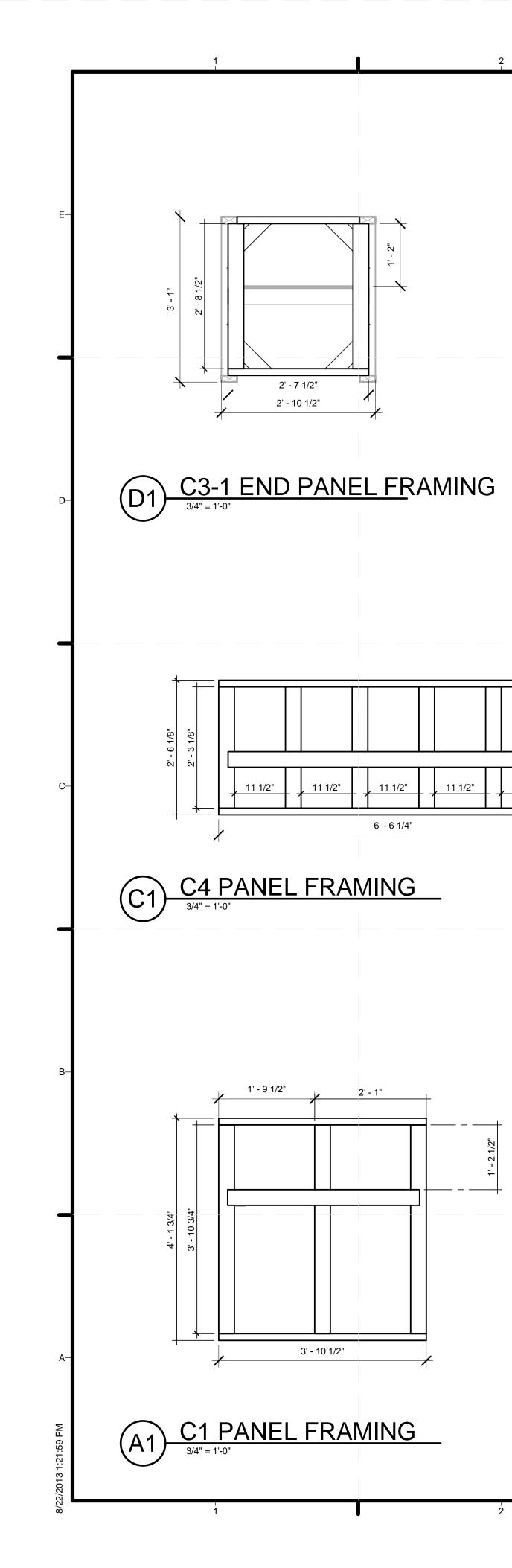












2' - 10 1/2"

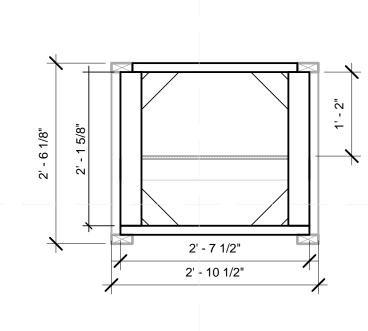
11 1/2"

6' - 6 1/4"

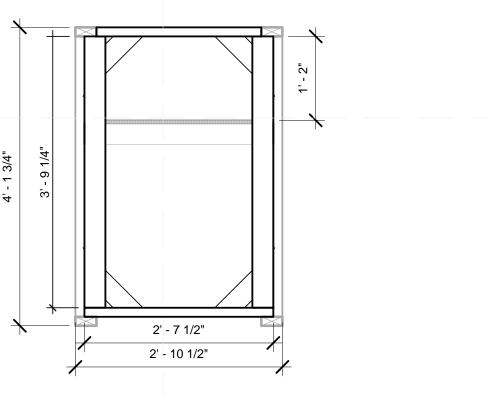
3' - 10 1/2"

, 11 1/2"

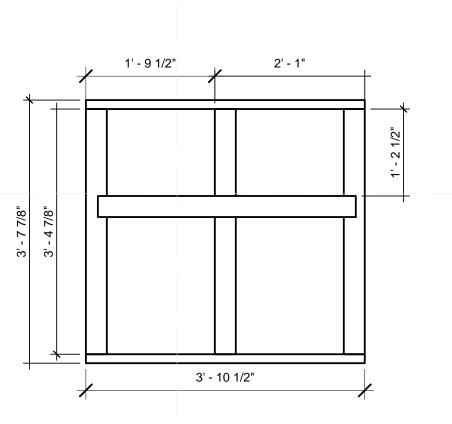
, 11 1/2"



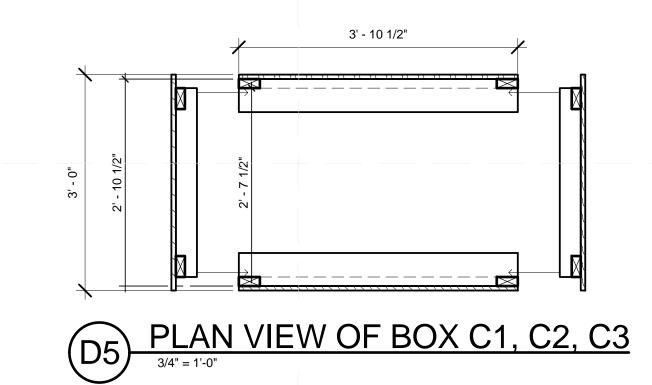
## D3 C4-1 END PANEL FRAMING

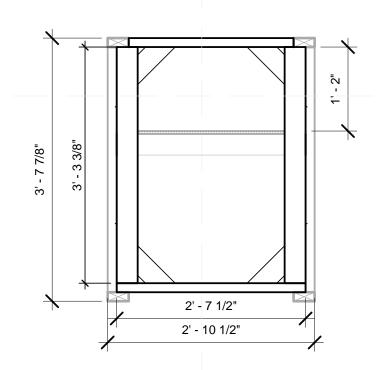


C3 C1-1 END PANEL FRAMING

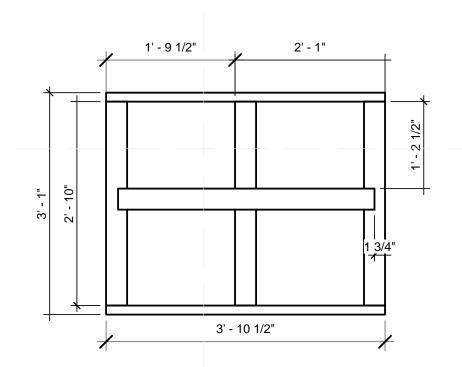








C5 C2-1 END PANEL FRAMING



A5 C3 PANEL FRAMING

THE PHOENIX HOUSE TEAM KENTUCKIANA

TEAM NAME:	TEAM KENTUCKIANA
ADDRESS:	UNIVERSITY OF LOUISVILLE 2301 SOUTH 3RD STREET LOUISVILLE, KY 40292
CONTACT:	SD2013@TEAMKENTUCKIANA.ORG SD2013.TEAMKENTUCKIANA.ORG
CONSULTANTS	

-		

 CLIENT		
	U.S. DEPARTMENT OF ENERGY	
	SOLAR DECATHLON 2013	_
	WWW.SOLARDECATHLON.GOV	_

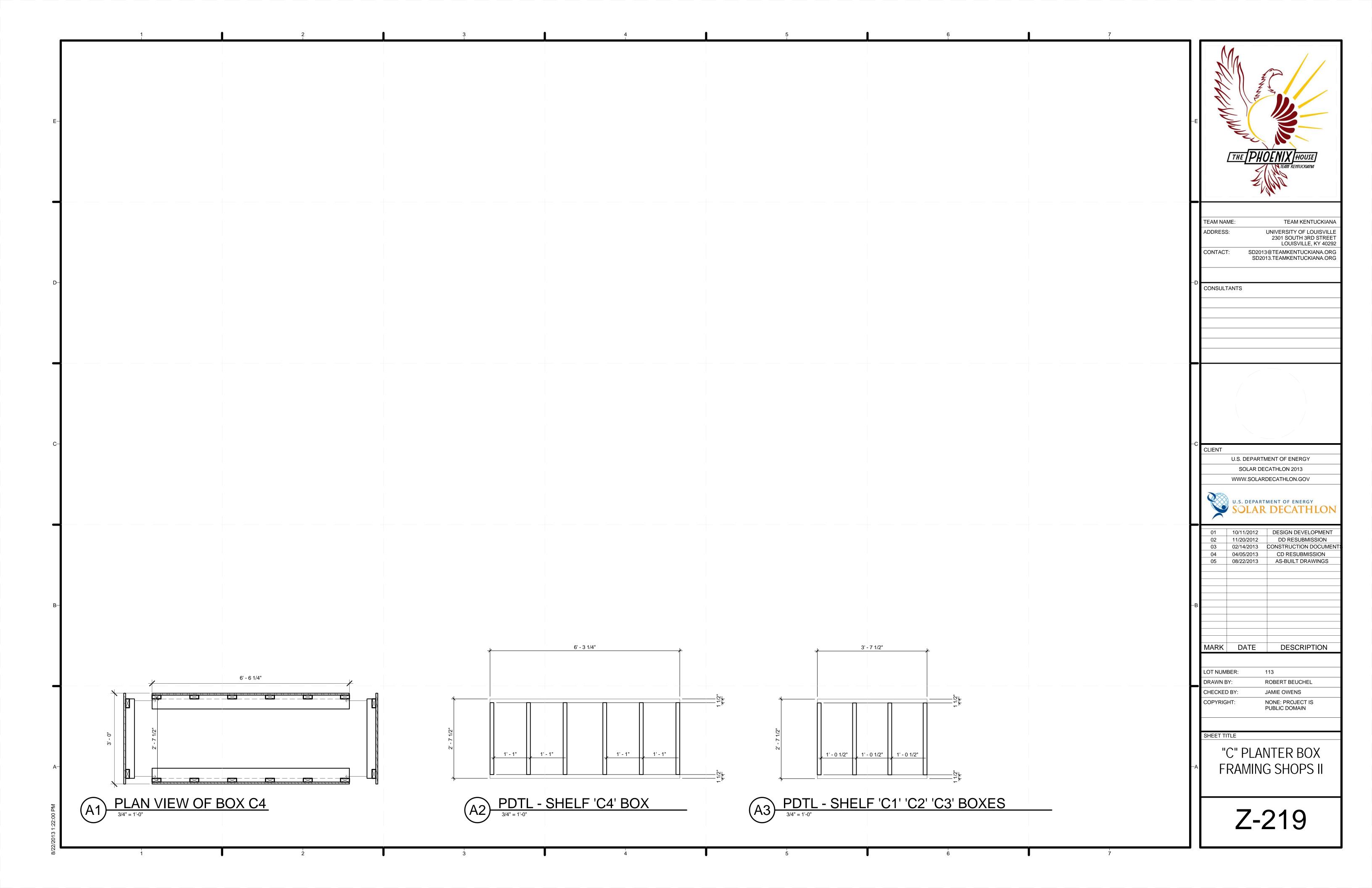


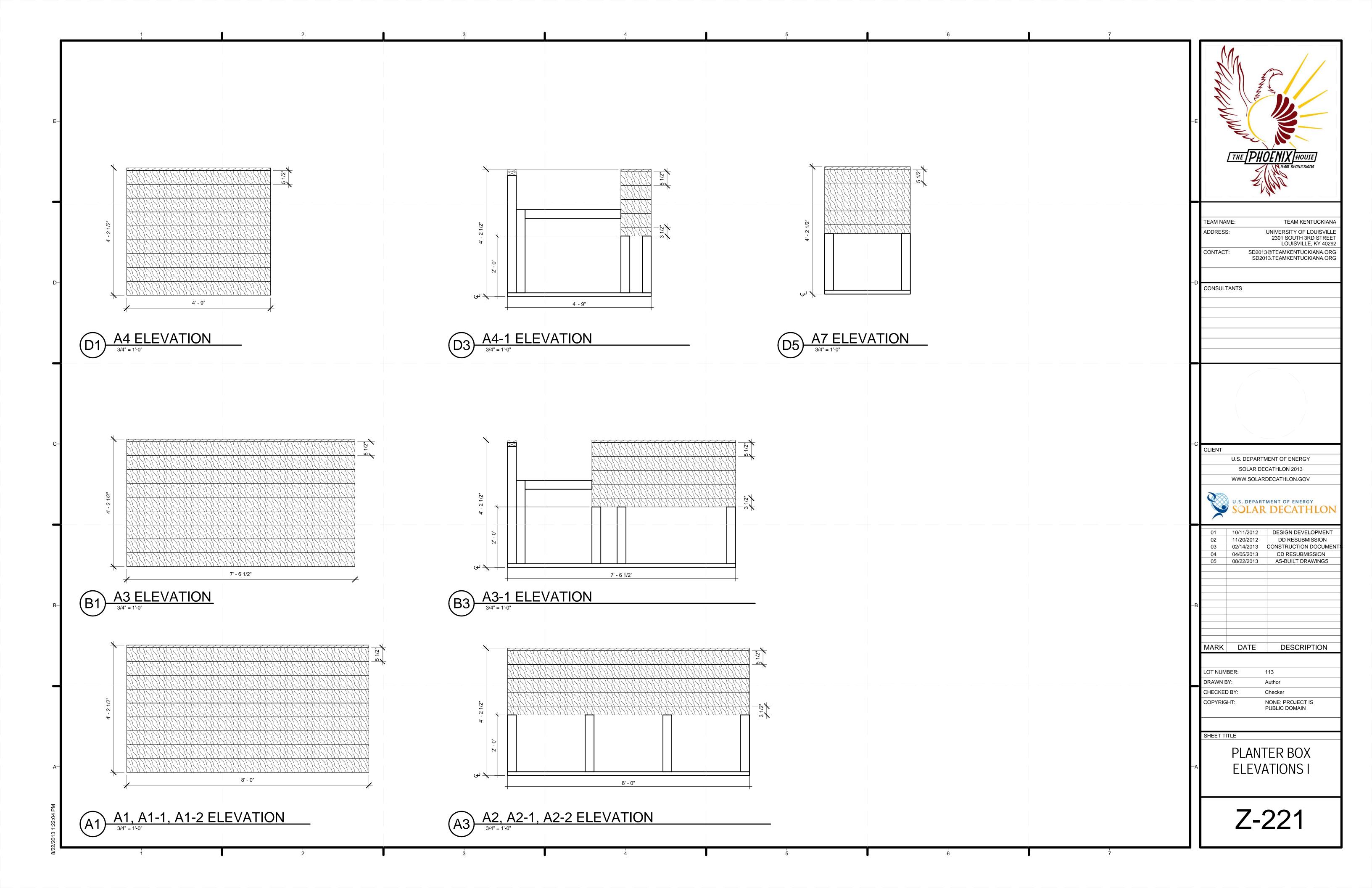
	01	10/11/2012	DESIGN DEVELOPMENT
	02	11/20/2012	DD RESUBMISSION
	03	02/14/2013	CONSTRUCTION DOCUMEN
	04	04/05/2013	CD RESUBMISSION
	05	08/22/2013	AS-BUILT DRAWINGS
-в			

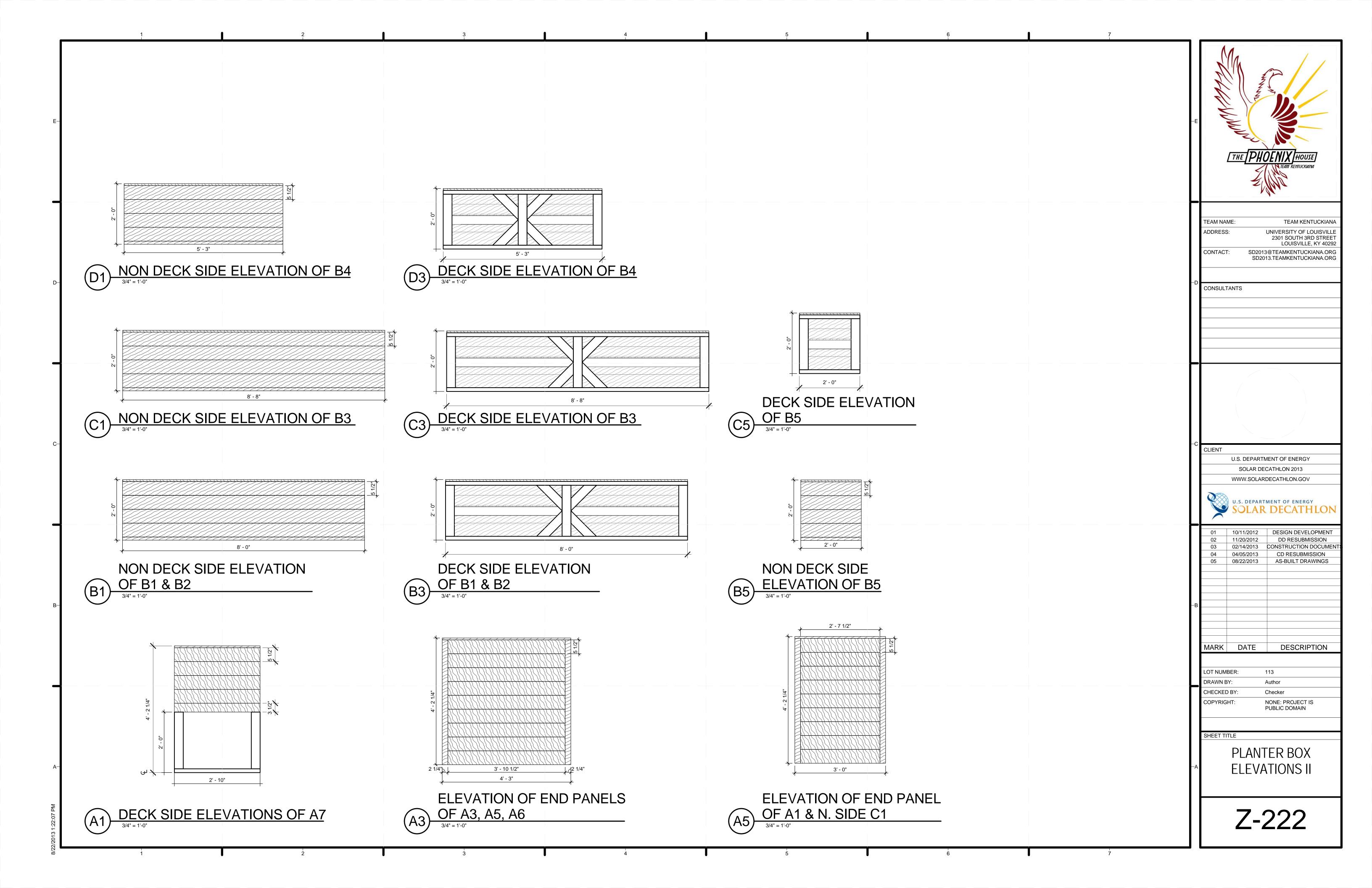
IVI/ XI XI X	DITTE		DECORN HON
LOT NUM	BER:	113	
DRAWN BY:		ROB	ERT BEUCHEL
CHECKED BY:		JAM	IE OWENS
COPYRIG	HT:	_	IE: PROJECT IS LIC DOMAIN

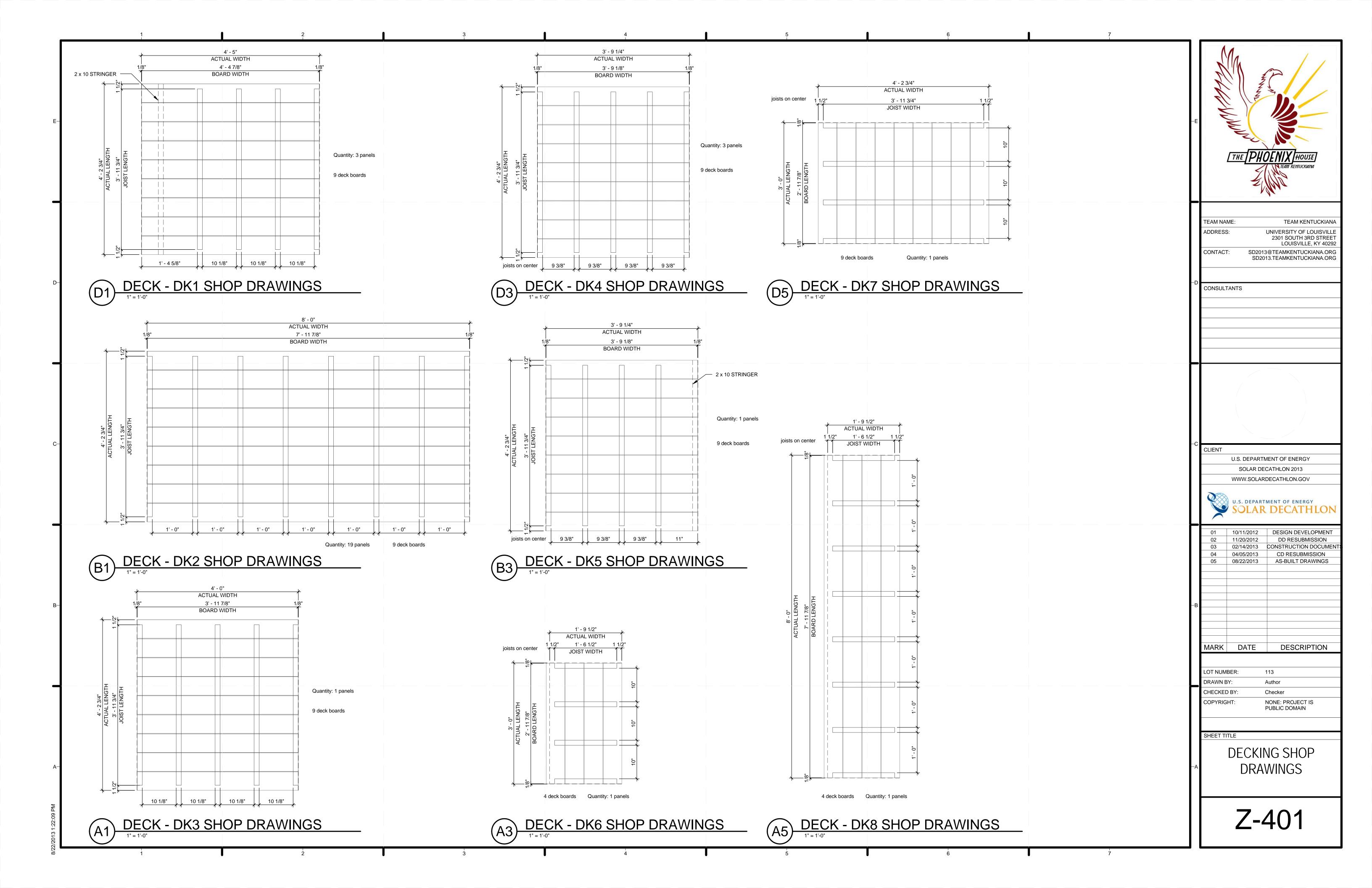
"C" PLANTER BOX FRAMING SHOPS I


**Z-218** 

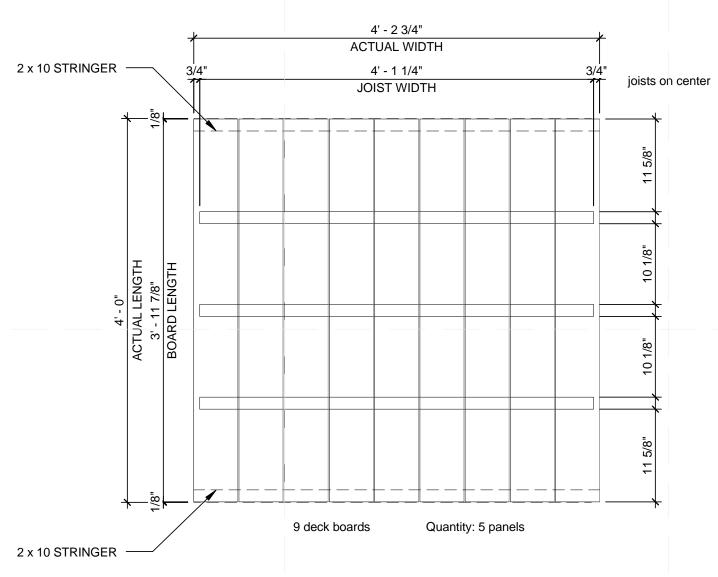




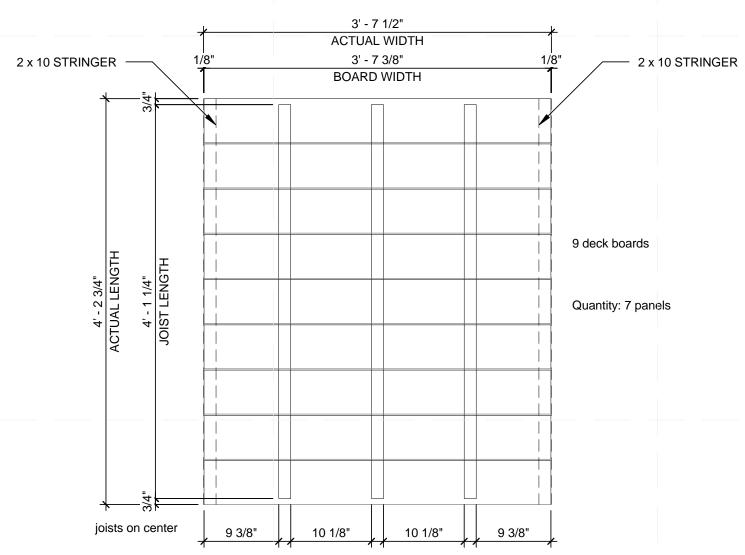




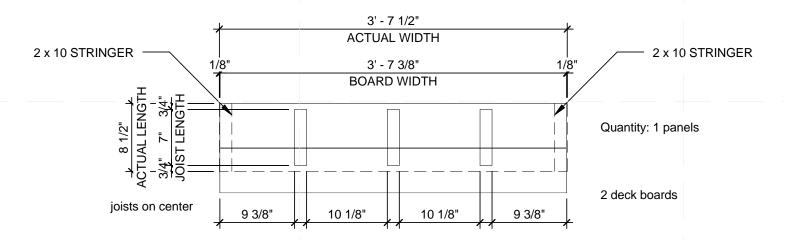




## DECK - RDK2 SHOP DRAWINGS



## B1 DECK - RDK3 SHOP DRAWINGS





ı	TEAM NAME:	TEAM KENTUCKIANA
	ADDRESS:	UNIVERSITY OF LOUISVILLE 2301 SOUTH 3RD STREET LOUISVILLE, KY 40292
	CONTACT:	SD2013@TEAMKENTUCKIANA.ORG SD2013.TEAMKENTUCKIANA.ORG

CONSULTANTS		

CLIENT		
	U.S. DEPARTMENT OF ENERGY	
	SOLAR DECATHLON 2013	

U.S. DEPARTMENT OF ENERGY
SOLAR DECATHLON
DEETH DECITIEDIN

10/11/2012 DESIGN DEVELOPMENT

WWW.SOLARDECATHLON.GOV

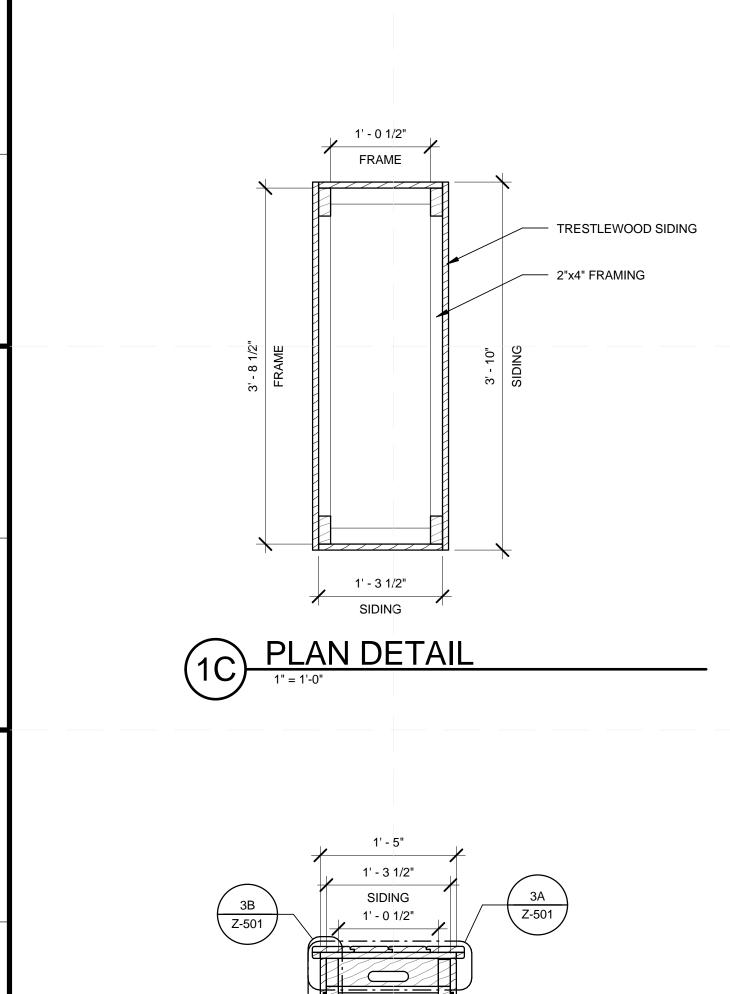
	04	04/05/2013	CD RESUBMISSION
	05	08/22/2013	AS-BUILT DRAWINGS
-в			
	MARK	DATE	DESCRIPTION

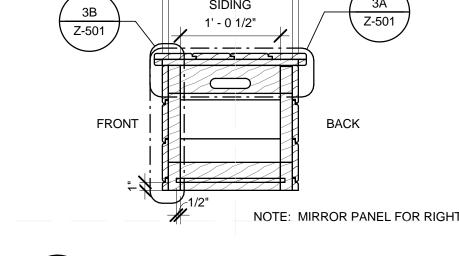
LOT NUMBER:	113
DRAWN BY:	Author
CHECKED BY:	Checker
COPYRIGHT:	NONE: PROJECT IS PUBLIC DOMAIN

SHEET TITLE

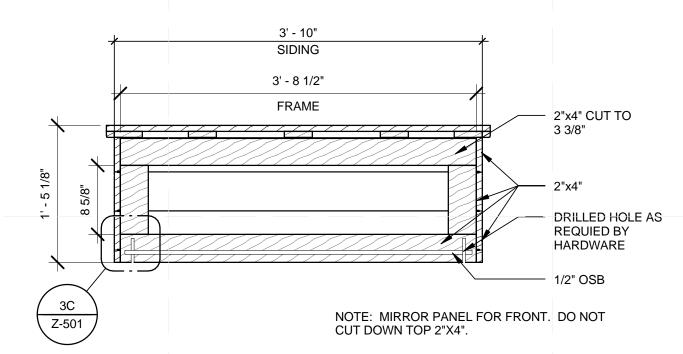
DECKING SHOP DRAWINGS

**Z-403** 



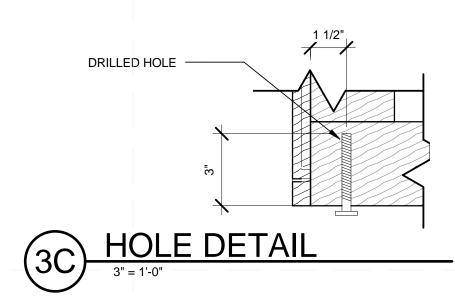


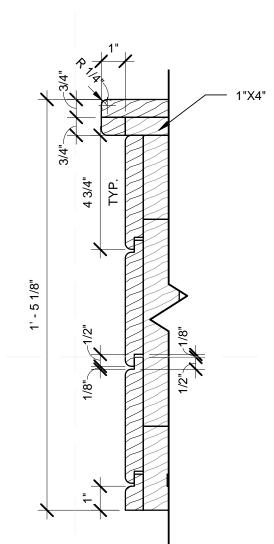




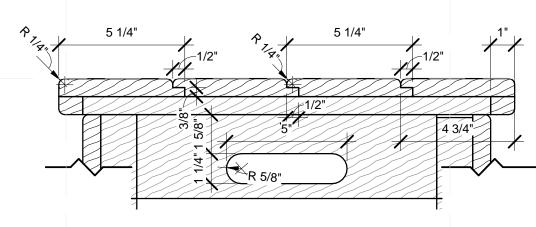
(1A) ELEVATION BACK

1" = 1'-0"

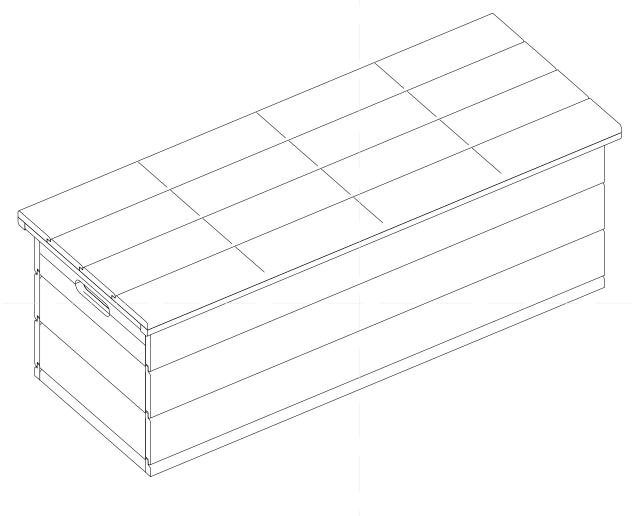




3B SIDING DETAIL 2

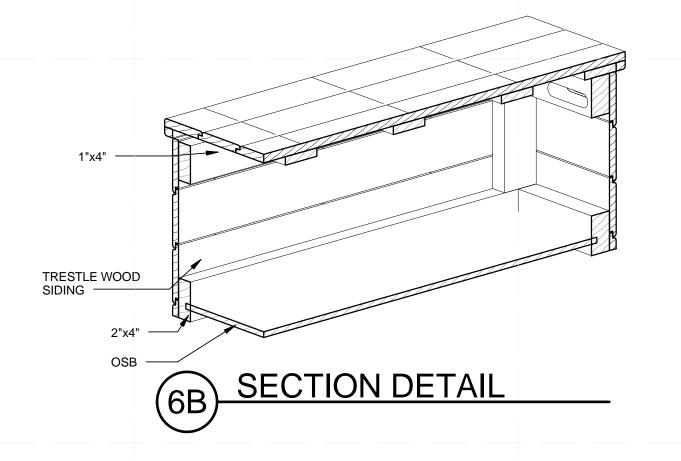


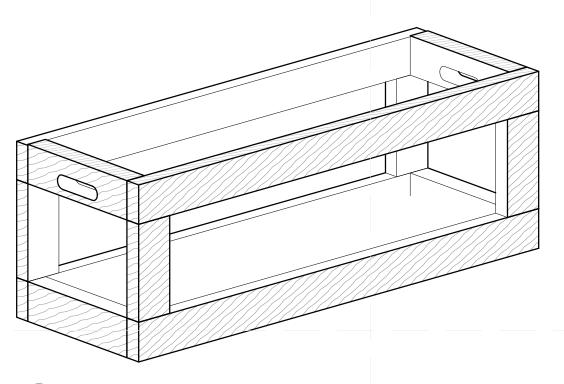
SIDING DETAIL 1



## GENERAL BENCH SHOP DRAWING NOTES

ALL TRESTLE WOOD SIDING SHALL BE 3/4" x 5 1/4" IN SIZE MIRROR LEFT AND BACK PANELS TO CONSTRUCT REMAINING SIDES CONSULT DESIGNER WITH FURTHER QUESTIONS





6A FRAME DETAIL



	TEAN (ENTIRE)
TEAM NAME:	TEAM KENTUCKIANA
ADDRESS:	UNIVERSITY OF LOUISVILLE 2301 SOUTH 3RD STREET LOUISVILLE, KY 40292
CONTACT:	SD2013@TEAMKENTUCKIANA.ORG SD2013.TEAMKENTUCKIANA.ORG

CONSULTANTS

<u> </u>				
	CLIENT			
		U.S. DEPARTMENT OF ENERGY		
		SOLAR DECATHLON 2013		
		WWW.SOLARDECATHLON.GOV		



10/11/2012 DESIGN DEVELOPMENT

ΟĪ	10/11/2012	DESIGN DEVELOPMENT		
02 11/20/2012		DD RESUBMISSION		
03	02/14/2013	CONSTRUCTION DOCUMENTS		
04	04/05/2013	CD RESUBMISSION		
05	08/22/2013	AS-BUILT DRAWINGS		
MARK	DATE	DESCRIPTION		
LOT NUMBER:		113		
DRAWN BY:		DANIEL POTASH		
CHECKED BY:		JAMIE OWENS		
		NONE: PROJECT IS PUBLIC DOMAIN		

BENCH SHOP DRAWINGS

SHEET TITLE

**Z-501** 

